

SCIENTIFIC OPINION

Scientific Opinion on the welfare risks related to the farming of sheep for wool, meat and milk production¹

EFSA Panel on EFSA Panel on Animal Health and Welfare^{2, 3}

European Food Safety Authority (EFSA), Parma, Italy

Rev 18 version 22-09-2014

ABSTRACT

This scientific opinion on sheep welfare is the result of a scoping exercise which included a systematic literature review, construction of a risk model (conceptual model) by the Working Group and ranking of welfare consequences through expert knowledge elicitation that involved an on-line survey and technical hearing. Sheep farmed for three different production purposes -wool, meat and milk - were identified as target population, focusing the attention on ewes and lambs as animal categories. Sheep management systems were characterised for the purpose of this opinion as shepherding, intensive, semi-intensive, semi-extensive, extensive, very extensive and mixed system. The conceptual model proposed 17 main animal welfare consequences and associated risk factors in farming of sheep under different management systems. These animal welfare consequences were based on four principles identified in the Welfare Quality project: good feeding, good housing and environment, good health and appropriate behaviour. The results of the on-line survey on the 17 main animal welfare consequences helped identification of the main welfare consequences for ewes and lambs kept under each management system. The technical hearing of experts facilitated consensus on the major risk factors associated with the most important welfare consequences of ewes and lambs under the studied management systems and production purposes. In addition, some of the measures used to assess animal welfare consequences for ewes and lambs were also elucidated. © European Food Safety Authority, 2014

KEY WORDS

(Max. seven key words)

Suggested citation: EFSA ACRONYM Panel (EFSA Panel Name) [or] Scientific Committee, 20YY. Scientific Opinion on title of the opinion. EFSA Journal 20YY;volume(issue):NNNN, 119 pp. doi:10.2903/j.efsa.20YY.NNNN

Available online: www.efsa.europa.eu/efsajournal

¹ On request from the European Commission, Question No EFSA-Q-2013-00580, adopted on DD Month YYYY.

² Panel members: Edith Authie, Charlotte Berg, Anette Bøtner, Howard Browman, Ilaria Capua, Aline De Koeijer, Klaus Depner, Mariano Domingo, Sandra Edwards, Christine Fourichon, Frank Koenen, Simon More, Mohan Raj, Liisa Sihvonen, Hans Spoolder, Jan Arend Stegeman, Hans-Hermann Thulke, Ivar Vågsholm, Antonio Velarde, Preben Willeberg and Stéphan Zientara. Correspondence: alpha@efsa.europa.eu

³ Acknowledgement: The Panel wishes to thank the members of the Working Group on sheep welfare: Cathy Dwyer, Sandra Edwards, Fabio Napolitano, Hans-Hermann Thulke, Mohan Raj, Antonio Velarde for the preparatory work on this scientific opinion and the hearing experts: Gustavo Levrino, Alison Small, Dino Gavojdian, George Fhtenakis, Lindsay Mathhews, David Henderson, Frank Langrish, Luc Mirabito, Antonello Cannas, and EFSA staff: Denise Candiani, Maria Ferrara, Matthew Watts for the support provided to this scientific opinion.



SUMMARY

Following a request from [the requesting party], the EFSA [Panel Name] (Acronym)/Scientific Committee was asked to deliver a scientific opinion on [subject].

Note: the summary should not include tables, footnotes, graphs or pictures.

Note: Following a decision from the management, the following elements should be included in the summary: the requestor, the request, the methods used or approach and the conclusions and/or recommendations.



1 TABLE OF CONTENTS

2	Abstract	1
3	Summary	2
4	Table of contents	3
5	Background as provided by the European Commission	4
6	Terms of reference as provided by the European Commission	4
7	Assessment	5
8	1. Introduction	5
9	1.1. Distribution of sheep population in the world	
10	1.2. Distribution of sheep population and holdings in the EU, Norway, Switzerland, Iceland, a	and
11	Montenegro	6
12	1.3. Purposes of Sheep production (for meat, milk and wool), breed typologies, and	
13	management systems	
14	1.4. Welfare consequences and risk factors	. 12
15	1.5. Animal-Based Measures (ABMs)	. 13
16	2. Materials and methods	
17	2.1. Addressing TOR 1 and 2: EFSA's methodology on risk assessment for animal welfare an	
18	the WG approach	. 14
19	2.1.1. Characterisation of the target population and management systems (definition of the	
20	scenarios)	
21	2.1.2. Construction of a risk model (conceptual model)	
22	2.1.3. Systematic literature review	
23	2.1.4. Experts' knowledge elicitation (online survey and technical meeting with experts)	. 15
24	2.2. Addressing ToR3: Identification of the animal based measures	
25	3. Results and discussion	
26	3.1. Addressing TOR 1 and TOR 2 of the mandate	
27	3.1.1. Characterization of the management systems (definition of the scenarios)	. 19
28	3.1.2. Conceptual model: identification of main welfare consequences by system and	
29	production type (problem definition and risk factor characterization)	
30	3.1.3. Literature review	
31	3.1.4. Expert's knowledge elicitation (online survey and technical meeting with experts): ma	
32	welfare consequences and risk factors for sheep welfare	
33	3.1.5. Expert discussion during technical meeting	
34	3.2. Addressing TOR 3 of the mandate	
35	Conclusions and recommendations	
36	Not applicable (this section is not under public consultation)	
37	References	. 65
38	Glossary	
39	Appendices	. 74
40	Appendix 1. Allocation of the primary production purpose and breed characteristics to the	
41	management systems	
42	Appendix 2. Main elements of a given management system	
43	Appendix 3. Conceptual model	
44	Appendix 4: Results from expert knowledge elicitation.	. 94
45	Glossary [and/or] abbreviations	119



47 BACKGROUND AS PROVIDED BY THE EUROPEAN COMMISSION

- 48 Sheep farming for milk, meat and wool production is of increasing importance worldwide, including 49 in the EU and particularly in Eastern European countries.
- 50 Council Directive 98/58/EC concerning the protection of animals kept for farming purposes lays down 51 minimum standards for the protection of animals kept for farming purposes, including sheep.
- Recommendations concerning sheep, under the European Convention on the protection of animals kept for farming purposes were adopted back in 1992.
- 54 While no specific EU rules on farming of sheep exist, the EU Strategy for the protection and welfare 55 of animals 2012-2015 foresees a revised animal welfare framework, introducing the use of animal-56 based welfare indicators to simplify the legal framework and to enhance the applicability of general 57 principles to all form animals
- 57 principles to all farm animals.
- 58 Meanwhile international organisations, global stakeholders and Third Countries Governments are 59 moving towards more sustainable livestock production policies and farming practices, developing 60 guidelines and codes of practices addressing the welfare of sheep. This includes the recent joint 61 initiative of the Commission (DG SANCO) and the International Wool and Textile Organisation 62 (IWTO) to support the elaboration of a guideline for best practices for welfare of wool producing 63 animals.
- 64
- 65 Production systems can be very different across regions, including within the EU. Sheep can be reared 66 in different conditions also within the same farm: from free range grazing exposed to natural hazards 67 and surveillance depending exclusively on the availability of pasture resources, to full time indoors 68 management and relatively high-tech facilities.
- 69

In the case of dairy sheep farming, systems can vary from very extensive (such as pastorals with practices such as manual milking, seasonal breeding and one lactation/year) to very intensive (with machine milking, concentrate supplementation, year around breeding with three lactations in two years, etc.). Breeds and related welfare problems can also vary in the different regions and in connection with factors such as nutrition and environment.

- 75
- 76 The IWTO is currently working on its Good Wool Sheep Welfare Guidelines which guide will aim to
- clearly define and widely promote good animal welfare practices in wool production, relevant to the wide diversity of production environments around the globe. While specifically relevant to the global
- while diversity of production environments around the globe. While specifically relevant to the global wool sheep production industry, these good welfare practices are closely aligned with the World
- 80 Animal Health Organisation (OIE) Terrestrial Animal Health Code.

81 TERMS OF REFERENCE AS PROVIDED BY THE EUROPEAN COMMISSION

- The Commission therefore considers it opportune to request the EFSA to give an independent view on
 the main welfare risks related to the farming of sheep for wool, meat and milk production.
- 84
- To identify the main factors and welfare consequences and perform the risk characterisation
 for the farming of sheep for wool, meat and milk production, taking into account differences
 in genetic lines, local production systems, environmental conditions and nutrition.
- 88
 2. Based on the risk assessment carried out following point 1 and on the analysis of breeds' distribution, to identify the main welfare risks common to the different production typologies and main breeds in order to develop a matrix linking breeds/common risks/welfare
 90
 91
 91
- Based on the outcome of the above terms of reference, to identify the animal-based measures
 that can be used to assess the welfare of sheep and the main welfare risks identified.
- 94



95 ASSESSMENT

96 1. Introduction

EFSA has been requested to provide a Scientific Opinion on the main welfare risks related to the farming of sheep for wool, meat and milk production. The request consisted of the identification of the main welfare consequences and risk factors for which a risk assessment should be performed, as well as on the identification of the animal-based measures to evaluate the main welfare consequences identified. Consequences and factors should be identified for sheep (ewes and lambs) farmed for the three production purposes (meat, wool and milk) and depending on the management systems used and the sheep breed typologies.

The risks for animal welfare in EFSA scientific opinions were considered since 2004, initially through literature reviews and afterwards trough risk assessment methodology; in particular, several risk assessment for welfare on the farm were carried out for a number of species including calves (EFSA, 2006), beef cattle (EFSA, 2012a), dairy cows (EFSA, 2009), pigs (EFSA, 2007 a, b and c) and broilers (EFSA, 2010). However, this is the first time that EFSA aims to assess the welfare of sheep on the farm.

110 A self-mandate was launched by EFSA in September 2007 (EFSA-Q-2007-168) to develop the Risk Assessment Guidelines for Animal Welfare, where three main animal welfare issues were 111 112 identified, namely: Stunning and Killing, Transport, Housing and Management. The technical report on "Animal welfare risk assessment guidelines on housing and management" (Wageningen 113 114 UR Livestock Research, 2010), presents the description of the main housing and management systems for cattle, pigs, sheep, goats, laving hens, broilers, broiler breeders, turkeys, ducks and 115 116 geese. The report included the hazard identification, hazard characterisation and exposure 117 assessment related to housing and management conditions of farm animals, as well as a risk 118 assessment methodology for evaluating the welfare.

119 In 2012, EFSA published guidance on Risk assessment for Animal Welfare (EFSA, 2012b). The 120 document provides a structured methodological framework for the assessment of risks for animal 121 welfare and it is intended to be applicable to all types of welfare consequences and factors that affect 122 welfare, all types of husbandry systems, management procedures, and all animal categories. The 123 problem formulation is the starting point and prerequisite for any risk assessment, which includes the 124 description of the exposure scenario, the target population and the conceptual model linking the relevant factors of animal welfare concern (Figure 1). The formal risk assessment consists of three 125 126 steps: exposure assessment, consequence characterisation, and risk characterisation. Exposure 127 assessment provides a qualitative or quantitative evaluation of the strength, duration, frequency and 128 patterns of exposure for the factors relevant to the exposure scenarios developed during the problem 129 formulation. Consequence characterisation involves assessing the magnitude (intensity and duration) 130 of the consequences for welfare and the probability of their occurrence at the individual level. Risk 131 characterisation is the final step of risk assessment and is the qualitative or quantitative estimation of 132 the probability of occurrence and magnitude of the welfare consequence (known or potential) in a 133 given population.

Uncertainty and variability in risk assessment, as well as all assumptions used in problem formulation and risk assessment, need to be clearly expressed. Quality of risk assessment includes the quality of the data input, the relevance of the assumptions and the quality of the final assessment in relation to uncertainty and variability. Quantitative data should be used whenever possible. However, when these data are not available in the scientific literature, qualitative information and expert knowledge might be used as an alternative.

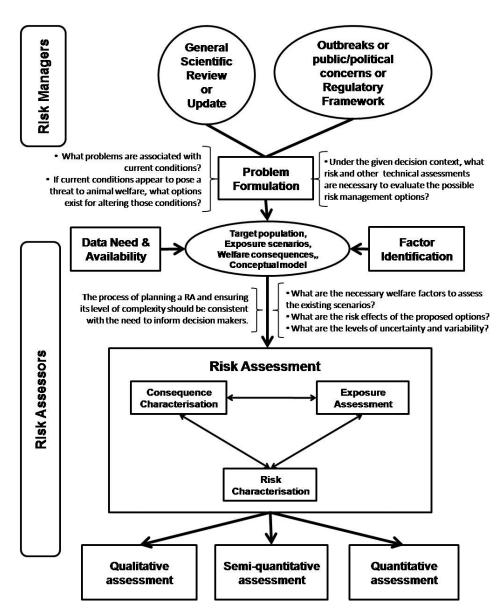
140

141 This is the first time for EFSA to address the welfare of sheep and, following the methodological

- frame of the EFSA Guidance on risk assessment for animal welfare, to identify, as requested by the mandate, the main welfare consequences for the different production and management systems as well
- 144 as the issues common to all productions and scenarios.



145



146

147

Figure 1. Workflow to conduct a risk assessment (EFSA, 2012)

148 **1.1. Distribution of sheep population in the world**

FAO data (FAOSTAT.fao.org) indicate that the overall world sheep population is 1,167 million in 149 2012 with a slight increase to 1,173 million in the preliminary 2013 data. The largest number of 150 sheep are found in Asia (524 million) followed by Africa (321 million), Europe (129 million), 151 152 Oceania (106 million) and the Americas (86 million). The largest sheep producing country in the world is mainland China with 183 million head of sheep. Other significant sheep producing 153 nations (more than 20 million head of sheep) are India (75 million), Australia (74.7 million), the 154 former Sudan (52.5 million), Iran (50 million), Nigeria (38 million), United Kingdom (32.2 155 million), New Zealand (31.3 million), Pakistan (28 million), Turkey (25 million), South Africa 156 157 (24 million), Ethiopia (25.5 million), Algeria (25 million) and Russia (20.7 million).

158 159 Distribution of sheep population and holdings in the EU, Norway, Switzerland, Iceland, and Montenegro

- 161 In 2010, a Farm Structure Survey (FSS)⁴ was carried out by the EU-27 Member States and Croatia, 162 Norway, Switzerland, Iceland, and Montenegro. According to the Survey, a total of 979,180
- agricultural holdings⁵ produced sheep within the surveyed countries (see Table 4 and Figure 2).

164 Romania had the most sheep producing agricultural holdings, followed by Greece, Bulgaria, United165 Kingdom, Spain, France and Portugal (Table 1).

166

Country	Number of holdings
Romania	272,280
Greece	91,930
Bulgaria	91,790
United Kingdom	70,120
Spain	68,980
France	56,480
Portugal	51,790

167 **Table 1:** FSS countries with the most sheep producing agricultural holdings. Source: Eurostat, 2010

168

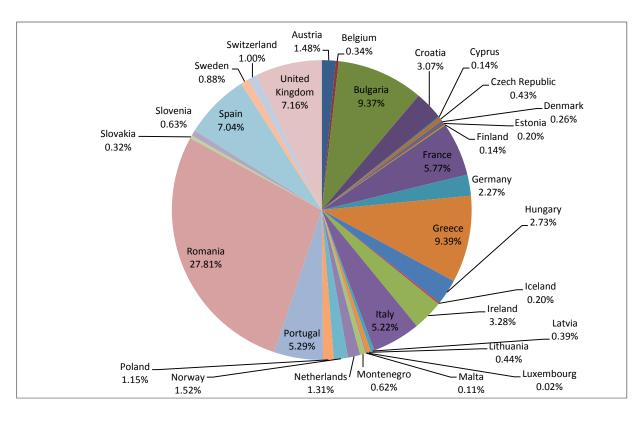


Figure 2: Proportion of sheep holdings by FSS country. Source: Eurostat, 2010

⁴ "The basic Farm structure survey, abbreviated as FSS and also known as Survey on the structure of agricultural holdings, is carried out by all European Union (EU) Member States. The FSS are conducted consistently throughout the EU with a common methodology at a regular base and provides therefore comparable and representative statistics across countries and time, at regional levels (down to NUTS 3 level). Every 3 or 4 years the FSS is carried out as a sample survey, and once in the ten years as a census. The 2000 census FSS covers only the EU-15 countries, while the 2010 census covers EU-27 Member States and Norway, Switzerland, Iceland, Croatia and Montenegro." <u>http://epp.eurostat.ec.europa.eu/statistics explained/index.php/Glossary:Farm structure survey (FSS)</u>

⁵ "Agricultural holding" or "holding" means a single unit, both technically and economically, which has a single management and which undertakes agricultural activities listed in Annex I to the European Parliament and Council Regulation (EC) No 1166/2008 within the economic territory of the European Union, either as its primary or secondary activity.

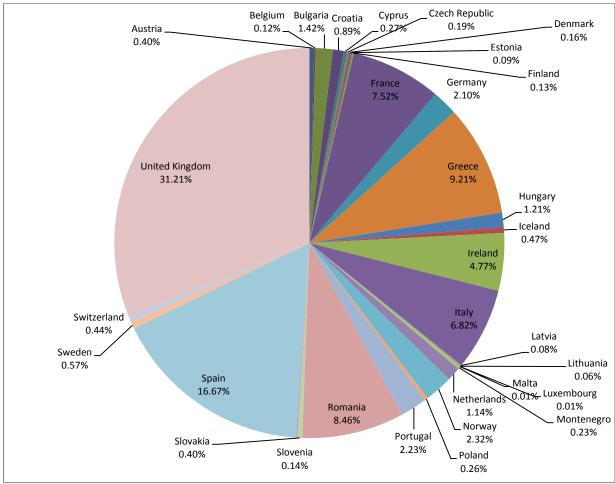


- 174 The total population of sheep in the 32 surveyed countries was 99,421,850 (Table 4 and Figure 3). The
- 175 United Kingdom had the largest population of sheep, followed by Spain, Greece, Romania, France,
- 176 Italy and Ireland (Table 2).
- 177

Country	Number of sheep
United Kingdom	31,027,810
Spain	16,574,220
Greece	9,156,820
Romania	8,412,170
France	7,475,000
Italy	6,782,180
Ireland	4,745,420

178

 Table 2: FSS countries with the largest sheep populations. Souce: Eurostat, 2010.



179 180

Figure 3: Proportion of sheep by FSS country. Source: Eurostat, 2010

181

The average number of sheep per agricultural holding in the surveyed countries was 99.94 (see Table
4 and Figure 4). The UK had the highest number of sheep per holding, followed by Spain, Iceland,
Cyprus, Norway, Ireland, Italy and France (Table 3).

Country	Average number of sheep per holding
United Kingdom	442.50
Spain	240.28
Iceland	232.85



Cyprus	192.44
Norway	154.92
Ireland	147.79
Italy	132.72
France	132.35

Table 3: FSS Countries with the highest average number of sheep per agricultural holding. Source: Eurostat
 2010

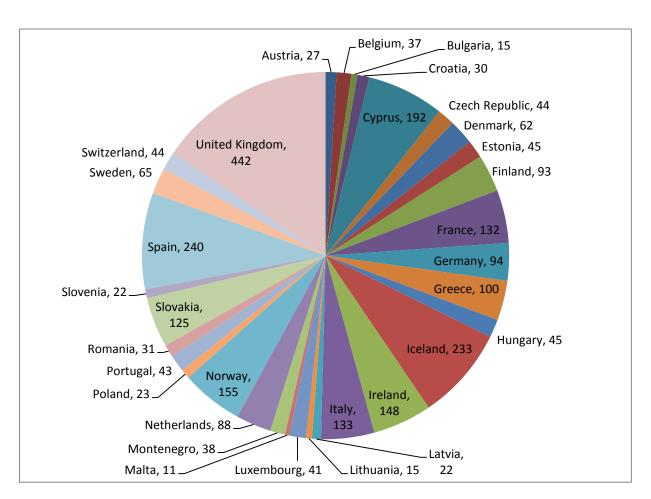


Figure 4: Average Sheep per holding for FSS countries: Source: Eurostat, 2010

A summary table showing Sheep population, number of sheep holdings & average sheep per holding
 in the EU Norway, Switzerland, Iceland and Montenegro is presented in Table 4.

Country	Number of sheep	Number of holding	Average holding	Sheep	per
Austria	397,620	14,500	27.42		
Belgium	120,460	3,300	36.50		
Bulgaria	1,415,180	91,790	15.42		
Croatia	886,200	30,030	29.51		
Cyprus	267,490	1,390	192.44		



Czech Republic	184,030	4,190	43.92
Denmark	159,630	2,570	62.11
Estonia	87,140	1,950	44.69
Finland	125,670	1,350	93.09
France	7,475,000	56,480	132.35
Germany	2,088,540	22,270	93.78
Greece	9,156,820	91,930	99.61
Hungary	1,204,350	26,780	44.97
Iceland	463,380	1,990	232.85
Ireland	4,745,420	32,110	147.79
Italy	6,782,180	51,100	132.72
Latvia	84,280	3,800	22.18
Lithuania	64,530	4,320	14.94
Luxembourg	9,080	220	41.27
Malta	11,870	1,080	10.99
Montenegro	229,040	6,090	37.61
Netherlands	1,129,500	12,870	87.76
Norway	2,308,290	14,900	154.92
Poland	261,080	11,230	23.25
Portugal	2,219,640	51,790	42.86
Romania	8,412,170	272,280	30.90
Slovakia	394,490	3,150	125.23
Slovenia	137,740	6,180	22.29
Spain	16,574,220	68,980	240.28
Sweden	564,920	8,660	65.23
Switzerland	434,080	9,780	44.38



United Kingdom	31,027,810	70,120	442.50	
Total	99,421,850	979,180	101.54	

Table 4: Sheep population, number of sheep holdings & average sheep per holding in the EU Norway,
 Switzerland, Iceland and Montenegro. Source: Eurostat, FSS 2010.

Regional distribution of sheep is provided in number of animals per EU-country. However, to our
 knowledge, data on geographical distribution by management system and production purpose are
 not available.

201

2021.3.Purposes of Sheep production (for meat, milk and wool), breed typologies, and
management systems

204

The first step of the risk assessment, the problem formulation, requires the identification of the target population and the exposure scenarios. The population is defined by a set of common characteristics in relation to the risk question. The current mandate proposes to define the target population by the production purpose (meat, milk or wool), geographical area and genetic line. In most cases sheep are raised for dual (e.g. meat and wool or milk and meat) or multiple purposes. Therefore, in the flock, two different target population might be defined, ewe for reproductive, milk and wool production purposes and lamb for meat.

212 Worldwide there are in excess of 850 breeds of sheep, with exact numbers varying with definition and 213 the development of new strains. Sheep breeds can be broadly classified by geographical/environmental 214 adaptations as: temperate (a broad classification including mountain, longwool, and downs sheep 215 found in Europe, the Americas, Australia and New Zealand), Northern desert sheep (found in the Mediterranean regions, North Africa, Iran, Syria and Afghanistan) and Southern desert sheep of sub-216 217 Saharan Africa and India. Sheep breeds can also be classified by morphology (essentially 'tail-type' 218 and fleece quality). Here breeds are divided into thin-tail (e.g. most European temperate breeds), fat-219 tail, fat-rump, short and long tail and by hair, coarse, medium and fine-wool types. Temperate, thin-220 tail sheep are the predominant type of sheep breeds in Europe. They are moderate in size, short limbed 221 and compact with thick coats. Northern desert sheep are less compact, with thinner necks, longer legs, 222 markedly longer ears and are often fat-tailed (e.g Awassi). They have woolly coats, which are coarser 223 and less dense than temperate breeds. Southern desert sheep have elongated extremities, long ears and 224 tails and are hair sheep (e.g. Djallonké), and are infrequent in Europe. At the European level, the main 225 purpose of sheep breeds varies greatly but keeps a certain relationship with the geographical area: in 226 northern regions temperate breeds of sheep are kept for meat and wool, in southern regions dairy 227 sheep, often of Northern desert sheep breeds, are more common. Although many sheep are kept for a 228 primary purpose, commonly other products will also be harvested, some of which may have near to 229 equal economic importance to the producer (e.g. most meat sheep also produce wool; milk sheep 230 produce lambs which are reared and sold for meat). Even within Europe numerous sheep breeds are 231 raised commercially (for example in the UK alone more than 80 breeds and cross-breeds are in 232 commercial production), and many sheep breeds may be locally adapted to geography and climate. 233 Thus defining the risk assessment within genetic line or breed is largely impossible. However, 234 European sheep can be broadly classified into a smaller number of main types:

Mountain, 'rustic' and primitive breeds (e.g. Herdwick, Scottish Blackface, Ripollesa):
 generally small, temperate, thin-tailed sheep breeds locally adapted to harsh conditions of low
 food availability and climatic extremes. Breeds are often horned in both sexes, show
 behavioural adaptations to the environment and are low producing (typically rearing single
 lambs). In addition to being kept for production purposes these breeds may be kept by
 hobbyists, used for vegetation and landscape management or farmed for their pelts.

241
 2) <u>Downs breeds (e.g. Texel, Suffolk, Merino)</u>: larger, temperate, thin-tailed sheep breeds generally subjected to more intensive selection pressure for production traits (meat or wool).



Animals may be more likely to be kept in flatter pastures with access to grazing of a better quality than mountain breeds. Ewes or both sexes are frequently polled and animals are more productive than mountain breeds (e.g. raising twin lambs, producing heavier, more muscular carcases or wool of a finer quality).

- 247 3) Longwool breeds (e.g. Bluefaced Leicester): somewhat intermediate between mountain and
 248 downs sheep, these are larger temperate sheep, which are locally adapted and often raised for
 249 their wool or used as crossing breeds to improve size and productivity whilst retaining hardy
 250 and adaptive traits.
- 4) <u>Northern desert sheep (e.g. Awassi, Karakul)</u>: locally adapted to hot, arid climates and harsh terrain, these breeds are kept for milk production, and for meat.

The exposure scenario can be classified by the different management systems that include information on housing, nutrition, breeds, and husbandry and management procedures. The management of sheep varies depending on the product to be harvested from the animals and the country in which they are raised. Examples of breeds used in different management systems and production purposes are presented in Appendix 1. Within different countries, financial, cultural and climatic differences affect such management factors as the numbers of animals supervised by one person and whether the sheep are kept outdoors all year round or spend some time indoors (Kilgour et al., 2008).

260

261 **1.4. Welfare consequences and risk factors**

262 The identification of the welfare consequences and risk factors is also a main element of the problem formulation. Welfare consequences are changes in any welfare aspect that result from the effect of a 263 264 factor or factors, defined as any aspect of the environment in relation to housing and management (EFSA, 2012). The multidimensional approach of the Welfare Quality project proposed to break down 265 266 the welfare into four principles according to how they are experienced by animals: good feeding, good housing, good health, and appropriate behaviour (Blokhuis, Keeling, Gavinelli, & Serratosa, 2008). 267 268 Within these principles, the project highlighted twelve distinct but complementary animal welfare criteria (Botreau et al., 2007). Each criterion represents a separate aspect of animal welfare. In detail 269 270 the 12 criteria are indicated in Table 5 as follows:

Principles	Criteria
Good feeding	1. Absence of prolonged hunger (animals should not suffer from prolonged hunger, i.e. they should have a suitable and appropriate diet)
Good recuing	2. Absence of prolonged thirst (animals should not suffer from prolonged thirst, i.e. they should have a sufficient and accessible water supply)
	3. Comfort around resting (animals should have comfort when they are resting)
Good housing	4. Thermal comfort (animals should have thermal comfort, i.e. they should neither be too hot nor too cold)
	5. Ease of movement (animals should have enough space to be able to move around freely)
	6. Absence of injuries (animals should be free of injuries, e.g. skin damage and locomotory disorders)
Good health	7. Absence of disease (animals should be free from disease, i.e. animal unit managers should maintain high standards of hygiene and care)
	8. Absence of pain induced by management procedures (animals should not suffer pain induced by inappropriate management, handling, slaughter, or surgical procedures, e.g. castration, dehorning)
Appropriate	9. Expression of social behaviours (animals should be able to express normal, non-harmful, social behaviours, e.g. grooming)
behaviour	10. Expression of other behaviours (animals should be able to express other normal behaviours, i.e. it should be possible to express species-specific natural

behaviours such as foraging)
11. Good human-animal relationship (animals should be handled well in all situations, i.e. handlers should promote good human-animal relationships)
12. Positive emotional state (negative emotions such as fear, distress, frustration or apathy should be avoided whereas positive emotions such as security or contentment should be promoted)

271

Table 5. The four principles and twelve criteria of animal welfare according to the Welfare Qualityproject.

- A hazard is a risk factor with the potential to impair one or more welfare consequences.
- 276

274

277 **1.5.** Animal-Based Measures (ABMs)

Animal-based measures (see glossary) are necessary to assess the welfare consequences. Potential 278 279 measures can be identified and evaluated based on their validity, reliability and feasibility. Validity is 280 the main criterion and is defined as the extent to which the measure is meaningful in terms of providing information on the welfare of an animal or a group of animals (Winckler, Capdeville, 281 282 Gebresenget, Hörning, & Roiha, 2003). Reliability assessment included: 1) inter-observer reliability, 283 which refers to agreement between two or more observers after they have received reasonable training 284 (Dalmau et al., 2010); 2) intra-observer reliability or repeatability which requires that results are largely the same when the same observer repeats assessments (e.g. using video-clips or pictures); 3) 285 286 test-retest reliability to assess the robustness of the measure to external factors, such as time of day or 287 weather conditions (i.e. repeated tests with the same subjects yield similar data). This means that 288 results must be representative of the longer-term farm situation and not too sensitive to changes in the farm conditions or the internal states of the animals as long as the situation has not changed 289 significantly. At the same time, a measure should be sensitive enough to detect variations in welfare 290 291 state between farms. Feasibility means the possibility to carry out the measure under practical 292 conditions.

293

294 The Animal Welfare Indicators Project (AWIN) includes sheep in its list of target species (with goats, 295 horses, donkeys and turkeys). The aim of this project is to produce a protocol for the on-farm 296 assessment of these species using animal-based measures, as was previous completed for pigs, poultry 297 and cattle in Welfare Quality[®]. The AWIN project uses similar methods to those developed by 298 Welfare Quality, and the 4 Principles and 12 Criteria developed in this project and shown above. The 299 work for sheep focuses on extensively managed adult ewes. A list of measures has been developed, 300 following literature review and expert panel assessment, representing at least one indicator for each criterion, for further research to investigate validity, reliability and feasibility. Although most 301 302 measures are animal-based, for some criteria resource-based measures are used (e.g. absence of 303 prolonged thirst was evaluated by the number and cleanliness of water sources) where there were no 304 acceptable animal-based measures. The measures selected are described further in section 3.2, along with the evidence in support of their validity, reliability and feasibility for on farm assessment. 305 306 Measures consist of those that can be collected in undisturbed sheep (largely behavioural and physical 307 measures such as coat condition that can be observed from a distance) and those that require sheep to 308 be gathered and handled for assessment. Most measures showed significant seasonal variation (Dwyer et al., 2014; Richmond et al., 2014) with an increase in health-related disorders (e.g. low body 309 310 condition score, breech soiling) in summer months when ewes were lactating.

311

312 **2. Materials and methods**

Against this background, the Opinion was developed using the EFSA risk assessment framework. The initial step of problem formulation, and definition of risk assessment scenarios, was followed by the development of a conceptual model. Initially this was based on generic sheep biology, using the 12



316 Welfare Quality criteria as a framework to identify welfare problems which might be experienced by 317 sheep in any system. A systematic literature review was then used to inform the further development 318 of this model by consideration of risk factors and exposure assessment for different management 319 systems and production purposes. Since this confirmed the paucity of relevant scientific information 320 which was available, a decision was taken to utilise expert opinion for this purpose. This took the form 321 of both a widely based survey and more focussed technical meeting, as detailed in the following 322 sections. Finally welfare measures were identified for the most important outcomes, using AWIN as 323 the basis from which to start.

As the first step, the EFSA Working Group (WG) clarified the scope of the risk question (problem formulation), which requested to identify the main factors and welfare consequences for sheep raised for the production purpose of wool, meat and milk. The mandate also requested to consider different scenarios taking into account different management systems, genetic characteristics, environmental conditions and nutrition.

The management systems were the main pillars on which to build the risk assessment. It should, however, be noted that, while the management systems constituting the risk assessment scenarios are broad categories aimed at characterising the main aspects of the most commonly applied systems, specific data corresponding to each system category were missing and evaluations were broadly based on the opinion of experts.

The outcome of the current opinion therefore has to be viewed as a scoping exercise which permits identification of the main welfare issues and risk factors across and within categories of management

systems and specific production types. This scoping therefore provides a first broad assessment which

could be followed-up by more specific and targeted risk assessments.

The first and second terms of reference (ToRs) were addressed in parallel and following the approach of the EFSA Guidance on Risk Assessment for Animal Welfare. ToR 3 was addressed separately after identification of the risk factors and welfare consequences.

3412.1.Addressing TOR 1 and 2: EFSA's methodology on risk assessment for animal welfare342and the WG approach

343 343 344 2.1.1. Characterisation of the target population and management systems (definition of the scenarios)

Sheep raised for wool, meat and milk production were identified as the target population, focusing attention in particular on ewes and lambs because of the higher number of animals exposed to given risk scenarios. Although in most cases sheep are currently raised for dual (e.g. meat and wool) or multiple purposes, the main welfare consequences for ewes were analysed for each production purpose within a given management system.

In terms of definition of the exposure scenarios, the WG initially considered it appropriate to identify the management systems and the genetic types as the main two elements defining the risk assessment scenarios. It was agreed to consider aspects such as environment and nutrition as risk factors within each scenario, as they are mainly associated with the management system and do not constitute a scenario per se. For each scenario factors related to production and management, housing, animal health, nutrition, geographical and environmental conditions were considered.

Following an assessment of the breed distribution, the extensive number of sheep breeds and crossbreeds for each country did not allow for consideration of breeds as a main element of the risk assessment scenarios. In addition, in expert consultation individual breeds were not considered to be main risk factors and therefore breed typologies for each production type were instead described as part of the scenarios. A separate consideration of the extent to which breed is a risk factor for different welfare consequences was included in addition to the analysis by scenarios.



The risk assessment scenarios were therefore built primarily around the management systems, which were classified in broad categories, aimed at characterising the main aspects of the most commonly applied systems for the different production purposes which impact on sheep welfare (Appendix 2).

365 **2.1.2.** Construction of a risk model (conceptual model)

A conceptual model was subsequently built to identify the main welfare consequences and related risk
 factors, as well as the links among them. A table summarising this conceptual model is given in
 Appendix 3.

369 The welfare consequences of the different factors are mainly related to sheep biology (therefore 370 common to the 3 production purposes). In contrast, the exposure to given factors (exposure assessment) and the intensity and duration of the welfare consequences may change according to the 371 372 different management systems and scenarios. The conceptual model was therefore built around the 373 sheep biology, rather than the production systems, and in particular around the 4 principles and 12 374 criteria developed by the Welfare Quality project. As sheep are also reared in extensive and very extensive conditions without any housing facilities, the term 'environment' was integrated with the 375 376 WQ principle of 'housing'.

- In the conceptual model, 12 welfare criteria as defined by the Welfare Quality Project were used as the starting point. In considering the appropriate welfare consequences for further analysis, it was felt necessary to sub-divide the criterion of good health into specific categories of disease because these would have different risk factors. Furthermore, the report will deal only with risk factors (negative risk factors) and not with factors that have positive effect on welfare (benefits), as these require further conceptual and methodological refinement (EFSA, 2012b).
- Therefore, finally 17 welfare consequences were retained in the conceptual model and considered for further assessment through an expert elicitation process (see paragraph 2.1.4). Each of these welfare consequences could be expressed with different degrees of severity which are included in the conceptual model.
- From the conceptual model, the working group prepared a list of the main factors related to each welfare consequences, as the starting point for a systematic literature review (see next paragraph).

389 **2.1.3.** Systematic literature review

390 A systematic review of the literature was first run. The methodology for the systematic literature 391 review is detailed in an external report from O'Connor et al (O'Connor et al, in press). A first part of 392 the project allowed a scoping of the existing scientific literature relating risk factors and welfare 393 consequences for sheep. The citations were mapped according to the study (observational or 394 experimental studies), 8 main welfare determinants adapted from the 12 Welfare Quality principles 395 (management, environment, genetics, nutrition/feeding/watering, behaviour, health, housing, handler 396 traits/human-animal bond) and outcomes, following the structure of the conceptual model developed 397 by the EFSA WG.

- Such mapping supported the WG in identifying gaps of knowledge and data that further led to seeking for experts' knowledge (see paragraph 2.1.4), as well as to identify areas where a systematic literature process could be performed.
- 401
- 402 As follow-up to the mapping, a systematic review was performed on "The effect of 403 extensive/outdoor/migratory management on lameness in intensive/indoor management systems on 404 lameness in sheep raised for the production of meat, milk or wool in Europe" (O'Connor et al, in 405 press).

406 **2.1.4.** Experts' knowledge elicitation (online survey and technical meeting with experts)

407 Given the lack of data in scientific literature for the assessment of factors exposure and 408 characterization of the consequences, data for the above mentioned steps of the risk assessment were 409 obtained by carrying out an online survey for elicitation of expert knowledge and a follow-up



technical meeting. As a first step, and following the same approach as the conceptual model, EFSA elicited experts' knowledge to score by importance the 17 welfare consequences identified by the WG, and thus select, the main ones for each management system. The WG considered it appropriate to evaluate first the importance of welfare consequences and consequently of risk factors, as usually risk factors are not thought on their own but always in association to a given welfare consequence. As second step, main risk factors were identified and characterized for the most important welfare 416 consequences that resulted from the first step.

417

422

425

426

428

440

441

445

446

418 The first phase of the expert elicitation was carried out through an electronic survey, in which experts 419 were provided with the 17 main welfare consequences and with their definition (see below) that was 420 considered by the EFSA Working Group as point at which the welfare problem becomes significant 421 from the animal point of view.

- 423 For the purpose of the questionnaire animal categories were defined as below:424
 - Ewe: adult sheep kept for breeding and/or milking and female lambs kept for breeding purposes
- Lamb: young sheep between birth and slaughter kept for meat
- 429 For the purpose of the questionnaire welfare consequences were defined as below:430
- Prolonged hunger: the animal has been unable to get enough food to meet its maintenance requirements for energy, proteins or specific nutrients. This has resulted in failure to grow, loss of body condition such that, palpating the lumbar spine, the bones are prominent and easy to feel (condition score 2 or below), or impaired bodily functions (micro-nutrient deficiency).
- Prolonged thirst: the animal has been unable to get enough water to satisfy its daily needs,
 resulting in dehydration.
- Resting problem: the animal is unable to lie comfortably because of insufficient amount of space or space of inadequate quality in terms of surface texture, dryness and hygiene. This has resulted in reduced lying time, callus or coat soiling.
 - Thermal stress: the animal is unable to maintain constant body temperature by behavioural adaptation alone. This has resulted in panting, bunching or shivering.
- Restriction of movement: the animal is unable to move freely due to physical restraint or lack of space resulting in impeded movements, or is unable to walk comfortably because of inappropriate flooring resulting in slipping and falling.
 - Lameness: the animal has impaired gait seen as uneven posture, reduced weight bearing on one or more limbs, visible nodding of the head when walking.
- Injuries: the animal has physical damage to the bones, muscles or organs, or open wounds of the skin.
- Skin disorders (including infections, allergens, ectoparasites): abnormal condition of the skin,
 fleece, or coat seen as excessive rubbing and scratching, fleece loss, inflammed scabs or
 exuding skin.
- Respiratory disorders: the animal has impaired function of the lungs or airways seen as laboured breathing, chronic coughing, sneezing or nasal discharge.
- Gastro-enteric disorders (including infections, endoparasites or toxins): the animal has impaired function of the gastro-intestinal tract resulting in inappetance, abnormal faeces consistency, tucked posture or bloated rumen, or rectal prolapse.
- Metabolic disorders (e.g. acidosis and ketosis): the animal has disturbed metabolism resulting
 in inappetence, weakness, recumbency or altered bodily functions.
- Reproductive disorders (including dystocia and metritis): the animal has a disorder of the reproductive tract resulting from physical injury or infection, seen as lambing difficulties, uterine discharge, prolapsed uterus.
- Mastitis: the animal has inflammation of the udder, indicated by altered colour, temperature and consistency, and reluctance to allow contact to the udder.



464 465 466	• Neonatal disorders (including starvation/mis-mothering/exposure complex): the newborn lamb shows compromised functions, seen as weakness, which results in death or would lead to death without intervention.
467 468 469	 Pain (including due to management procedures such as castration, tail docking and shearing): the animal shows altered posture, vocalization, or specific pain related behaviour such as teeth grinding, foot stamping, head shaking, restlessness or apathy.
470 471 472 473	 Occurrence of abnormal behaviours (e.g. inter-sucking, wool pulling, biting or chewing non-food items): the animal shows non functional behaviours not normally exhibited by healthy animals in unrestricted environment. These can include sucking, biting or chewing non-food items and stereotypic behaviours such as pacing.
474 475 476 477	• Chronic fear (fearfulness due to e.g. predation, poor handling, disturbed social behaviour): the animal shows exaggerated signs of anxiety such as escape attempts, increased vigilance, excitability, flightiness. This results in difficulties in handling and approaching sheep and easily stimulated panic.
478 479	A summary description of the management systems was also provided (see paragraph 3.1.1.).
480 481 482 483	With the overall aim of identifying the main welfare consequences for ewes and lambs for each management system, the specific objectives of the first step of the experts' knowledge elicitation (online survey) were:
484 485 486	 To identify for each management system that the respondents were experienced with, the percentage of sheep (ewes and lambs) in a typical flock that will experience the welfare consequence to the significant degree, as indicated in its definition, over a year period; To seem the importance of each of the nulfare consequences constrained in the formation of the second lambs.
487 488 489	2. To score the importance of each of the welfare consequences separately for ewes and lambs, according to the average amount of suffering an animal will experience in that system in its lifetime;
490 491	 To gather information on the typologies and components of mixed management systems mostly reported by respondents;
492 493 494	4. To gather information on the sheep breeds commonly seen in the mostly reported management systems.
495 496 497 498	In order to allow standardised estimates of prevalence of the welfare consequences, the WG set the above-mentioned threshold level which was deemed to represent significant suffering for sheep. In addition, respondents were also asked to rate their level of certainty about the prevalence value they gave.
499 500 501 502	Welfare consequences may have a different impact for the sheep concerned in a given system, causing different degrees of suffering depending on how frequently they happen during the lifetime of the animal, how long they last and how intense is the suffering that they cause while they last. Therefore
503 504 505 506	to score the importance of those consequences, experts were asked to give an integrated scoring for the overall amount of suffering, considered as a combination of the severity of the problem, its duration and how often it is repeated during the lifetime of the sheep. To this end, welfare consequences were presented as to avoid definitive end-points which would not allow experts to think of the suffering of
507 508 509	the animal over time and were defined in more specific way depending on the specific management system.
510 511 512 513 514	The on-line survey was launched on 7 May and was open till 27 June. In order to have a relevant number of replies covering all the management systems addressed by the opinion, the WG considered it appropriate to ensure a broad distribution of the survey, while defining the profiles of the expertise required for participation in the survey.
514	

515 The questionnaire was therefore distributed to 6 main categories of stakeholders with relevant 516 expertise:



2.

Welfare Network

517

518 519

520

010	v on are room on a
521	3. Farmers' organisation representatives and private sectors
522	4. Main EU and international veterinary practitioners
523	5. International organisations such the Food and Agriculture Organization of the United Nations
524	(FAO)
525	6. NGOs engaged in sheep welfare and in developing sheep standards
526	
527	The organisations and technical groups contacted were asked to identify and distribute the
528	questionnaire to their members and experts, recognised as having scientific and/or technical field
529	expertise on sheep welfare and sheep production.
530	In order to analyse the questionnaire replies, the WG established a data validation procedure and
531	criteria for exclusion of replies/respondents from the analysis. In particular, if the respondent was
532	identified as a significant outlier in that particular management system, which on further investigation
533	was explained by geographically based factors making that system atypical of other reported elements.
534	In addition, the WG checked how influential certain replies were, by reassessment when outliers were
535	excluded. Finally, for respondents who did not disclosed their identity, the WG checked if their replies
536	were different from those who disclosed their identity.
537	Methodology and general criteria were also defined to select the main welfare consequences from the
538	overall survey replies. For each management system and for ewes and lambs, the prevalence value of
539	each consequence was multiplied by its score of severity so as to result in an overall value of
540	importance that allowed ranking of all the consequences. The same exercise was repeated for all
541	responses for ewes and lambs, each grouped together depending on their production purpose. As the
542	aim of the on-line survey was to identify the main welfare consequences for ewes and lambs
543	depending on the management system, from the above-mentioned lists the WG decided to include at
544	least 3 consequences, and always selected the top 3 ranked consequences for both ewes and lambs.
545	Furthermore, additional consequences were included following the specific criteria for lambs and
546	ewes. For lambs, when there was a clear separation of scores for welfare consequences, the 3 highest
547	scored ones were chosen plus the ones that could not be excluded as being clearly different from the
548	top 3 (1 score difference). In addition, any of the 4 highest scoring overall consequences for lambs
549	were also included if they were next highest ranking for that category.
550	For ewes, the 3 highest scored consequences were chosen plus the ones that could not be excluded as
551	being clearly different from the top 3 (1 score difference). In addition the top ranking consequence for
552	each purpose within the system was added if not yet present.
553	The questionnaire analysis allowed identification of the main welfare consequences for the different
554	management systems for ewes and lambs in the experience of the experts involved.
555	
556	On the basis of these results and in order to identify the main risk factors associate with the main
557	welfare consequences, the WG carried out a second step of the expert knowledge elicitation through a
558	technical meeting with hearing experts organised on 26 June 2014.
559	The chieve of this second star many
560	The objectives of this second step were:
561 562	1. To discuss the questionnoire englysis results and reach conserves on main welfers
562	1. To discuss the questionnaire analysis results and reach consensus on main welfare
563 564	consequences for ewes and lambs, depending on the management system and production
564 565	purpose
565 566	2 To discuss and reach consensus on the main risk factors causing the main welfare

1. Academics and field researchers on sheep welfare and sheep production researchers

Food Safety Agencies of Member States, which are members of the EFSA Animal Health and

- To discuss and reach consensus on the main risk factors causing the main welfare 2. 566 consequences per management system and production purpose. For the identified main 567 systems, discussion focused on how strong is the relation between the risk factor and the 568 consequence, how many animals are exposed to this factor and for how much of their life. 569 570
 - 3. To discuss mixed system possibilities/components mostly reported in the questionnaire

571



- 572 573 4. To discuss whether and to what extent breed is a risk factor for sheep welfare
- 5. To discuss if within a system, flock size has an impact on welfare consequences of sheep and 575 if risk factors are different for different flock sizes. 576
- 578 6. To collect information on measures used to assess the welfare consequences for ewes and 579 lambs (as part of ToR 3, see chapter 2.2).

580 10 hearing experts were invited to participate at this meeting and they were selected on the basis of the following criteria set by the WG and to cover practical experience for the management systems being 581 582 considered by the opinion. Experts were also selected to cover experience of the EU countries with 583 highest sheep production, and experience from other international sheep producing countries:

584

574

577

- 585 1) 4 scientists with field /farm experience on sheep welfare and production
- 586 2) 2 veterinary practitioners with commercial field experience on sheep production, sheep health 587 and sheep welfare
- 3) 4 researchers representing farmers' organisations, with practical sheep production experience 588 589 across a range of systems.

590 The results of such activities are reported in chapter 3.1.4 and a summary table is presented in 591 Appendix 4. 592

- 593 2.2. Addressing ToR3: Identification of the animal based measures
- 594

595 In the conceptual model, the WG prepared a list of ABMs related to each welfare consequence. The 596 ABMs were classified as primary if they measure the outcome of the welfare consequences or as 597 secondary if they measure the outcome of a different welfare consequence affecting (as a factor) the 598 studied welfare consequence. The WG decided to further discuss and recommend only the primary 599 ABMs.

- 600 The main source for the identification of the ABMs was the AWIN project and the paper "Validating 601 indicators of sheep welfare through a consensus of expert opinion" (Phythian, 2011).
- 602 Furthermore, during the technical meeting organised on 26 June 2014, the hearing experts were asked 603 for information on measures used to assess the welfare consequences for ewes and lambs.
- 604 **Results and discussion** 3.

605 3.1. Addressing TOR 1 and TOR 2 of the mandate

Characterization of the management systems (definition of the scenarios) 606 3.1.1.

607 The following description of the management systems for sheep was developed with the main purpose of defining the scenarios for a risk assessment exercise. It therefore does not aim at fully covering all 608 609 the existing and varied farming systems and their comprehensive elements, but it aims instead at 610 characterizing, in broad categories, the main aspects and the most commonly applied management 611 systems that impact on sheep welfare in the EU and in other sheep production areas and regions. As the management systems may vary greatly according to geographical areas, production typology and 612 breeds, the current classification is not intended to be comprehensive of all the possible sub-systems 613 614 and sub-typologies.

615 Three major management systems are used for sheep production: extensive systems for wool and meat production, intensive for dairy production, and traditional pastoralism or shepherding (Kilgour et al., 616 617 2008) for meat and milk production (dual purpose). Among these farming systems, there is a wide 618 range of mixed systems such as summer pasture/winter indoors or alternatively indoors/outdoors



- 619 subject to climatic circumstances. For each of these systems, the level of intensification is very 620 variable; for example, in pasture systems based on cultivated/improved pasture versus poor 621 rangelands. In regards to indoor systems, the level of intensification is tightly linked with the nutritive 622 value of fodders as well as the quantity of distributed concentrates.
- The following Table 6 was developed by the EFSA WG as model to identify the elements and factors characterizing the main system typologies and to outline definitions suitable for the risk assessment process. In particular, the elements considered for the definition of the different scenarios are: shepherding, no outdoor access, housing, keeping of sheep in fenced pastures and supplementation.
- 627 While the continuous presence of the stockperson (shepherding) with the sheep is the main element 628 characterizing shepherding/pastoralism systems, this constant factor is absent in all the other systems. 629 The main element characterizing an intensive system is that sheep have no outdoor access and are 630 always kept inside. Housing during night and part of the day is the main distinguishing element of semi-intensive systems; when the flock is outdoor, the stockperson is not constantly with the sheep. 631 632 Where there is no shepherding and sheep have continuous outdoor access (seasonal housing may occur), the keeping of sheep in fenced pastures characterizes semi-extensive systems. Supplementation 633 is instead the main differentiating element in extensive systems, where there is no shepherding and 634 sheep are kept outside in unfenced pastures. No supplementation differentiates very-extensive from 635 636 extensive systems.

Table 6: Model to define the main elements and factors characterizing the most commonly applied management systems

	Shepherding (continuous presence of the stockperson with the sheep)	No outdoor access	Housing	Kept in fenced pastures (including rotational grazing)	Supplementat ion
1.Shepherding	YES				
2.Intensive system	NO	YES			
3. Semi-intensive	NO	NO	YES		
4. Semi-extensive	NO	NO	NO	YES	
5. Extensive system	NO	NO	NO	NO	YES
6. Very extensive system	NO	NO	NO	NO	NO
7. Mixed system					
(combination of 1 to 6 in periods)					

639 Empty boxes indicate "not relevant to system characterisation"

640

641 The following sections describe each management systems in more detail (see also Appendix642 2)

643

3.1.1.1. Shepherding

644 **Shepherding** or pastoralism is a management system of marginal areas such as mountains or semi-645 arid open rangelands where pastures are of low quality or not sufficient, and require movements of the 646 management groups, during the day or for a period of time. These pastures are away from the farm 647 where animals sometimes may return at night for shelter. These marginal areas have unpredictable 648 climates, determined either by rainfall or elevation, and are unfavourable for agricultural cropping, so 649 allowing pastoralism to compete. Nomadic or migrant forms of pastoralism, by exploiting the inherent



- variability in these areas, allow sustainable livestock production and support more people than wouldbe possible by other strategies.
- 652

The movements depend on the environmental resources available, with possibility for supplementation. The main characteristic of this management system is that the stockperson (and dogs if used) is constantly with the sheep while they are grazing and the human-animal relationship is at individual sheep level. The role of the stockperson is to guide the animals to pastures, provide protection and perform necessary husbandry tasks.

Shepherding can be practiced for sheep reared for milk or meat production as primary purposes, but it 658 659 is not normally practiced for sheep kept primarily for wool production. For both production systems 660 (milk and meat), ewes are always kept in management groups constituted by a number of animals as low as can be managed by one or more stockpersons and with low replacement rate; in case of milk 661 production, ewes are milked manually or by machine once or twice a day. The genetic lines are 662 663 diverse, variable and with different degrees of adaptation to the environment. Lambs may be 664 temporarily separated from their mothers on daily basis and adult males remain in the management 665 group.

666

667 Shepherding or pastoralism can be categorised by the degree of movement into three main classes, 668 which are the most traditional typologies (Kilgour et al., 2008):

669

- Nomadic: is a highly mobile and flexible system of seasonal migration with no established home
base. Movements are opportunistic, following pasture and water availability, so are highly dependent
on the growth cycles of different plant species.

- Transhumance: this form of migration involves regular movement about fixed points. Transhumance
 can consist of vertical migrations in mountain areas, which tend to be ancient routes associated with
 high rainfall regions. Horizontal transhumance tends to be more opportunistic, and can be altered by
 climate as well as economic or political change along the migration routes.

- Agropastoralism: this differs from the other two not only by the degree of movement, but also
because other forms of pastoralism occur at the subsistence level, where the animal products maintain
the family group and are not kept for commercial profit, although some trade may occur. The other
main differences are a greater provision of supplementary feeding, fenced ranges and land tenure.

681

682 Only the general "shepherding system" will be considered by EFSA in its scenarios to assess the 683 related welfare risks and consequences.

684

685

3.1.1.2. Intensive systems

686 Intensive systems are management systems where the stockperson is not constantly with the sheep, 687 which are kept in permanent housing with no access to pasture, and are fed with roughage, silage and 688 concentrate. The role of the stockperson is to provide food and carry out husbandry tasks.

The most common intensive system that sheep may be managed under occurs in dairy sheep and it is practiced primarily in South-Eastern Europe and Mediterranean regions; its intensiveness can vary greatly in different regions. The intensive management system can also be carried out for meat production, as the main purpose, in West and Northern European regions. This system is not usually practiced for wool production.

694

In **intensive systems for milk production**, ewes usually enter into breeding at one year of age and are kept in separate management groups for different stages of the production cycle, with a high rate of replacement. Ewes are highly selected for milk yield, they may be artificially inseminated and are usually machine-milked twice a day. Lambs are usually separated from the ewes within their first days of life and are artificially reared prior to fattening, while adult males are kept in low numbers in separate groups. During the time that the stockperson is on the farm, the human-animal relationship is



daily at animal level, allowing for daily inspection and easy intervention, and physical contact cannotbe avoided by the sheep during milking.

703

704 In intensive systems for meat production, as for dairy production, ewes usually enter into breeding 705 at one year of age and are kept in mixed management groups of around hundred animals of different 706 ages, with a high rate of replacement. Ewes are highly selected for meat traits, including growth rate, 707 and may be subjected to advanced reproductive technologies (artificial insemination, embryo transfer). Lambs are reared by their mothers and are weaned at 8 to 12 weeks prior to slaughter or fattening. 708 709 Fattening can be carried out in housed systems or feed lots. Lambs may be reared intensively while 710 ewes and rams may be managed under different systems. In intensive meat production, daily 711 supervision usually takes place at group level with good access to all animals, although no physical 712 contact and no involvement of dogs are normally necessary.

713

714

3.1.1.3. Semi- intensive system

Semi-intensive systems are management systems where animals are kept intensively during night and some part of the day and are moved to fenced or unfenced owned or rented pastures during some period of the day. Sheep are fed with roughage, silage and concentrate, in combination with improved or unimproved grazing. The role of stockperson is to provide food and carry out husbandry tasks, and to move the animals daily to the pasture. The stockperson and the dog (if used) may stay with the sheep at pasture.

721

722 Semi-intensive management systems occur in dairy and meat sheep and are practiced primarily in 723 Mediterranean regions and France. This system is not usually practiced for wool production. In semiintensive systems for milk production, ewes usually enter into breeding at one year of age and are 724 725 kept in mixed management groups of around hundred animals of different ages, with a high rate of 726 replacement. Ewes are highly selected for production traits and for local adaptation to the 727 environment, and they can be either naturally or artificially inseminated. Ewes spend part of the day on fenced pastures and are housed over night and for milking, which is carried out by machine twice a 728 729 day. Lambs stay for few weeks with the ewes until weaning for replacement and heavy lambs, or until 730 slaughter (for light lambs), during which time ewes are not milked. During the day in the pre-weaning 731 period, the lambs are temporarily separated from the ewes and remain in the house. Human contacts 732 are daily at animal level, and cannot be avoided by sheep during milking. In semi-intensive systems 733 for meat production, lambs are also raised intensively by keeping them permanently housed, and are 734 weaned at 8 to 12 weeks. Daily contacts between the stockperson and sheep usually take place at 735 group level and no physical contact is necessary.

736

737

3.1.1.4. Semi-extensive systems

738 Semi-extensive systems are management systems where the stockperson (and dogs if used) is not 739 continuously with the sheep. The role of the stockperson is to manage pasture availability and carry 740 out husbandry tasks. Sheep are moved to fenced pastures where they stay continuously for several 741 days/weeks. They can be moved between different fenced pastures (including rotational grazing) or 742 they may be housed during lambing. They can be provided with supplementary feed in addition to

- pastures.
- This system is usually carried out for meat production in temperate and Mediterranean regions with good quality pastures. It is not usually practiced for wool production.

In **semi-extensive systems for meat production**, sheep are usually kept on improved pastures and provided with supplementary feed. Ewes usually enter into breeding at one year of age and are kept in mixed management groups of up to several hundred animals of different adult ages, with a relatively high rate of replacement. Ewes are highly selected for mothering traits and prolificity, crossed with meat trait sires. Lambs are reared by the mothers and weaned at 8 to 12 weeks. Daily contacts between the stockperson and sheep usually take place at group level and no physical contact is necessary.



3.1.1.5. Extensive systems

Extensive systems are systems where the stockperson is almost never with the sheep, sheep are constantly kept on unfenced pastures or ranges, (continuous grazing) with no housing. The role of the stockperson (and dogs if used) is to move the sheep to suitable areas of the range and to carry out necessary husbandry tasks, usually following gathering. Sheep can have access to some improved and unimproved pastures, where they may also be provided with supplementation.

Extensive farming is carried out in regions/areas with natural pastures and both for meat and wool
production (e.g. UK, New Zealand), as primary purposes. It is not usually practiced for milk
production.

In extensive systems for **meat production**, ewes are kept in management groups of high hundreds of sheep. Ewes are usually selected for mothering traits, crossed with diverse breeds, and for adaptation to local environmental conditions. Ewe replacement rates are relatively low and older animals may be drafted to semi-extensive systems. Lambs are reared by the mothers and weaned at 12 to 16 weeks. Rams remain in the extensive system the entire year, in separate groups to ewe groups outside the breeding season. Visual contacts between the stockperson and sheep usually take place at group level,

and physical contact only if necessary.

In extensive systems for **wool production**, as for meat production, ewes are kept in management groups of the size of high hundreds with relatively low replacement and lambs are reared by the mothers and weaned at 12 to 16 weeks. Ewes are selected for wool traits; males are castrated and kept in the groups. Also in this case, visual contacts between stockperson and sheep usually take place at group level, and physical contact only if necessary.

774

775

753

3.1.1.6. Very extensive systems

776 Very extensive systems are systems where the stockperson is almost never with the sheep, which are 777 kept in unfenced pastures or ranges (continuous grazing) with no housing. They never have access to 778 improved pastures, and they are not provided with routine supplementation. The role of the 779 stockperson is to carry out necessary husbandry tasks, normally following gathering.

This system is practiced for both meat and wool production, in regions and areas with unimproved natural pasture of low quality (e.g. parts of UK, Australia, South Africa) where supplementation is infrequent. This system is not practiced for milk production.

In **very extensive systems for meat production**, ewes are kept in big groups of up to thousands of sheep with relatively low replacement and are selected for adaptation to local environmental conditions. Lambs are reared by their mothers for a long period of time (more than 16 weeks). Rams remain in the extensive system the entire year, usually in separate groups to ewe groups outside the breeding season, with low replacement. Usually no physical contact between the stockperson and sheep is necessary, visual contacts are minimal and at group level.

789 In very extensive systems for wool production and as for meat production, ewes are kept in big 790 groups of the size up to thousands with relatively low replacement but they are selected for wool traits. 791 Lambs are reared by their mothers for a long period of time (more than 16 weeks) and males are 792 castrated and remain in the groups. As for meat production, no physical contact between the 793 stockperson and sheep is necessary, visual contacts are minimal and at group level.

794

795

797

799

3.1.1.7. Mixed systems

- 796 Mixed systems are various combinations of the above 6.
- 798 The following examples are commonly practiced types of mixed systems:
- 800 a. Seasonal mix of very extensive (during summer) and intensive (during winter) for dual
 801 purpose (meat and wool)



802 These systems are usually practiced in regions with extreme winter environments but where summers 803 are mild (e.g. in Scandinavia, Canada, some mountain regions like Cantabria and the Pyrenean 804 mountains). During the winter months, animals are housed continually for up to 7 months of the year 805 and managed as described for intensive meat production. During the summer months, animals are 806 moved to extensive or very-extensive pastures to graze and are then managed as described for these 807 types of systems. The main feature of this system is the movement between continuous prolonged 808 housing, with a high degree of supervision for some part of the year, to extensive systems where a low 809 degree of visual contact is possible for the remainder of the year.

An example of this type of farming system is the "*dry hill sheep system*". In dry hilly areas of Provence or Languedoc Roussillon regions, those systems are characterized by grazing extensively in summer on low fertility fields or in oak woods (similar in some way to the Spanish Dehesa systems). To reach forage self-sufficiency, they store forage for winter from more intensive fields which often need irrigation. The sheep usually spend four months inside.

815 816

817

b. Seasonal mix of semi-extensive and extensive/very extensive production for dual purpose (wool and meat) (e.g. New Zealand, UK)

In these systems, although animals are maintained outside all year round, they may move seasonally between extensive, unfenced rangeland pastures, which typically offer nutritionally poor grazing, to fenced extensive pastures that provide either improved grazing or forage crops (e.g. brassicas), and may be fed supplements. Movements of sheep between different systems generally depend on forage availability and quality, matching of available nutrition and changing sheep nutritional requirements (e.g. when pregnant or lactating) and the need for particular management actions such as greater supervision at outdoor lambing.

- 825
- 826 827

3.1.2. Conceptual model: identification of main welfare consequences by system and production type (problem definition and risk factor characterization)

For each welfare criterion, the Working group considered the available information about the possible impact on sheep welfare and the major risk factors. This was illustrated by examples from the scientific literature but the following section does not give comprehensive literature review which can be found in other publications such as Dwyer 2008.

832 3.1.2.1. Good feeding

833 Good feeding includes two elements or criteria: absence of prolonged hunger and absence of 834 prolonged thirst. Hunger may result from malnutrition, undernutrition or both. Malnutrition occurs 835 when nutritients are not balanced, whereas undernutrition reflects insufficient supply. There are 836 several reasons why prolonged hunger results in poor welfare. First, both malnutrition and 837 undernutrition cause stress and, if sufficiently prolonged or severe, this can lead to debilitation, loss of 838 body condition, immunosuppression and disease. Consequently, prolonged hunger results in 839 inadequate biological functioning and it is likely to be an unpleasant emotional state (Webster, 1995; 840 Kyriazakis and Savory, 1997). Ruminants are adapted to withstand short term nutrient deprivation, and 841 sheep have evolved in environments where food quality and availability show seasonal and climatic 842 variation. As an adaptation to this, pronounced seasonal changes in appetite are evident in many 843 traditional breeds of sheep (Argot et al., 1999). However, the fact that sheep will invest significant 844 work to obtain food suggests that hunger generates a negative affective state that the animal seeks to 845 alleviate (Verbeek et al., 2011). There is also supporting evidence from cognitive bias studies that the 846 consumption of a food reward generates a positive affective state (Verbeek et al., 2014a), whilst 847 physiological changes associated with hunger generate a negative state (Verbeek et al., 2014b). The 848 effects of inadequate feed supply may also exacerbate the adverse effects of cold challenge (Verbeek 849 et al., 2012a),

850 <u>Absence of hunger</u>: Undernutrition may be a consequence of neglect, poor husbandry and/or 851 circumstance. Where sheep are housed or kept in feedlot conditions with no natural vegetation, their



852 nutrition is fully dependant on human carers and inadequate food provision, for reasons of 853 unavailability or ignorance of requirement, pose a serious welfare compromise. One stage where 854 undernutrition, through ignorance, may be deliberate is in the drying off period, where feed (and water) restriction may be believed to aid the process of terminating lactation. Undernutrition of some 855 individuals can also occur, even if adequate feed for the group is provided, if social competition for 856 857 spatially limited access prevents less dominant animals from feeding, or if the feeders are poorly 858 designed and physically impair access (Boe et al., 2010). This is exacerbated in conditions of even 859 minor feed restriction (Boe et al., 2012). Where sheep are pastured in fenced areas, they have some ability to forage for themselves, but poor assessment of herbage availability and feeding value by the 860 861 carers, and failure to provide supplementation in times of need, will have the same consequence. 862 Restriction of the daily time available for grazing can also limit herbage intake unless sward 863 availability is high (Iason et al., 1999). In extensive conditions, grazing ruminants are dependent on the natural availability and quality of forage, and thus subject to uncontrolled effects of season and 864 865 climate. Feed availability and quality can be reduced in summer drought conditions, particularly in Southern European countries, or by winter cold, particularly in Northern climates. Other natural or 866 867 extreme climatic conditions, such as deep snow or floods, may prevent access to herbage for extended periods of time, while simultaneously hindering ability of carers to provide supplementary feed. 868 869 Where digestibility is reduced by seasonal changes in plant growth stage and structure, physiological 870 constraints may mean that the animals may be unable to consume and process sufficient low quality 871 herbage to meet nutrient demands, even if it is available to them (Jarrige et al., 1986; Avondo et al., 872 2002).

873 Hunger will be increased when animals are in reproductive states which generate higher metabolic 874 demand (Kenyon et al., 2007). Research suggests that feeding motivation in pregnant sheep may be relatively high, even when sufficient energy intake and body reserves are available, and is significantly 875 876 increased when they are under-nourished (Verbeek et al., 2012b). In the case of high yielding milk 877 sheep, metabolic demand will be even greater and risk of metabolic disease increased (see section 878 3.1.2.3). Undernutrition, even when food availability is apparently adequate, may also result from 879 health disorders of the animal. As sheep age, their incisor teeth wear out and are lost, and this 'broken mouth' condition can prevent consumption of grazed herbage (McGregor, 2011). Equally, severe 880 881 lameness, which reduces locomotory ability, may prevent animals from competing at a feed resource, 882 from ranging far enough to obtain adequate grazed nutrients if pasture availability is poor, or from 883 grazing for long enough in the day if standing is too painful.

884 Malnutrition results from a mismatch between the nutrient composition of the feed supplied and an individual animal's nutritional requirements, which are a consequence of its sex, age, stage of growth 885 886 or reproduction, and previous nutritional history. It can arise through natural deficiencies in herbage 887 composition, and lack of necessary supplementation to compensate, or poor formulation of diets 888 supplied in controlled feeding regimes. Protein-limited diets, common in extensive production 889 systems, can impair host resistance to gastrointestinal parasites (Athanasiadou et al., 2008). Dietary 890 mineral imbalances can arise because of the nature of soils where sheep are grazed. For example, a 891 copper secondary deficiency can be caused by an excess of sulfur and molybdenum resulting in 892 anemia, bone disorders, neonatal ataxia, cardiovascular disorders, diarrhea, and increased 893 susceptibility to infections (Underwood and Suttle, 1999). Similarly, an excess of potassium may 894 impair Mg absorption and lead to a specific secondary deficiency followed by a metabolic disease 895 (grass tetany). Malnutrition may also be induced by consumption of anti-nutritive factors in plants, such as tannins (Min et al., 2002), whist toxins in plants may cause poisoning (see section 3.1.2.3). 896

897 Absence of thirst: Thirst is the sensation that accompanies dehydration. Prolonged thirst causes stress 898 and, if long-lasting or severe, leads to debilitation, loss of body condition and disease. Thirst also 899 reduces food intake which, in turn, may lead to the welfare problems associated with prolonged 900 hunger (Legel et al., 1987). Thirst may arise in extensive systems because of lack of natural water 901 during summer drought, or freezing of water during severe winter weather. If the distance to water is 902 too great, or physical barriers exist in the landscape, animals with weakness from poor health or 903 locomotory impairment may be unable to travel the necessary distances between feed and water 904 supplies. Water supplies may also be polluted, or of high salt concentration, thus inhibiting intake. 905 Herbage species with higher salt concentration, as a result of growth on saline soils, will increase 906 water demand and may give rise to unsatisfied thirst if water supply is limited, or itself of high salt 907 concentration. For housed animals, or those kept in more intensive grazing systems where water must 908 be artificially supplied, prolonged thirst can occur when animals are given water of poor quality or 909 when drinking facilities are insufficient or inadequate. The effects of competition for water resources 910 under housed conditions require more research (Boe et al., 2011). The absence of emergency 911 reservoirs, for use when water supply is disrupted by freezing or distribution malfunction for 912 substantial periods, can also exacerbate problems. As with feeding, animals with increased metabolic 913 demand for water will be at greater risk of thirst. This may be because of higher need for production, 914 as in the case of high vielding lactating ewes, or for thermoregulation when animals have high 915 evaporative heat loss.

916

3.1.2.2. Good Housing and environment

Housing and environmental conditions can have a major impact on the welfare of sheep and includes
three major elements: comfort around resting, thermal comfort and ease of movement.

919

920 Comfort around resting: Lack of comfort around resting could occur in all the management systems as 921 a consequence of excessive stocking density (overcrowding), lack of suitable ground surface or 922 bedding material. Research has shown that sheep prefer to lie on straw in comparison to other types of flooring (Bøe 1990; Gorden & Cockram 1990; Faerevik et al. 2005), and spend more time lying on 923 924 straw bedding. This preference is particularly expressed in shorn ewes, but less apparent in ewes with 925 thick fleeces. In general many of the dairy breeds of ewe have thinner fleeces than meat breeds, 926 suggesting that these ewes are more likely to require straw bedding for adequate thermoregulation, 927 particularly during cold weather. Sheep kept under extensive management systems would at least 928 require dry and smooth surface to rest and competition for space due to limited availability of shade, 929 shelter and comfortable surface would cause distress.

930

931 Thermal confort: Sheep are homeothermic, i.e. they are able to maintain a relatively constant deep 932 body temperature that differs from the environmental temperature within certain limits. A relatively 933 constant deep body temperature means that heat production and heat loss are equal. Lower 934 environmental temperature leads to higher heat losses, which have to be compensated by a higher heat 935 production. Thermal comfort and the relationship between animals and their thermal environment are 936 explained using the concept of thermoneutral zone. Sheep are well adapted to coping with both 937 extremes, and have a wide thermoneutral range. Owing to this, sheep are able to adapt physiologically 938 and behaviourally to regulate heat loss and to cope with thermal extremes, provided the husbandry 939 practices, such as shearing, provision of bedding or supplementary feeding, are carried out 940 appropriately. In extensive management systems, provision of shelter and shade are important for 941 protection from solar radiation and inclement weather conditions. For example, with shade, sheep are 942 able to maintain body temperature in ambient temperatures of up to 50 °C (Johnson 1987). It is worth 943 noting that heat stress increases the amount of water required and can therefore increase the risk of 944 prolonged thirst if water supply is limited. During cold exposure sheep increase feed intake, flock 945 more closely together and make use of shelter, particularly if they are likely to be more susceptible to 946 hypothermia (e.g. lambs, lactating ewes and shorn sheep, Alexander et al. 1979; Pollard et al. 1999). 947 Under intensive management systems, heat stress may result from poor ventilation, inadequate housing and due to high stocking density. Under extensive conditions, particularly in the tropics, non-948 949 adapted, exotic breeds of animals may suffer an increased risk of heat stress. Animals are exposed to 950 relatively greater environmental challenges than animals maintained in temperature and humidity 951 controlled housing. This environmental variability is not, of itself, likely to cause poor welfare. 952 However, prolonged exposure to extreme environmental conditions, particularly if they are 953 accompanied by other challenges (undernutrition, poor body condition, lack of shelter, for example), 954 may be a source of chronic stress.

955 Research has clearly demonstrated that different micro-environmental conditions influence 956 thermoregulatory mechanisms with effects on the productivity and on the welfare of ewes (Pennisi et 957 al., 2010). In particular, poor ventilation due to inappropriate temperature and humidity caused by



958 inadequate ventilation rate, air speed, ventilation cycles, in housing systems causes increased 959 respiration rate and rectal temperature in lactating ewes kept under Mediterranean climatic conditions 960 (Sevi et al., 2002; Caroprese et al. 2008). It also leads to increased air concentration of ammonia and carbon dioxide and impaired humoral immune responses and elevated plasma cortisol levels. 961 962 Exposure to direct solar radiation also produced similar effects and ewes exhibited inactivity. The 963 volume of airspace per animal has been reported to determine the air quality and inadequate air spaces 964 are associated with increased microbial count and higher incidence of subclinical mastitis. Insufficient 965 air space per animal in combination with poor ventilation system is responsible for higher incidence of 966 mastitis and foot infection and respiratory disease (Sevi et al., 2001; Sevi et al., 2009; Kilic et al., 967 2013).

968

969 Ease of movement, i.e. the ability of animals to turn round, groom, get up, lie down and stretch their 970 legs has long been considered a basic requisite for good welfare. Housing conditions and space 971 allowance significantly affected sheep behavioural activities, in this sense, a greater proportion of 972 ewes housed in low stocking density and access to outdoor displayed standing and drinking behaviours 973 than ewes in low stocking density without access to outdoor, and a greater proportion of ewes in low 974 stocking density was observed walking than ewes in high stocking density (Caroprese et al., 2009). 975 These movements are part of the behavioural repertoire of all species, and animals are highly 976 motivated to perform them. They are also important to maintain the adequate functioning of the body. 977 Difficulty of movement may be caused by a lack of space in the home environment. Too high a 978 stocking density may also prevent animals from moving normally. Inadequate design of housing 979 facilities may prevent animals from lying down and getting up normally. The presence of dominant 980 individuals, particularly when stocking density is high or housing facilities are inadequate, may further 981 curtail the movement of subordinate animals. Agonistic interactions increase in sheep due to overcrowding and limited availability of resources (McBride et al., 1967), and when moved from 982 983 pastures to houses (Done-Currie et al., 1984). Subordinate animals may also be frequently displaced 984 from shelter and shade during conditions of thermal extremes if space is limited, leading to chronic 985 stress (Sherwin & Johnson, 1987).

986

987

3.1.2.3. Good health

988 Good health is an important component of animal welfare and it can be defined as the absence of 989 injuries, disease and pain (Keeling, 2009). These negative states can have many causes, including 990 certain management procedures. Injuries and diseases can cause acute and/or chronic pain. Pain is 991 defined as an aversive emotional experience and is therefore a welfare problem.

992 <u>Absence of injuries</u>: The legs and the feet are the parts of the body that are most frequently injured in 993 sheep. These injuries interfere with normal behaviour and locomotion, and may have a debilitating 994 effect by preventing the animal from feeding normally. This aspect is particularly relevant in sheep as 995 most of the farms present pasture based management systems. Sheep often graze low quality upland 996 pastures, thus they have to walk long distances to gain access to a sufficient amount of food.

997 Lameness is the most common sign of limb injury, which compromises the animals' welfare by 998 causing long-term pain and impairing sheep normal behaviour. The vast majority of lameness cases 999 can be attributed to scald, also known as inter-digital dermatitis (infection with Fusobacterium 1000 necrophorum, a naturally occurring environmental pathogen, particularly on wet pasture), and foot-rot 1001 (infection with *Dichelobacter nodosus*). Foot-rot may follow an initial inter-digital infection and can 1002 be classified as benign, if lesions are limited to the inter-digital space with little involvement of the 1003 horn, or virulent if extensive separation of horn from deeper structures occurs (Winter, 2008). In the 1004 first case, animals can be hardly identified, in the second one animals are overtly lame and some of 1005 them can even walk on knees to alleviate the weight from the feet. Foot diseases may be also induced 1006 by other causal or synergic microbial pathogens such as viruses, fungi and bacteria (e.g. spirochetes). 1007 Other foot lesions leading to lameness are white line lesions (causal agent unknown) with reported 1008 high prevalence (up to 75% of sheep) by Winter and Arsenos (2006), foot abscesses leading to severe 1009 and acute lameness and permanent deformation of the claw (Winter, 2004) and granulomas generally



1010 caused by over-trimming. Genetic, nutritional and environmental aspects have been recognised as 1011 predisposing factors. For instance, Merinos sheep have been reported to be more susceptible to foot-1012 rot as compared with British breeds in UK (Emery et al., 1984). However, genetic selection for resistance to foot-rot remains challenging, as resistance to the disease is most likely polygenic, with 1013 1014 genomic selection likely to be more effective than selection on a small number of markers (Bishop, 1015 2014). Many studies have assessed the heritability of foot rot, with consensus values for resistance 1016 generally being in the range 0.15 to 0.25 for foot rot (Conington et al., 2008; Nieuwhof et al., 2008; 1017 Raadsma and Dhungyel, 2013) or related hoof issues (e.g. Conington et al., 2010). Although less 1018 studied than in cattle, rumen acidosis caused by sugar rich diets and leading to alteration of the 1019 bloodstream at foot level is considered a predisposing factor along with high levels of dietary protein 1020 and lack of minerals such as zinc, which is fundamental for the maintenance and growth of foot tissues (Morgante, 2001). As to environmental factors, wet and muddy grounds, average temperatures above 1021 1022 10°C, sharp stones in the pasture, high stocking density and dirty floors are all predisposing factors. 1023 Lame sheep are less able to graze and compete for feed and this affects productivity (inadequate body 1024 condition, increased predisposition to disease, reduced fertility, reduced milk yield, etc.). In addition to 1025 the effects on productivity, lame sheep show physiological responses of pain and stress. Sheep with 1026 foot-rot have elevated vasopressin and prolactin, and elevated plasma cortisol with severe lesions. 1027 Sheep with both mild and severe foot-rot show elevated plasma adrenaline and noradrenaline, 1028 suggesting activation of the sympathetic adreno-medullary system (Roger, 2008). For a systematic 1029 review of the literature evaluating the effect of management system on lameness in sheep see the 1030 attached external scientific report (Annex I) as prepared by O'Connor et al. (in press).

1031 Mouth lesions may also hamper feeding. Chewing low quality forages (i.e. rough vegetation) or 1032 picking leaves from shrubs with thorns and other lignified parts may make sheep prone to non 1033 infectious lesions of the mouth. However, mouth wounds can become infected and reduce feed intake 1034 with consequent debilitating effects.

1035 Injuries may be caused by abuse or rough handling, thus related with low quality human-animal 1036 relationship. When properly handled, habituation can reduce the fear response of sheep to humans 1037 through repeated exposures. However, in shepherding, intensive and semi-intensive systems stockpeople may frequently change, whereas in more extensive systems human-animal contacts are rare. In 1038 1039 both cases habituation may be hampered thus making the sheep more reactive to the human presence. 1040 Injuries can result from accidents, such as when animals become entangled in wire or run into a fence 1041 or other obstacles. Such accidents are often seen if animals are frightened and become panicked. 1042 Sheep are defenceless, gregarious animals and if they feel threatened (presence of unknown people, 1043 dogs, noise, etc.) then they tend to become agitated and flee as a group (Wemelsfelder and Farish, 1044 2004), which may increase the risk of injuries, particularly in enclosed or rough areas. Poor flooring and inadequate design or maintenance of housing facilities (e.g. slippery floors, sharp protrusions) 1045 may also cause injuries, particularly to intensively farmed sheep. Although ewes are described as 1046 1047 social tolerant animals (Dwyer, 2009), rams can fight with other males and cause severe injuries of the 1048 weaker animal as a consequence of repeated clashing. This is more common if adult males are mixed 1049 with unacquainted individuals (i.e. during the non-breeding season) in enclosed areas with low space 1050 allowance and consequent short flight distance availability.

1051 Integument alterations may be due to different causes, and poor nutrition may, additionally, play a role 1052 with regard to hair condition and to a possible predisposition for lesions. In particular, infestations 1053 with the ectoparasites are enhanced by malnutrition and often by humid housing conditions resulting 1054 in higher numbers of more severely infested animals. Young animals and animals with long hair are 1055 more likely to be affected by ectoparasites. Some skin diseases of sheep due to ectoparasites are listed 1056 below.

1057 Mange (scabies) is caused by mites (class *Acarina*). The mites either burrow and feed on epidermal 1058 layers (sarcoptic mange) or live at the skin surface and feed on epidermal debris or tissue fluids by 1059 sucking (psoroptic mange) or biting (chorioptic mange). Due to mite bites and reaction to saliva, 1060 mange is connected with scabs and severe itching (pruritus), which in turn causes damage of the 1061 integument due to rubbing and licking. Advanced lesions are described as hairless, scaly and scabby



1062 areas and crusts. Lesions often affect the back, the flanks and the shoulders of the sheep. Although 1063 mites are not vectors of other diseases, lesions can be infected with secondary bacteria and lead to 1064 weight loss and wool loss, reduced milk production, and general weakness that makes the affected sheep more susceptible to other diseases. If left untreated mange can cause the death of the animals, 1065 1066 particularly in young lambs. In addition, at slaughter hides of affected animals can be downgraded or 1067 rejected. Infestations remain often unnoticed until wool loss becomes manifest, which means that the 1068 whole flock is probably already infested. The most important parasitic mite species of sheep are listed 1069 below. *Psoroptes ovis* is the agent of the psoroptic mange, also called sheep scab, which affects sheep 1070 worldwide; Sarcoptes scabiei var. ovis causes sarcoptic mange, also called scabies, which affects 1071 sheep worldwide; Chorioptes ovis causes chorioptic mange, also called leg mite or foot scab, which 1072 affects sheep worldwide; Psorergates ovis is responsible for psorergatic mange, also called itch mite, which is more common in Australia, New Zealand, South Africa, North and South America. Mites are 1073 1074 more common in cold climates and winter indoor overcrowding can favour the spread of these 1075 parasites along with confinement and poor body condition, also common in winter, as a consequence 1076 of stress and reduced immune-responsiveness.

1077 Ticks (class Acarina) are bloodsucking ectoparasites affecting sheep in warm climates. The most 1078 common species belong to the genus Ixodes. The life cycle includes four main development stages. Adults stay on herbaceous plants from which the move on grazing sheep. Preventing management 1079 1080 practices therefore include rotational grazing and grass mowing. Negative effects on the animals 1081 include severe itching (pruritus), which in turn causes damage of the integument due to rubbing and 1082 scratching, blood loss, disease transmission (bacteria, viral or protozoan), paralysis (sometimes induced by the toxin containing saliva) and predispose to other harmful conditions, such as blowfly 1083 1084 strike (trough the wounds caused by ticks).

1085 Lice affect sheep worldwide (pediculosis). Prevalence in a given region depends more on the abundance of sheep, herd management and breeds, and less on climatic or ecological conditions. As a 1086 general rule, sheep lice tend to be more abundant during the cold season. Most lice species affecting 1087 1088 sheep and goats are species specific, and consequently there is no risk of transmission from one species to the other (e.g. from sheep to cattle, from dogs to cats or humans, etc.). However, sheep lice 1089 may survive on goats and vice versa, but usually do not reproduce off their specific host. Distinction is 1090 1091 drawn between chewing and biting lice (mallophage), which feed on exfoliated epithelium and skin 1092 debris, and sucking lice (anoplura) feeding on blood and tissue fluid. Depending on degree of 1093 infestation, hairless patches, skin irritation and chronic dermatitis in association with itching can be 1094 observed. Similar to mange, consequential injuries through self-inflicted trauma can be found. Even 1095 though pediculosis is supposed to be harmful only when infestation is heavy, hide damage and 1096 decreased growth even at lower levels indicate welfare relevance already at this point. Favoured sites 1097 of infestation are the neck and the area around the withers.

1098 Cutaneous myiasis in sheep (blowfly strike) can be caused by a number of flies belonging to the 1099 family of Calliphoridae. Some of the most common species belong to the genus Lucilia. Although 1100 these insects can affect sheep in colder climates (e.g. UK), they are common in warmer countries and 1101 are favoured by humid weather conditions, whereas windy conditions are unfavourable. Females can 1102 lay eggs on wounds or other injuries on a sheep's body. Poor hygienic conditions of the body are also attractive to female flies, thus faeces dangling from the fleece or stuck on the wool and lumpy wool 1103 1104 are all predisposing factors. These insects tend to affect hindquarters, flanks and the back. Some preventing management practice include good hygienic conditions both of the environment and the 1105 1106 flee, shearing, mulesing, tail docking. The latter two however can have detrimental effects on sheep 1107 welfare (see paragraph on Absence of pain induced by management procedures).

Indoors alterations of the integument are often caused by repeated collisions or contact with housing structures. They are mostly prevalent at leg joints (carpus, fetlock joints, stifle and tarsus), withers, neck (often caused by the feeding rack), hip and spine/backbone, as well as brisket and shoulders. However, protruding and sharp-edged parts of equipment in the housing system may cause injuries at any part of the body. In addition, skin lesions can occur outdoors if fences and hedges are not well-maintained and unable to prevent entanglement. Mesh and electric fencing can be particularly



1114 dangerous for horned sheep. Natural pastures with closely growing shrubs or bushes as well as stony 1115 grounds may also increase the risk of injuries and integument alterations by physical agents.

1116 <u>Absence of disease</u>. Absence of disease is a basic requisite for good welfare. Diseases can cause pain 1117 and may interfere with normal behaviour. Chronic diseases often have a debilitating effect on the 1118 animal and may lead to it being culled.

1119 Even though to a lesser extent as compared with dairy cows, a common metabolic disease in ewes is 1120 milk fever. A shortage of calcium (hypocalcaemia) in parturient ewes, either related to an excess of 1121 calcium ingested during the pre-parturition period or consequent to low supply during the parturition 1122 period, can cause this disease, also known as parturient paresis, which occurs especially in older 1123 subjects and high-producing dairy ewes. It can be also triggered by stress, such as group mixing, or a sudden change of diet. Animals with milk fever become restless, loose their appetite, show muscle 1124 1125 tremors, starting from the shoulders, and paresis, with animals unable to stand. The disease can cause 1126 the animal's death if it is left untreated.

1127 Rumen acidosis can be caused by elevated consumption of concentrates (grain in particular) or grazing on fresh pasture or when sheep are given access to grain stubble after harvest or as a consequence of 1128 an abrupt change to a grain based diet. All these conditions can result in high levels of acid produced 1129 1130 in the rumen as a consequence of intense bacterial demolition of dietary sugars leading to high production of volatile fatty acids and lactic acid. Affected sheep appear depressed and lethargic and 1131 may have abdominal pain. Acidosis can increase morbidity and mortality and can markedly reduce 1132 weight gains in young animals and milk production in adults. Prevention is based on the provision of 1133 1134 adequate amount of fibre to stimulate salivation, which in turn is able to buffer rumen pH, and to a 1135 gradual adaptation to starch-reach diets.

1136 Tympanism is the over-distension of the rumen and reticulum with gases produced by fermentation 1137 which are not eliminated by physiological eructation (bloat). Primary tympanism can occur in animals 1138 grazing on pastures rich in alfalfa and clover, as these legumes can be easily digested in fine particles 1139 trapping the gas. The same can occur when animals are fed high quantity of grains, particularly when 1140 they are finely ground. Secondary tympanism can occur in any conditions impeding eructations of free 1141 gas (e.g. abscesses, tumors, foreign bodies).

1142 Most of sheep management systems are pasture-based, which means that the animals have a certain 1143 degree of freedom in selecting the plants to be ingested. As a consequence poisoning can occur, 1144 especially in periods of low availability of normal forage, as the animals are induced to ingest less 1145 palatable or unknown plants, which can potentially contain toxins.

1146 Reproductive disorders include a number of different pathologies. Metritis can be observed in ewes 1147 after parturition when uterus can be contaminated by a variety of micro-organisms, or as a 1148 consequence of placental retention or presence of a macerated foetus in the uterus. Symptoms include vulvar discharge and reproductive failure. Assistance at parturition may help preventing the 1149 1150 occurrence of this disease as well as dystocia. This latter reproductive disorder occurs when ewes have difficult lambing as a consequence of abnormal presentation of the lamb/s, large lambs and ewe 1151 1152 fatness or pelvic conformation. In addition to non-infectious traumatic agents, late term abortion and 1153 foetal abnormalities in sheep can be welfare problems caused by a number of infectious agents.

1154 Dairy ewes are at risk of developing production-related diseases such as mastitis. The incidence of clinical intra-mammary infections in sheep is relatively low, at or below 5% (Kilgour et al., 2008). 1155 However, the incidence of subclinical mastitis varies from 4% to more than 40%. Mastitis is 1156 associated with an increment in somatic cell count (SCC): 20 to 30% of new infections occur in a year 1157 when SCC range between 600,000 and 800,000 per ml (Berthelot et al., 2006). Subclinical mastitis 1158 appears to be less with machine milking than hand milking, which suggests that hygiene during 1159 1160 milking may reduce the spread of infection. The main infective agent of clinical mastitis in ewes is Staphylococcus aureus. The udder of ewes with acute mastitis may be discoloured and dark, swollen, 1161 1162 very warm and in severe cases can evolve to gangrenous mastitis with toxaemia and loss of condition 1163 while the gangrenous tissue can necrotise, causing the loss of part of the udder, and leave a large granulating wound characterised by secondary bacterial infections. Gangrenous mastitis can 1164



sporadically lead the ewes to death but it always represents a relevant welfare concern. Sub-clinical 1165 1166 mastitis is more often induced by Staphylococcus epidermidis, Streptococci bacteria and Escherichia 1167 Coli (Olechnowicz, 2012). When machine milking is adopted, a proper maintenance is necessary for substitution of worn parts (e.g. teat cup liners) or regular tuning of the equipment (e.g. vacuum level, 1168 1169 pulsation ratio, etc.). Poor maintenance of the milking machine leads to increased mastitis incidence 1170 (Olechnowicz, 2012). Genetic factors may possibly be involved in increased susceptibility of ewes to 1171 mastitis. High producing breeds seem more prone to mastitis than local low producing animals. 1172 Fragkou et al. (2007b) reported a higher resistance against mastitis of an indigenous Greek sheep 1173 breed (Karagouniko) compared to an improved high-production breed (Friesarta) and attributed that to more efficient local defense mechanisms in the teat of ewes of the indigenous breed. In sheep, 1174 1175 genomic selection has been shown to have a potential for improvement of mastitis resistance (Duchemin et al. 2012). A genetic background to increased susceptibility in mastitis in dairy ewes has 1176 1177 also been reported by Barillet et al. (2001) in France and by Bramis et al. (2014) in Greece. 1178 Contagious agalactia is caused by Mycoplasma agalactiae. Three main symptoms have been 1179 described: mastitis, arthritis and keratoconjunctivitis. The disease is more common in warm climates and leads to a marked reduction and even suppression of milk production. Vaccines represent the main 1180 preventive measure along with good hygienic condition at milking, as ewes can be infected through 1181 1182 the udder (Khezri et al., 2012).

1183 Internal parasites are a major health problem for many flocks, particularly in areas characterised by 1184 high rainfall levels, although there are parasites that do not require humid environments (e.g. 1185 Dricocoelium dendriticum). The life cycle of the main sheep internal parasites involves the presence of infectious larvae on the forages grazed by the animals and the presence of adult parasites in the 1186 1187 animals. Therefore, strategies that interrupt the life cycle and reduce pasture contamination are most 1188 successful. De-wormers (anthelmintic treatments) are more effective when used in combination with 1189 pasture management strategies. Resistance of worms to anthelmintic treatments is becoming a serious 1190 problem in many countries. Parasite-management programs should take into account the best 1191 strategies to minimise both the impact of the infection on the flock and the risk of development of 1192 parasite anthelmintic resistance. Gastrointestinal parasites can cause diarrhoea, dehydration, loss of 1193 appetite and loss of weight (or reduced weight gains), reduced productivity, death, and represent a serious welfare problem in sheep. Sheep internal parasites can be divided into three main groups: 1194 1195 Strongyles or round worms, Cestodes or tapeworms and Trematodes or liver flukes. The round worms 1196 are one of the major cause of production losses in sheep. These worms generally invade the abomasum 1197 (e.g. Haemonchus contortus), the intestines (e.g. Trichostrongylus colubriformis), or the lungs (e.g. Dictyocaulus filaria). Examples of tapeworms in sheep are: Taenia ovis, Moniezia expansa, 1198 1199 *Echinococcus granulosus.* Teniasis can affect the sheep under the form of adults or larvae.

1200 Fascioliasis, is caused by a flatworm trematode (Fasciola hepatica). Adults live in the bile ducts 1201 where eggs are laid. Eggs migrate to the intestine and left on the ground with faeces. The intermediary 1202 host is a dwarf pond snail, Limnea truncatula, known as Galba truncatula. The intermediate stage of 1203 this parasite (*cercariae*) leaves the snail and encysts on the grass as *metacercariae*, where they can be 1204 ingested by sheep to start a new life cycle. Most of the damages are caused by fluke migrating through 1205 the liver. In acute and subacute cases liver necrosis can cause sudden death or death in 1-2 weeks, 1206 respectively. Chronic forms determine abdominal pain, anaemia and weight loss, while biochemical 1207 and haematological parameters are altered. Chronic forms can also cause death due to anaemia, 1208 cachexia, metabolic disorders and concurrent infections. Warm and humid climates can favour the 1209 development of this disease as the snail as intermediate host is necessary. Prevention is based on 1210 pasture improvement through drainage and removal of snail habitats.

1211 Coccidiosis (*Eimeria spp.*) is an important sheep disease in systems where animals are managed at 1212 high stocking density. It is caused by a small protozoan parasite mostly affecting the intestine of lambs 1213 with marked effects including diarrhea (containing blood or mucus), dehydration, fever, loss of 1214 appetite, weight loss, anaemia, and death. Fly strike and secondary bacterial enteric infections may 1215 accompany coccidiosis in lambs. Sheep nose bot is caused by *Oestrus ovis*, a cosmopolitan fly that in 1216 its larval stage affects the nasal cavity and paranasal sinuses of the animals. The main effects are 1217 annoyance, consequent reduction in grazing time and loss of body condition.



- Sheep pulmonary adenomatosis can cause a long insidious disease leading to slow deterioration and death of the animals (Sharp and De Las Heras, 2007). Maedi-Visna is another viral disease characterised by long incubation leading to pneumonia and death (Pritchard and McConnell, 2007). Leginagoikoa et al. (2006) in Spain found a seroprevalence of small ruminant Lentivirus infection (a significant cause of respiratory problems in sheep) of 77%, 25% and 5% in intensively managed Assaf sheep, semi-intensively managed Latxa sheep and extensively managed Manchega flocks, respectively).
- Paratuberculosis (Johne's Disease) is caused by *Mycobacterium paratuberculosis*, also known as *Mycobacterium avium* subspicies *paratuberculosis*. In sheep weight loss, hypo-proteinemia and poor fleece conditions are the primary symptoms, whereas diarrhoea is less frequent. This bacterium is excreted in large numbers in faeces by infected animals and less in colostrum and milk. It is resistant to various environmental factors and can survive on pasture for more than one year.
- 1230 In another study, it was found that seroprevalence of *Lentivirus* infection in two indigenous sheep 1231 breeds (Boutsko in Greece, Comisana in Italy) was significantly smaller (41%, 7%, respectively) to that in an improved high-production breed (Friesarta, 70%). Differences were associated to a toll like 1232 1233 receptor 9 polymorphism (Sarafidou et al., 2013). A common bacterial pulmonary disease is 1234 Pasteurellosis, which occurs in two forms (pneumonic and systemic) by Mannheimia haemolytica, 1235 whereas Pasteurella multocida can cause septicaemia in lambs, and marked symptoms such as fever, 1236 coughing and nasal discharge. Treatment of the disease is not effective, whereas preventive measures 1237 such as vaccination are often successful (Watson and Davies, 2002).
- Scrapie is a chronic, progressive prion disease leading to the degeneration of the central nervous
 system and death. It is a spongiform encephalopathy caused by a prion. Symptoms include itchiness,
 nibbling and evident tremors, and fear to human. There is no therapy available and prevention is based
 on selection of scrapie-resistant animals.
- 1242 Bacillus anthracis is the causative agent of anthrax. This bacterium can form spores, which remain 1243 vital and infective for decades in the soil where they are discharged and disseminated after death. 1244 Contaminated forages and hay can induce the spread of the disease through ingestion, but spores can 1245 be also breathed in, or enter the body through damaged skin. They quickly spread through the body, causing cell destruction and bleeding. Some of the symptoms of acute anthrax include fever, cardiac 1246 1247 and pulmonary distress. In sheep an acute course of the disease usually leads to a sudden death. Sporulation is induced by oxygenation, which in turn can be favoured by scavengers (e.g. dogs), 1248 1249 bloating and post-mortem examination. Prevention is based on vaccination programs (Turnbull, 1991) 1250 and burning of infected carcasses.
- Bluetongue is a viral disease (BTV) transmitted by insects (*Culicoides* biting midge). BTV is not contagious and it is widespread in warm climates including southern Europe, Africa and the southern states of USA. Fever, nasal discharge, often becoming purulent, congestion of mouth, swollen tongue, which may become cyanotic, are all symptoms of the disease that in acute cases can be cause of death. Vaccination is only effective on a reduced number of serotypes existing in Europe and the USA, does not prevent the disease to occur and shows marked adverse effects (Mahrt and Osburn, 1986) including abortion and neonatal malformation.
- Soremouth is a very contagious viral disease also known as contagious ecthyma, orf and scabby mouth, and characterized by the formation of papules, vesicles and scabs on the skin of the lips and other organs (Buddle and Pulford, 1984). Treatment is unsuccessful and vaccines should be used only in flocks where the virus is already present. Generally, affected animals recover within 4 weeks from the start of the disease. Lip papules may cause reduced milk intakes in young lambs.
- 1263 Clostridial diseases are caused by organisms mostly found in the soil. They include a number of 1264 different diseases (tetanus, lamb dysentery by *Clostridium perfringens* type B, botulism, etc.) although 1265 the most common is represented by the enterotoxemias caused by *Clostridium perfringens* types C and 1266 D. Sudden changes in the diet of young lambs and concentrate-based diets in fast growing lambs can 1267 predispose to enterotoxemia types C and D, respectively. Gradual diet changes and vaccination of 1268 pregnant ewes are regarded as the main preventive measures.



- Lamb mortality is a significant welfare concern, being the average mortality in developed countries of 1269 1270 15-20% with nearly 50% of these lamb deaths occurring within the first 3 days of life. The main 1271 causes of lamb deaths are: a) pre- or peri-parturient disorders (30-40%); b) weakly lamb/exposure/starvation (25-30%); c) infectious disease and gastrointestinal problems (20-25%); d) 1272 1273 congenital disorders (5-8%); e) predation, misadventure and unknown causes (5%) (Roger, 2008). The 1274 risks of lambs succumbing to any of the causes of death will vary somewhat by management. For 1275 example, outdoor lambing systems may have higher deaths from dystocia (as the risks of a ewe 1276 experiencing difficulties and not being assisted are greater) and exposure/starvation, whereas indoor 1277 lambing systems face greater risks of infectious diseases and abortions.
- The welfare consequence of disease is influenced by both the risk of infection and the speed of detection and effectiveness of treatment when infection occurs. Sheep maintained in more extensive systems, may have lower risk of contracting diseases influenced by stocking density, albeit biosecurity protocols are more difficult to implement. Because extensively kept sheep are inspected less frequently and are more difficult to handle individually, the consequences of any disease or injury however, be more severe than for those kept under management systems of greater intensity.
- 1284
- Absence of pain induced by management procedures: Several procedures that are routinely carried out in sheep farming can cause pain. These include de-horning, castration, tail docking and mulesing. The pain associated with these procedures normally lasts a few days, but in some cases chronic pain may also result. Though these management procedures are often carried out on young animals they too can feel pain.
- Unlike in the Mediterranean region where lambs are slaughtered at an early age, in many other countries lambs are castrated and their tails are docked. Castration is performed to prevent unwanted mating and meat taint. A range of techniques for castration are applied. Common ones include bloodless techniques, such as the use of rubber rings (elastrator) to restrict the blood supply to the scrotum and its contents or castration clamp, and surgery using a knife to incise the scrotum and allow the testicles to be removed by traction. Pain alleviation strategies should include the use of anaesthetics and anti-inflammatory treatments (Mellor and Stafford, 2000).
- 1297 Tail-docking is practiced routinely on most sheep operations in order to prevent fly-strike and, in dairy 1298 breeds, to facilitate routine milking procedures. Docking can be carried out using a rubber ring, a 1299 cautery iron or a sharp knife. Whatever the technique is, tail-docking is stressful (Rhodes et al., 1989). 1300 Surgical removal appears to be less so than the use of rubber rings (Kent et al., 1991). The use of a 1301 heated cautery iron produces the least changes in behaviour and cortisol levels (Graham et al., 1997), 1302 however it is not the preferred method of tail-docking due to the incidence of subsequent chronic 1303 infections. The use of local anaesthetic significantly reduces behavioural signs of pain, but it is not 1304 common due to the fact that it is time consuming.
- 1305 Mulesing is performed, in some countries outside the EU, to prevent fly-strike, particularly in Merino 1306 sheep. It consists in cutting away skin from the perianal region using wool trimming shears, which 1307 causes the formation of scar tissue less prone to get dirty. A range of alternative non-surgical 1308 approaches to mulesing are currently being developed/evaluated. For instance, Playford et al. (2012) 1309 suggested that polypropylene clips applied to the breech of lambs produce scar tissue by necrosis and 1310 may reduce the risk of fly-strike. Breeding for traits giving resistance to fly-strike (e.g. reduced breech 1311 wrinkle, increased area of bare skin in the perineal area, reduced tail length and wool cover on and 1312 near the tail, increased shedding of breech wool, reduced susceptibility to internal parasites and 1313 diarrhoea, increased immunological resistance to fly-strike) has also been suggested as a genetic 1314 alternative to mulesing (James, 2006).
- 1315 De-horning and disbudding is less common in sheep than in other species such as cattle and goats.
- 1316 These management procedures may be performed to prevent injuries to the animals and to make
- 1317 handling safer through hot-iron cauterisation. These procedures should be accompanied by anaesthetic
- and ant-inflammatory treatments to reduce pain and stress.

Ear tags can be the source of injuries, infections and pain in sheep. Edwards and Johnston (1999) reported on the incidence of injuries associated with six types of ear tags. The shape of the tag was more important than the material in causing injuries. Loop tags resulted in more injuries. The least injuries were caused by plastic two-piece tags made of flexible polyurethane.

1323

3.1.2.4. Appropriate Behaviour

The principle of appropriate behaviour consists of four criteria as identified by Welfare Quality (Blokhuis et al., 2008): expression of social behaviours, expression of other behaviours (often taken to mean stereotypic behaviours); the quality of the human-animal relationship and an absence of general fear. The latter criterion may also be labelled "positive emotional state". The likely welfare consequences for each of these 4 criteria, and the factors contributing to these will be discussed.

1329 Social Behaviours: Positive social interactions can have a desirable effect on welfare for at least two 1330 reasons. First, they have been shown to elicit physiological responses known to be pleasant. Second, 1331 they reduce the negative effects of stressful events; this is known as "social buffering" of the stress response (Kikusui et al., 2006). However, negative social interactions, such as aggression, impair 1332 1333 animal welfare. Aggression may result in injuries, pain and, in extreme cases, the death of the animal. 1334 Secondly, aggression leads to fear and stress within the whole group (Fraser and Rushen, 1987). In 1335 almost all sheep farming systems sheep are kept in social groups, usually by sex and age group, and 1336 are rarely if ever confined in social isolation (exceptions might be short periods of restraint to induce a 1337 parturient ewe to accept a lamb (fostering), or quarantine management of recently purchased rams). 1338 Generally, therefore, sheep are able to perform much of their social behavioural repertoire of 1339 associating with preferred companions, forming subgroups for grazing and resting and expressing 1340 flocking responses. Sheep are, however, very gregarious and have a very strong reaction to being separated from the flock, particularly if they are unable to make visual or auditory contact with other 1341 1342 sheep, and to being separated from particular companions (separation of ewes and lambs for example). 1343 Flocking and the social group play a fundamental role in the evasion of predators by sheep, and their 1344 wild ancestors, and this social tendency remains a very strong part of the sheep behavioural biology 1345 (Dwyer, 2004). Separation of the sheep from the flock has been shown to cause a fear or panic 1346 reaction in sheep, expressed as excessive movement and escape attempts (Dwyer & Bornett, 2004), high vocal activity (except when in the presence of a predator e.g. sheep dog; Torres-Hernandez & 1347 1348 Hohenboken 1979), and a robust activation of the hypothalamic-adrenal stress axis (Guesdon et al., 2012; Apple et al 1993; Minton et al 1992; Niezgoda et al 1987). Attempts to escape may also result 1349 1350 in injury as animals may collide with walls or pen fixtures. Likewise, exclusive attachments between ewe and lambs form immediately after birth and ewe and lambs are rarely separated for long in a 1351 1352 natural situation, and never in a threatening situation, until at least 6 months after birth (Arnold et al., 1353 1979). Thus separation of ewe and lambs may engender similar anxiety reactions to social isolation 1354 (Napolitano et al., 2008). For ewes, these attachments generally wane within a few days of separation, 1355 in line with the reduction in a lactation response. In lambs, the timing of separation from the ewe is 1356 likely to be important, affecting whether the lamb is able to form effective relationships with others (e.g. human caregivers, peers), although separated lambs rarely perform as well as lambs raised by 1357 1358 their mothers (Dwyer, 2008; Binns et al., 2002; Snowder & Knight, 1995). Abrupt weaning is also 1359 associated with elevated plasma cortisol (Mears & Brown 1997; Rhind et al 1998; Orgeur et al 1999), depressed growth rates (Jagush et al 1977; Watson 1991; Napolitano et al 1995) and increased 1360 1361 susceptibility to disease (Jagush et al 1977; Watson 1991).

1362 Few studies have investigated the welfare consequences of housing in isolation or close confinement, 1363 largely as this rarely occurs except for experimental purposes or fostering. Preliminary data suggest 1364 that restraint fostering (where recently lambed ewes are held by the neck in stocks for a number of 1365 days to induce acceptance of a lamb) increases the amount of butting, stamping, escape attempts, and high pitched bleating in parturient ewes in comparison to unrestrained animals, and is associated with 1366 higher salivary cortisol and heart rate (Ward, 2012, PhD thesis, University of Northampton, UK). In 1367 experimental housing of sheep in close confinement alterations in ingestive behaviour, activity, 1368 1369 depression of circulating cortisol, a blunting of the circadian rhythm for behaviour and cortisol



secretion, a reduced attention to environmental features and an increase in stereotypic behaviours (also
see below) have been reported (Done-Currie et al., 1984; Fordham et al., 1991; Tobler et al., 1991).

1372 With the exception of the early establishment of ewe-lamb contact sheep do not often engage in social 1373 grooming or licking, and even between ewes and lambs this is relatively infrequent after the first 4 1374 hours after birth. Affiliative social contacts are generally subtle and expressed as close contacts and 1375 lying preferences rather than overt social interactions. Likewise, negative social interactions, in a natural grazing environment, are mainly subtle eye contacts, intentional movements and displacements 1376 1377 (such as resting the chin on the back, or nudging with the front leg) rather than overt aggression. However, more aggressive interactions can occur, either between entire males or when competition for 1378 1379 resources occurs, and these can involve butting, kicking, pushing, chasing and persistent displacements. For subordinate animals, this may result in frequent displacements from accessing 1380 1381 feed, so leading to poor growth or weight gain, and in pasture situations may mean that subordinates 1382 can only access less preferred grazing that may be more likely to be contaminated with parasites. 1383 Subordinates may also be displaced from preferred lying areas (Sherwin & Johnson 1987; Deag 1996) 1384 and, where there is limited shade or shelter, may experience greater thermal challenges than more 1385 dominant animals. Subordinate animals are generally at the back of any movement order (Lynch & 1386 Alexander 1973), which during management gathers, means these animals are more likely to 1387 experience human and sheep dog close contacts.

1388 Factors disposing to an increase in social tension and negative welfare consequences for sheep 1389 particularly include housing at high stocking density and when resources (access to food, lying areas 1390 or shade and shelter) are restricted (e.g. Bøe et al., 2006). Housing at densities of 1 or $1.5m^2$ in 1391 comparison to 3 m² results in increases in both overtly negative social interactions (Caroprese et al., 1392 2009) and more subtle social interactions (such as nose-to nose contacts or nudging, Averos et al., 1393 2014a:), and in decreased activity, increased time feeding and reduced resting (Caroprese et al., 2009; 1394 Averos et al., 2014a). Re-grouping of animals into new social groups may also result in an increase in 1395 aggression and negative social interactions, particularly if space is limited. Sheep maintain social 1396 cohesion through olfactory cues and visual assessments (Arnold, 1975). When placed in the same 1397 enclosure sheep of the same breed but unfamiliar to one another sheep will initially remain segregated 1398 but become integrated into a single flock after a period of time (Lynch & Alexander 1973; Arnold & 1399 Pahl 1974). However, sheep of different breeds, even after being maintained in the same environment 1400 for a number of months, do not integrate (Winfield & Mullaney 1973; Arnold & Pahl 1974; Shillito-1401 Walser & Hague 1981; Dwyer & Lawrence 1999). If space is limited sheep may be forced into close 1402 proximity with unfamiliar animals (Averos et al., 2014b) resulting in fearful responses and aggressive 1403 social contacts.

1404 Other behaviours: Animals are strongly motivated to perform particular behaviour patterns. In some 1405 circumstances, the inability to perform such behaviour patterns may cause distress and lead to the 1406 development of damaging behaviours. Stereotypic, or repetitive, functionless behaviours, are seen less 1407 frequently in ruminants, and sheep in particular, than other species (Houpt 1987; Lawrence & Rushen 1408 1993). This may be due to the lower frequency with which sheep are kept in the type of housing that 1409 appears to elicit stereotypy. Individually-housed sheep, for experimental purposes, have, however, 1410 been shown to demonstrate stereotypical oral behaviours, such as mouthing bars, chewing slats or 1411 chains, rattling or chewing buckets; biting and chewing pen fixtures, mandibulation (licking lips and mouthing air), and repetitive licking (Lynch & Alexander 1973; Done-Currie et al 1984; Marsden & 1412 1413 Wood-Gush 1986a, b; Fordham et al 1991; Cooper et al 1994; 1995; Cooper & Jackson 1996; 1414 Yurtman et al 2002). Indoor housed ewes in groups have also been reported to show stereotypic 1415 licking, star-gazing (arching the head and neck over the back), and floor kicking (Averos et al., 2014a) 1416 although not apparently related to stocking density. Locomotor stereotypies have also been reported 1417 including rearing against the pen, repetitive butting, star-gazing, leaping vertically up and down, weaving and route-tracing (Done-Currie et al 1984; Marsden & Wood-Gush 1986). These studies 1418 1419 suggest that sheep do perform stereotypies, although they may not be as frequent as in other species.



Feed restriction increases the frequency of abnormal oral behaviours (Done-Currie et al 1984; 1420 Marsden & Wood-Gush 1986a; Cooper et al 1994; Yurtman et al 2002). Providing hay or increased 1421 1422 fibre in the diet reduce oral stereotypy (Done-Currie et al 1984; Cooper et al 1995), and increase lying and rumination (Cooper & Jackson 1996) although not in all studies (Yurtman et al 2002). Sheep also 1423 1424 show other forms of abnormal oral behaviours including wool-biting or pulling (generally nibbling, 1425 biting or chewing behaviours directed at the wool of another ewes) and redirected sucking. Wool-1426 pulling occurs exclusively in indoor-housed sheep within restrictive enclosures (although there may 1427 also be a component of dietary deficiency, Fraser & Broom 1990), and disappear when the sheep are 1428 turned out. Wool-pulling is generally performed by the most dominant sheep on subordinates (Fraser 1429 & Broom 1990; Lynch et al 1992), is most frequent at high stocking density and eliminated by 1430 increasing space per animal (Fraser & Broom 1990). Redirected sucking occurs in artificially reared lambs where lambs suck the navels and scrotums of other lambs (Stephens & Baldwin 1971). This can 1431 1432 persist until weaning, and seems to occur most frequently in lambs that have been disturbed during 1433 feeding. Lambs separated from their dams for 48 hours in the first few days of birth, before being 1434 raised by their dams, also show a propensity to re-directed sucking even at 2 months of age (Markowitz et al 1998), Some lambs also chew and suck bedding, and stone sucking (pica) occurs in 1435 1436 early-weaned lambs (Jagush et al 1977).

1437 Human-animal relationship: The quality of the human-animal relationship can be one of the most important factors in determining the welfare of an animal. The nature and frequency of this 1438 1439 relationship can vary markedly in different sheep farming systems and the descriptors given above 1440 partially characterise sheep farming systems on the basis of human contacts. These range from daily 1441 close physical contact (shepherding, intensive dairy) to infrequent visual contacts (extensive and very 1442 extensive). The quality of the human-animal interaction, therefore, is composed of both the behaviour 1443 of the human when in contact with the sheep (and hence the amount of fear that the sheep may 1444 experience) and the knowledge and skills of the stockperson in recognising animal needs and 1445 managing the sheep to achieve those, whether in direct contact with the sheep or not. The term 1446 'stockmanship', therefore, covers the way that animals are handled, the quality of their daily 1447 management and health care, and how well problems other than disease are recognised and solved 1448 (Waiblinger and Spoolder, 2007). At least three factors underlie individual differences in the quality of 1449 stockmanship: personality, attitude and behaviour (Hemsworth and Coleman, 1988; Jones, 1996). 1450 Personality, which can be defined as a person's unique combination of traits that affects how he/she 1451 interacts with the environment, is relatively stable over time. Attitudes (including those towards 1452 animals) are learnt and can be modified through experience; they are often seen as the most important 1453 factor explaining how a person interacts with social objects, including animals (Waiblinger and Spoolder, 2007). 1454

1455 The welfare consequence of a poor human relationship with sheep is chiefly excessive fear when 1456 humans are present (Duncan, 1990; Jones, 1997). Not surprisingly, the problem is exacerbated by 1457 exposure to rough, aversive and/or unpredictable handling. Many human-animal interactions in current sheep farming practice are frightening to the sheep; these include restraint, shearing, veterinary 1458 1459 treatment etc., while few, other than feeding, are positively reinforcing. In some sheep farming systems the infrequency of human contact provide very reduced opportunities for sheep to habituate to 1460 1461 people. Chronic fear of humans is a major welfare problem that can lead to handling difficulties, 1462 injury, and stress as well as impaired growth, reproductive performance and product quality 1463 (Hemsworth and Coleman, 1988; Jones, 1997). Conversely, the regular experience of positive humananimal interactions can decrease the animals' general level of stress (Seabrook and Bartle, 1992) and 1464 enhance reproductive performance (Waiblinger et al., 2006), and the presence of a familiar person can 1465 calm the animal in potentially aversive situations (Waiblinger et al., 2006). Regular gentle handling 1466 1467 reduces stress and fear of humans in sheep (Hemsworth and Coleman, 1988; Jones, 1996) but is often 1468 not feasible in modern farming. In systems where the sheep have daily physical contact with humans 1469 an absence of any fear is an important part of sheep welfare and animals that are willing to approach 1470 the human voluntarily should be encouraged. For more extensive systems this may not be appropriate 1471 or desirable, for example if sheep may also encounter other humans in open grazing areas, although 1472 the ability of the stockperson to approach close enough to properly inspect the sheep is important.



1473 Despite what is often believed, sheep have an excellent memory for place and can rapidly learn to 1474 associate place with particular aversive experiences and can retain this information for up to a year 1475 (Hutson 1985). Sheep are also able to discriminate between human handlers on the basis of their previous experience of pleasant or unpleasant treatment from the handler (Fell & Shutt 1989; Boivin et 1476 1477 al 1997), and retain memory for individual recognition for at least 2 years (Kendrick, 2008). Recent 1478 evidence suggests that sheep can discriminate individual handlers when handled gently, but tend to 1479 generalise responses to all humans when handled poorly (Destrez et al., 2013a). Together, these data 1480 suggest that sheep are capable of retaining memories of poor handling and are likely to be more 1481 reactive to humans when they have been poorly handled in the past, although there is some 1482 preliminary evidence that infrequently handled sheep show similar avoidance of humans to sheep that 1483 have experience of poor handling (Richmond et al., 2013).

1484 Movement of sheep for handling is usually brought about by the use of fear-evoking stimuli (Gonyou 1485 2000: Hutson 2000) and handling procedures are often aversive. Sheep movement is often achieved by 1486 the use of dogs, in concert with other frightening stimuli, to elicit a flight response. As animals move towards the place of treatment, particularly if they already associate that place with negative 1487 1488 experiences (Rushen 1990; 1996), the effectiveness of fear stimuli in forcing movement declines as 1489 the competing aversion of the place increases (Hutson 2000). Use of greater fear or force causes 1490 behaviours such as freezing, fleeing, baulking, sitting, turning, reversing and jumping or escape attempts. Plasma cortisol in moved sheep, albeit at a slaughterhouse, was influenced by the intensity of 1491 1492 dog use to bring about movement, and the frequency of human touches, pushing and whistling 1493 (Hemsworth et al., 2011). The amount of distress that sheep suffer during movement and handling is, 1494 therefore, likely to be affected by the quality of the stockperson working with the sheep (reviewed by 1495 Rushen & de Passillé 1992; Hemsworth & Coleman 1998; Hutson 2000). The learning abilities of 1496 sheep suggest this may be so even if the animals are handled infrequently.

1497 In many farm systems dogs are used to move sheep, therefore it is also pertinent to consider the 1498 influence of dogs on sheep welfare as well as stockpeople. It should be noted, however, that in some 1499 systems guardian dogs are used, which live with and are 'bonded' to the flock from a young age, to 1500 protect sheep from predation thus interactions with dogs should not always be considered negative for 1501 all systems. However, the presence of a dog, or recorded dog barking, is often used as a stressor in experimental studies and causes elevated plasma cortisol, ACTH and heart rates, above those seen on 1502 1503 sudden exposure to humans and noise (Harlow et al., 1987; Baldock and Sibley, 1990; Cook, 1996; Komesaroff et al., 1998). Dogs also elicit greater aversive responses than unfamiliar humans in a 1504 1505 variety of experimental testing situations (e.g. Beausoleil et al., 2012). In on farm or slaughthouse 1506 situations, exposure to dogs used for movement, and the intensity of that use, influences the cortisol 1507 response of handled animals (Terlouw et al., 2008; Hemsworth et al., 2011). Vigorous movement by dogs and aggressive behaviour (biting) by the dog also caused elevated plasma cortisol and reduced 1508 1509 ovulation, particularly in young ewes (Kilgour and de Langen, 1970). Thus exposure to dogs and the 1510 behaviour of those dogs are important considerations in the assessment of stockperson behaviour.

1511 An inability to understand animal needs (e.g. through poor training, lack of empathy or incompetence), 1512 infrequent inspection to assess whether animal need are being met, inspections where animals cannot 1513 be properly observed or too many animals per stockworker can all lead to poor management decisions 1514 that may impact on sheep welfare. This poor decision making can influence all aspects of welfare (e.g. provision of supplementary feed affecting good feeding; decisions about provision of shelter or 1515 1516 housing affecting good environment; decisions about prophylactic treatment or recognition of diseases 1517 states affecting good health) so will not be discussed in detail here. In a study of UK hill sheep farmers 1518 and farm management nearly half of all farmers (42%) thought it acceptable to allow their dogs to bite 1519 the sheep (Dwyer, 2009). As 90% of all farmers trained their own dogs, this attitude may influence the 1520 likelihood of exposure of sheep to dog bites. The same survey demonstrated that only 5% of farmers believed that the sheep were afraid of their dogs, suggesting a widespread lack of understanding of 1521 1522 some aspects of sheep behaviour or needs.



General fear: Fear is an aversive emotional state and, although fear behaviour can be adaptive in ideal 1523 1524 circumstances, its sudden, intense or prolonged elicitation (and the consequences thereof) is a major 1525 welfare problem (Jones, 1997; Jones, 1998; Faure and Jones, 2004). Fear and anxiety are two emotional states induced by the perception of a danger or a potential danger, respectively, that threaten 1526 the integrity of the animal (Jones, 1987; Boissy, 1995). Fear and anxiety both involve physiological 1527 1528 and behavioural changes that prepare the animal to cope with the danger. Although fear and anxiety 1529 have not always been clearly differentiated, fear can be operationally defined as states of apprehension 1530 focusing on isolated and recognisable dangers while anxieties are diffuse states of tension that magnify the illusion of unseen dangers (Rowan, 1988). As a prey animal a sheep is generally cautious of 1531 1532 novelty and may experience short-term fear or anxiety regularly in response to many acute stressors. 1533 These behaviours may well be adaptive, promoting survival especially in outdoor managed animals, 1534 and are not generally considered a welfare concern. General fear becomes a problem particularly when animals encounter new or unexpected stimuli, (e.g. a sudden noise or movement, an unfamiliar 1535 1536 animal), or situations, e.g. a new housing facility. These may become more serious if fear of, for example, novel foods, leads to inanition and weight loss or failure to grow. In addition, excessive fear 1537 1538 of humans or dogs can lead to short term issues with handling sheep involving escape behaviours, and risk of injury through bunching, smothering and collisions (as covered above). However, sheep may 1539 1540 also be in a constant heightened state of chronic fear, such that it impinges on their ability to feed, 1541 reproduce or rest adequately. This state can occur when animals are exposed to multiple concurrent or 1542 consecutive stressors and a high degree of unpredictability when, in addition to increased expression 1543 of fear, sheep also show depressed leukocyte concentrations, heart rate and circulating cortisol 1544 indicative of chronic stress (Destrez et al., 2013b). Chronic stress will also inhibit the normal secretion 1545 of luteinising hormone and interfere with reproductive behaviours (Pierce et al., 2008).

1546 For intensively managed animals the most likely sources of chronic stress and increased fearfulness 1547 are through interactions with conspecifics (as discussed above in social behaviour), either through the 1548 presence of dominant individuals or high stocking density leading to constantly disrupted behaviour, 1549 or through fear of humans (also discussed above). Other sources of chronic stress may be mediated 1550 through various unpredictable or uncontrollable environmental challenges as covered above. Sheep 1551 may also experience chronic stress and increased fearfulness when moved between environments, 1552 particularly movement indoors from pasture. This is likely to be a combination of increased social interactions and the novelty of a new environment and probably new foods. Frequent changes in 1553 environment or movement to feed lots from pasture ar associated with increased locomotor activity 1554 1555 (Sevi et al., 2001; Fell et al., 1991). However, moving sheep indoors from pasture reportedly causes 1556 inactivity (Casamassima et al 2001), raised plasma cortisol that takes several weeks to normalise (McNatty & Young 1973; Pearson & Mellor 1976), and a reduction in circadian rhythm (Tobler et al., 1557 1558 1991).

For extensively managed animals, particularly in regions with high predator density where domestic 1559 sheep can form a substantial proportion of wild carnivore diets (e.g. 64% of lynx kills in Norway 1560 during the summer; Gervasi et al., 2014), this may be a source of chronic stress. In wild populations, 1561 high predator density and reintroduction of predators causes increased vigilance in elk and deer, 1562 reduces foraging behaviour and avoidance of areas of high risk resulting in reduced diet quality 1563 1564 (Altendorf et al., 2001; Laundre et al., 2001; Hernandez & Laundre, 2005). These so called 1565 'landscapes of fear' have also been shown to operate in free-ranging domestic goats having similar 1566 impacts on foraging behaviour and habitat use as seen in wild ungulates (Shrader et al., 2008). 1567 Anecdotal evidence (reported in van Liere et al., 2013) from farmers where fenced sheep populations 1568 have experienced wolf attacks suggest that behavioural changes and avoidance of areas where attacks 1569 took place occur here also. Wild sheep use environmental features to evade predators, making use of 1570 the more rocky and inaccessible parts of their home range (escape terrain) where they can more 1571 successfully avoid predator attacks (reviewed by Dwyer, 2004). Domestic sheep are kept in a variety of different outdoor environments ranging from small, relatively feature-less fenced paddocks to open 1572 1573 range. The physical environment has been shown to influence sheep behaviour as the frequency of 1574 alarm behaviours in Merinos decreased in more complex physical environments (Stolba et al 1990), 1575 presumably as the sheep perceived an open, barren paddock as more threatening.



1576 Fear has a strong genetic component and some breeds or individuals within breeds are likely to be more easily frightened than others. Breed influences on fearfulness have been investigated by tests 1577 1578 measuring sheep responses to surprise effects, the presence of a human or novel object, exposure to an open-field or an unfamiliar environment (Romeyer & Bouissou 1992; Boissy et al., 2005), and feeding 1579 behaviour in the presence of a human intruder (Le Neindre et al. 1993; Lankin 1997). Taken together 1580 1581 these data suggest that less selected and specialised breeds of sheep (e.g. Romanov, Karakul) are more 1582 fearful than more specialised breeds (e.g. Ile-de-France, Merino, East Friesian). Fearfulness was 1583 shown by a higher incidence of withdrawal from humans, immobilisations, low pitched bleats, escape attempts and unwillingness to interact with novel objects. In other studies, Scottish Blackface lambs 1584 1585 are found to have higher heart rates and plasma cortisol following an open-field test than lambs of a 1586 more highly selected meat breed, the Texel (Goddard et al. 2000).

1587

3.1.3. Literature review

1588 1589

1590 The mapping of the available literature allowed identifying and mapping 679 citations relevant to 1591 sheep welfare. Those citations were mapped according to the study population, 8 main welfare 1592 determinants (management, environment, genetics, nutrition/feeding/watering, behaviour, health, 1593 housing, handler traits/human-animal bond) and outcomes, following the structure of the conceptual model developed by the EFSA WG. Such mapping supported the WG in identifying gaps of 1594 1595 knowledge and data that further led to seeking for experts' knowledge, as well as to identify areas where a systematic literature process could be performed. The scoping exercise identified minimal 1596 1597 literature relevant to establishing a clear relationship between the risk factors and welfare 1598 consequences, except for lameness.

1599

1600 As follow-up to the mapping, a systematic review was therefore performed on the effect of management system on lameness in sheep raised for the production of meat, milk, or wool in Europe 1601 1602 (O'Connor et al, in press). Lameness included footrot and other lameness related conditions such as inter-digital dermatitis (IDD), measured only during non out-break periods. Information sources 1603 1604 included both observational and experimental studies. From an initial scrutiny of 21 full-text papers, only six proved to be relevant to the review and suitable for the final analysis. These papers allowed 1605 1606 an evaluation of the effect of two aspects of management systems; housing vs grazing, and degree of 1607 stocking density.

1608

1609 The six papers used in the evaluation reported either prevalence ratios, odds ratios, or rate ratios. The 1610 log of the measure of association and standard error used for graphing were back calculated from the 1611 extracted point estimates and 95% confidence intervals using RevMan (RevMan, 2012). When authors 1612 conducted a multivariable analysis the adjusted measure of association was reported in preference to 1613 the unadjusted. However when only an unadjusted estimate was available, this was extracted, reported 1614 and used in any analyses.

A forest plot was created to display the data for both exposure variables. Variables that were related to management system (pasture access) were grouped together. As the exposure categories were not truly equivalent across the studies and some animals were used for multiple measures, a summary effect size was not calculated. It was not possible to conduct statistical tests to assess if clinical or methodological factors might be associated with heterogeneity because insufficient independent studies were available.

1621 The results for studies that assessed exposure to pasture and lameness are reported in Figure 5. 1622 Overall, the studies suggest either no association or an increased lameness in animals that spend more 1623 time indoors. The studies that report odds ratios show stronger associations based on the point 1624 estimates. However this is potentially misleading, as all but one study report a confidence interval that 1625 includes one. Also the odds ratio is always further from the null than the risk ratio and the difference



between the risk (prevalence) ratio and odds ratio is larger when the disease is common as occurred inmany of these studies.

1628 The results for studies that assessed stocking density and lameness are reported in Figure 6. Although 1629 few studies have evaluated this outcome, the finding was reasonably consistent that higher stocking 1630 density was associated with more lameness.

1631 Figure 5a-c: Forest plots of association between different measures of lameness and variables that

1632 describe access to pasture. All data are organized such that the numerator of the association represents

1633 the animals housed or housed more frequently compared to the denominator which refers to animals

1634 with more access to pasture (less housing). A ratio greater than one suggests the numerator is a risk

1635 factor.

			Risk Ratio		Risk	Ratio	
Study or Subgroup	log[Risk Ratio]	SE Weight	IV, Random, 95% CI		IV, Rando	om, 95% Cl	
Kaler -Lameness	0.1133	0.1407	1.12 [0.85, 1.48]		-	++	
Kaler-Footrot	-0.0101	0.1625	0.99 [0.72, 1.36]			-	
Kaler-IDD	-0.0619	0.0823	0.94 [0.80, 1.10]		-	╋	
Kaler2-Footrot	0.2927	0.1442	1.34 [1.01, 1.78]				
Kaler2-IDD	0.2546	0.1248	1.29 [1.01, 1.65]				
Kaler2-Lame	-0.1054	0.073	0.90 [0.78, 1.04]		-	H	
				0.2 Grazing ir	0.5 Icreases risk	1 2 Housing in	5 icreases risk

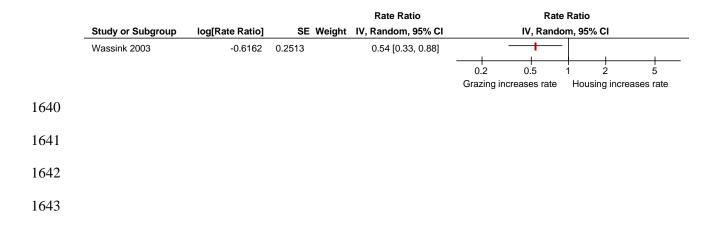
1636

1637

			Odds Ratio			Od	ds Rati	0	
Study or Subgroup	log[Odds Ratio]	SE	Weight IV, Random, 95% Cl		IV	, Ran	dom, 95	5% CI	
Gelasakis - Lameness	0.5	0.32	1.65 [0.88, 3.09]					-	
Gelasakis-Lame Severity	0.62	0.62	1.86 [0.55, 6.27]					- 1-	
Green 2004	1.7084	0.4124	5.52 [2.46, 12.39]						 \rightarrow
Wassink-IDD ewe 04	0.8242	0.5881	2.28 [0.72, 7.22]			-			
Wassnick-IDD lambs 04	0.7031	0.5785	2.02 [0.65, 6.28]					- 1	
				0.2	0.	5	1	2	 5

1638

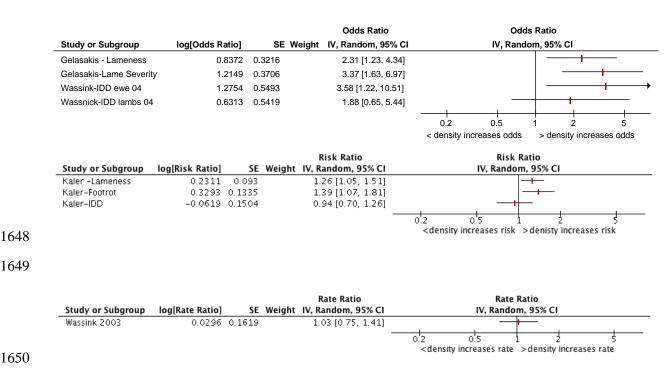
1639



Grazing increases odds Housing increases odds

Figure 6a-c: Forest plots of association between different measures of lameness and variables that describe stocking density. All data are organized such that the numerator of the association

- 1646 represents the high density compared to the denominator which refers to animals with lower
- 1647 density. A ratio greater than one suggests the numerator is a risk factor.



- 1651
- 1652 1653

3.1.4. Expert's knowledge elicitation (online survey and technical meeting with experts): main welfare consequences and risk factors for sheep welfare

The survey of experts was important to inform the scoping exercise of this opinion. However, the sample of experts was not random, neither by management system, country, or background (academia, organisations, and practitioners). Comparative evaluations therefore should not be used to conclude demonstration of differences in the described systems, since they only reflect differences according to the judgement of responding experts.

1659 Complete replies were received from 163 responders. The overall results from the analysis of the online survey are reported in Appendix 5. The results of the survey only identify 2 predominant mixed 1660 1661 farming systems which were already included in the systems described by the EFSA WG, and which 1662 corresponded to combinations of intensive and extensive, and semi intensive and extensive systems. 1663 The expert group agreed that the consequence characterization (factor identification + welfare 1664 consequences) for each individual management system would apply to the period when sheep were in 1665 that system within a mixed system. Additionally some interactions would occur and also the transition 1666 period was considered very critical. Concerns were raised about additional hazards associated with transportation or locomotion between systems, about the sudden change in environment and feeding 1667 1668 and about the challenges of genetic suitability to cope with contrasting environments. However, the 1669 welfare consequences associated with transportation are not covered in this opinion (see previous 1670 scientific opinion of EFSA, 2012 for details about sheep transport).

1671 The expert elicitation process allowed identification, according to the experience of the experts, of the

1672 main welfare consequences for ewes and lambs in the different management systems, as well as the

1673 risk factors giving rise to these welfare problems and the exposure assessment for different systems.



- 1674 The most important welfare consequences within each management system were identified using a 1675 calculated impact score. This was achieved in 2 steps:
- The raw impact score was calculated by multiplying the prevalence and severity ratings, standardised between 0 and 1. The ratings were (a) the affected population proportion (prevalence percentages were converted to a score between 0 and 1), and (b) the severity classification (the 4 classes: low, medium, high and very high were assigned ordinal values of 0, 0.33, 0.66, 1).
- 1681 2. In a second step the degree of uncertainty was included in the impact score. The prevalence rating was assigned a weight according to the probability interval corresponding to the uncertainty rating. 1682 Thus the uncertainty rating (Low +/-12.5%; Medium +/-25%; High +/-50%) was translated into the 1683 accountable probability mass of L: 2*0.125, M: 2*0.25, H: 2*0.5 and the corresponding rating 1684 weighed with the respective likelihood of observing any particular value. This uncertainty 1685 corrected prevalence value was multiplied by the severity rating to give an uncertainty corrected 1686 1687 impact score: 1688
- Uncertainty corrected impact score = (severity rating) * (prevalence rating)/(accountable probability mass)
 = (severity rating) * (prevalence rating)/(2*0.125*{L=1; M=2;H=4}).
- For example, a welfare consequence with a prevalence of 30%, medium uncertainty (+/- 25%) and a medium severity (2) will have a raw impact score of 0.3 * 0.66 = 0.198; and an uncertainty corrected impact score of (0.66*0.3)/(2*0.125*2)=0.396.
- For sensitivity evaluation three different methods of data aggregation were applied and the resulting ranking of consequences provided: (i) average of raw impact score values, (ii) median of raw impact score values and (iii) average of uncertainty corrected impact score values are presented in the appendix 5, with results of the third approach summarised in the following main text.
- Figure 7 shows for ewes, the 3 highest scored consequences in each management system plus the ones that could not be excluded as being clearly different from the top 3 (see score diagrams in Appendix 5). Table XX shows in addition for ewes in each management system the next highest scored welfare consequences.
- 1705 1706

1695

1680

SE EX VE Lameness Mastitis Prolonged hunger Pain Prolonged thirst SKin disorders Mastitis Resting problems Mastitis Restriction of movement Respiratory disorders



- 1709 Figure 7: Main welfare consequences identified for ewes, according to the online survey, for the management 1710 systems represented by different boxes (SH: shepherding; IN: Intensive; SI: Semi-intensive; SE: Semi-extensive; EX: Extensive; VE: Very extensive; see Table 5 and Appendix 2 for definition). Consequences ranking highest 1711 1712 across the management systems (bold text) are overlapped by multiple boxes. The data are equivalent to the 1713 black cells in Table 7 (ewes) for each management system reflecting three welfare consequences with the highest 1714 impact scores supplemented with additional consequences that could not be excluded as being clearly different 1715 from the top 3.
- 1716

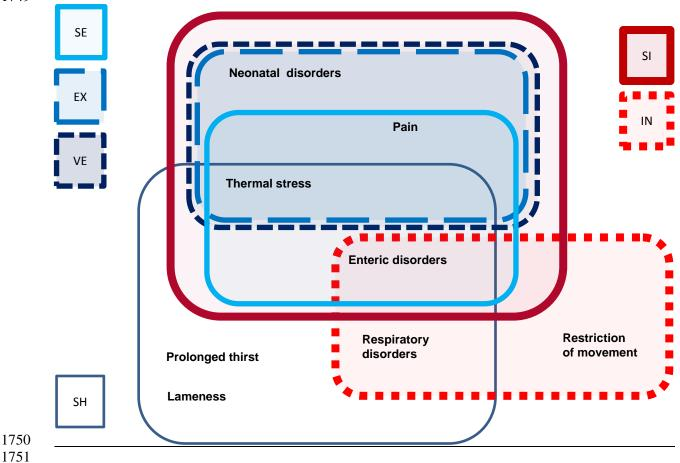
1717 Table 7: Main welfare consequences identified for ewes by management system according to the online survey. 1718 The cells of the table are coloured for consequences with highest uncertainty corrected impact score: Black cells 1719 (black + grey cells) identify per management system those three (five) consequences with the highest impact 1720 scores plus the ones that could not be excluded as being clearly different from the top 3 (5) (SH: shepherding; IN: Intensive; SI: Semi-intensive; SE: Semi-extensive; EX: Extensive; VE: Very extensive; see Table 6 for

- 1721
- 1722 definition). 1723

Consequences SH IN SI SE EX VE Good Feeding: **Prolonged hunger Prolonged thirst** Good housing and environment: **Thermal stress Restriction of movement Resting problems** Good health Mastitis Lameness **Gastro-enteric disorders** Skin disorders **Respiratory disorders Reproductive disorders** Pain Appropriate behaviour: **Chronic fear**



- Figure 8 shows for lambs, the 3 highest scored consequences in each management system plus the ones that could not be excluded as being clearly different from the top 3 (see score diagrams in Appendix 5). Table 8 shows in addition for lambs in each management system the next highest scored welfare consequences.
- 1748
- 1749





- Figure 8: Main welfare consequences identified for lambs, according to the online survey, for the management systems represented by different boxes (SH: shepherding; IN: Intensive; SI: Semi-intensive; SE: Semi-extensive; EX: Extensive; VE: Very extensive; see Table 5 and Appendix 2 for definition). Consequences ranking highest across the management systems (bold text) are overlapped by multiple boxes. The data are equivalent to the black cells in Table 8 (lambs) for each management system reflecting three welfare consequences with the highest impact scores supplemented with additional consequences that could not be excluded as being clearly different from the top 3.
- 1759

Table 8: Main welfare consequences identified for lambs by management system according to the online survey. The cells of the table are coloured for consequences with highest uncertainty corrected impact score: Black cells (black+grey cells) identify per management system those three (five) consequences with the highest impact scores plus the ones that could not be excluded as being clearly different from the top 3 (5). (SH: shepherding;

- 1764 IN: Intensive; SI: Semi-intensive; SE: Semi-extensive; EX: Extensive; VE: Very extensive; see Table 6 for
- 1765 definition).
- 1766

Consequences	SH	IN	SI	SE	EX	VE
Good Feeding:						
Prolonged hunger						
Prolonged thirst						
Good housing and environment:						
Thermal stress						
Restriction of movement						
Resting problems						
Good health						
Lameness						
Gastro-enteric disorders						
Skin disorders						
Respiratory disorders						
Neonatal disorders						
Pain						
Appropriate behaviour:						
Chronic fear						

1767

3.1.4.2. Description of welfare consequences and risk factors among the different management systems

1770 The major welfare consequences summarised in this section are derived from Tables 7 and 8, and are 1771 linked to the principal risk factors presented in Table 9-20.

- 1772
- 1773 <u>Ewes</u>

As shown in table 7, prolonged hunger was considered to be a major animal welfare consequence for ewes kept under extensive and very extensive systems. No risk factor was identified by the respondents but the WG inferred that lack of availability of pasture / appropriate grazing land was the

1777 main risk factor.

Prolonged thirst was judged a major welfare consequence in shepherding, with hot and dry summer and lack of access to water as the risk factors.

- 1780 Thermal stress was considered to be major welfare consequences in all the management systems. The
- 1781 most common risk factors were judged to be lack of shade, shelter or bedding, extreme climate and
- 1782 winter shearing for ewes kept under extensive systems, and stocking density (overcrowding),
- inappropriate housing (microenvironment & ventilation) conditions and delayed shearing for ewes
- kept under intensive systems.



- 1785 Resting problems were considered to be a major welfare consequence in semi intensive systems. The risk factors were inadequate space available when housed as well as the floor and bedding quality. 1786
- 1787 Furthermore, restriction of movement was judged as a major welfare consequence in intensive 1788 systems.
- Lameness was considered to be major welfare consequences in all the management systems, except 1789 1790 very extensive. Improper hoof care was identified as the risk factor for lameness common to the 1791 management systems. Inappropriate nutrition and soil conditions were considered to be risk factors for 1792 ewes kept under intensive as well as extensive systems. Poor biosecurity was considered to be a risk 1793 factor associated with shepherding, semi-intensive and semi-extensive systems, whereas poor flooring 1794 conditions was considered to be a risk factor for ewes kept under intensive system.
- 1795 Mastitis was reported as an important welfare consequence in all management systems, except in 1796 semi-extensive and very extensive systems. The reason for this is because mastitis is more frequent in 1797 sheep maintained for milk purposes, and these animals are not managed in very extensive conditions. 1798 Teat lesions and inappropriate management of the ewes in the drying off period were considered to be 1799 the major risk factors for ewes kept for all production purposes, and poor udder hygiene in 1800 shepherding, intensive and semi-intensive. The risk factors for ewes kept for milk production under shepherding, intensive and semi-intensive systems were considered to be poor udder hygiene, 1801 1802 inappropriate milking procedures, poor udder confirmation in relation to milking by machine and 1803 maintenance of the milking systems. For ewes kept under more extensive systems and never milked 1804 the consequence of mastitis may not be detected or underestimated.
- 1805 Gastro-enteric disorders were considered important in semi-extensive and semi-intensive management 1806 systems, while skin disorders were only highlighted for semi-extensive. Parasites causing gastroenteric and skin disorders are present in pasture. Therefore, lower stocking density in extensive 1807 1808 systems reduces level of challenge whilst intensive management systems allow a closer and permanent supervision of the animals. The main risk factors causing gastro-enteric disorders were considered to 1809 1810 be poor grazing management, antihelminthic resistant parasites and chronic diseases (e.g. pTB).
- 1811 Improper feeding (transition and excess of proteins) was also reported as a main factor in semi-
- 1812 intensive systems. The main factors provoking skin disorders were considered to be poor biosecurity 1813 (introduction and transmission of ectoparasites), lack of preventive measures (eg dipping), and
- 1814 micronutrient deficiency.
- 1815 Reproductive disorders was judged as a major consequence for ewes kept under S and the risk factors 1816 were poor lambing intervention, nutrition (toxaemia, hypocalcaemia) and high pathogen load.
- Respiratory disorder was considered as a major welfare consequence in intensive and extensive 1817
- 1818 management systems. For ewes kept in intensive system, the risk factors were poor air quality (micro-1819 environment, ventilation, stocking density, ammonia level) and increased exposure to pathogens (poor 1820 hygiene, resistant pathogen strains).
- Pain was judged a serious animal welfare consequence for ewes kept under very extensive systems 1821 1822 and the risk factors were tail docking and ear tagging / notching.
- Chronic fear (fearfulness due to e.g. predation, poor handling, disturbed social behaviour) was 1823 1824 reported to be an animal welfare consequence in ewes kept under very extensive systems only and the 1825 risk factors were lack of exposure and acclimation to perceived threats, e.g. human handling) and predation.
- 1826
- 1827
- 1828 Lambs

1829 Prolonged thirst was considered to be a serious welfare consequence for lambs kept under shepherding only and the risk factors were hot and dry summer, lack of access to water and reduced suckling 1830 opportunities. 1831

1832 Thermal stress was reported to be common welfare consequence for lambs kept under all the management systems. The risk factors for lambs kept under SH, SE, E & VE systems were lack of 1833 1834 shade, shelter or bedding, extreme climate, feed quality and quantity during cold weather and genotype unable to cope with heat. The risk factors for lambs kept in I and SI systems were 1835 1836 inappropriate housing (micro-environment, ventilation), stocking density (overcrowding), extreme 1837 climate and lack of shade / shelter when outdoors.



1838 Restricted movement was judged to be a major problem only in intensive management systems and
1839 the main risk factors causing this consequence were increased stocking density and poor housing
1840 conditions (e.g flooring).

1841 Gastro-enteric disorders were also considered to be a major welfare consequence in all management
 1842 systems and the risk factors were reduced immune competence, increased exposure to pathogens and
 1843 malnutrition or unbalanced diet.

Respiratory disorders were considered to be a serious welfare consequence for lambs kept in all systems where lambs are housed for some period of time. The risk factors were poor air quality (microenvironment, ventilation, stocking density, ammonia level), increased exposure to pathogen (poor hygiene, resistant pathogen strains) and reduced immune competence (inadequate colostrums, vaccination and anti-parasitics).

Neonatal disorders were judged to be a major welfare consequence for lambs kept under all management systems, except shepherding. The risk factors were lack of shelter (exposure to rain and wind) and deficiency of ewe nutrition during pregnancy and dystocia. They were not reported as a major problem in shepherding, due to the closer presence of the stockperson in this management system, allowing intervention during lambing if necessary.

Pain was reported to be a major welfare consequence for lambs kept under all the management systems, except shepherding, where the number of respondents was low. The risk factors were castration, tail docking and ear tagging / notching.

1857 Chronic fear (fearfulness due to e.g. predation, poor handling, disturbed social behaviour) was 1858 reported to be an animal welfare consequence in lambs kept under extensive and very extensive 1859 systems only and the risk factors were presence of dogs and predators.

1860

18613.1.4.3.Main welfare consequences and risk factors within management systems and production1862purposes for ewes

The ranking of the welfare consequences for each management system from the online survey has been analysed using the average impact score corrected by uncertainty rating (see the analysis of results from the online survey in appendix 5). The welfare consequences per production purpose are described only in the management systems with sufficient number of respondents of different production purpose.

1868

Table 9. The main welfare consequences, ranked by the uncertainty corrected impact score, and theirassociated risk factors for ewes kept under shepherding, based on the expert opinion.

1871	
------	--

EWES - SHE	EWES - SHEPERDING					
Average uncertainty corrected impact score	Welfare consequence	Risk factors leading to the welfare consequence				
> 0.05	Thermal stress	Lack of shade/ shelter/bedding Extreme climate				
	Prolonged thirst	Hot and Dry Summer Lack of access to water				
	Mastitis (genotype susceptibility)	<u>All production purposes</u> Poor udder hygiene (related to flooring, resting) Teat lesions Inappropriate management of the ewes at drying-off				



		<u>Sheep for milk</u> Poor udder hygiene (related to milking)
0.03-0.05		Inappropriate milking procedure Udder conformation in relation to machine milking
		Maintenance of milking system
	Lameness	Pasture conditions (rough vegetation and wet and stony
		soil)
		Poor biosecurity (introduction of contaminated animals)
		Improper hoof care (lack or incorrect treatment when
		needed)
	Reproductive disorders	Poor lambing intervention
	(including dystocia and	Nutrition (toxaemia, hypocalcaemia)
	metritis)	High pathogen loading
		Inappropriate breeding (eg large lambs or litter size)

1873 Table 10. The main welfare consequences, ranked by the uncertainty corrected impact score, and their

1874 associated risk factors for ewes kept in intensive systems, based on the expert opinion.

EWES - INTE	EWES - INTENSIVE SYSTEMS					
Average uncertainty corrected impact score	Welfare consequence	Risk factors leading to the welfare consequence				
	Thermal stress Respiratory disorders	Inappropriate housing (micro-environment, ventilation) Stocking density (overcrowding) Extreme climate Delay in shearing Poor air quality (micro-environment, ventilation, stocking density, ammonia level) Increased exposure to pathogen (poor hygiene, resistant				
		pathogen strains) Reduced immune competence (inadequate vaccination and anti-parasitics)				
> 0.05	Mastitis (genotype susceptibility)	<u>All production purposes</u> Poor udder hygiene (related to flooring, resting) Teat lesions Inappropriate management of the ewes at drying-off				
		<u>Sheep for milk</u> Poor udder hygiene (related to milking) Inappropriate milking procedure Udder conformation in relation to machine milking Maintenance of milking system				
	Lameness	Improper hoof care (incorrect trimming) Inappropriate nutrition (SARA) Poor flooring (poor litter quality or plastic, slatted floor causing lameness)				
	Resting problem	High stocking density (specially at time of lambing) Floor and bedding quality				
0.03-0.05	Occurrence of abnormal behaviours (e.g. inter- sucking, wool pulling, biting or chewing non- food items)	Lack of grazing Nutritional deficiencies Social instability				



- Table 11. The main welfare consequences, ranked by the uncertainty corrected impact score, and their associated risk factors for ewes kept in semi-intensive systems, based on the expert opinion.

EWES – SEM	I INTENSIVE SYSTEMS	
Average	Welfare consequence	Risk factors leading to the welfare consequence
uncertainty		
corrected		
impact score	Resting problem	Inadaguata anaga availabla whan bougad
	Resting problem	Inadequate space available when housed Floor and bedding quality
	Mastitis (genotype	All production purposes
	susceptibility)	Poor udder hygiene (related to flooring, resting)
	susceptionity)	Teat lesions
		Inappropriate management of the ewes at drying-off
> 0.05		inappropriate management of the ewes at arying off
		Sheep for milk
		Poor udder hygiene (related to milking)
		Inappropriate milking procedure
		Udder conformation in relation to machine milking
		Maintenance of milking system
	Lameness	Improper hoof care (incorrect trimming)
		Poor biosecurity (introduction of contaminated
		animals)
		Inappropriate nutrition (SARA, mineral deficiency
		and excess of protein at grazing)
	Gastro-enteric disorders	Poor pasture and grazing management
	(including infections,	Antihelmintic resistant parasites
	endoparasites or toxins)	Improper feed (transition and excess of proteins)
	Thermal stress	Inappropriate housing (micro-environment,
		ventilation)
0.03-0.05		Stocking density (overcrowding)
0.03-0.03		Delay in shearing Lack of shade/ shelter when outdoors
	Skin disorders (including	Poor biosecurity (introduction and transmission of
	infections, allergens,	ectoparasites)
	ectoparasites)	Lack of preventive measures (eg dipping)
	eetoparasites)	Micronutrient deficiency
	Reproductive disorders	Poor lambing intervention
	(including dystocia and	Nutrition (toxaemia, hypocalcaemia)
	metritis)	High pathogen loading
		Inappropriate breeding (eg large lambs or litter size)



- 1888 Table 12. The main welfare consequences, ranked by the uncertainty corrected impact score, and their
- associated risk factors for ewes kept in semi-extensive systems, based on the expert opinion. 1889
- 1890

EWES – SEM	EWES – SEMI EXTENSIVE SYSTEMS					
Average uncertainty corrected impact score	Welfare consequence	Risk factors leading to the welfare consequence				
>0.05	Lameness	Soil conditions (wet and stony) Poor biosecurity (introduction of contaminated animals) Improper hoof care (lack or incorrect treatment when needed)				
0.03-0.05	Gastro-enteric disorders (including infections, endoparasites or toxins) Thermal stress	Poor pasture and grazing management Antihelmintic resistant parasites Chronic diseases (e.g. pTB Extreme climate Lack of shade/ shelter Winter shearing				
	Skin disorders (including infections, allergens, ectoparasites)	Poor biosecurity (introduction and transmission of ectoparasites) Lack of preventive measures (eg dipping) Nutritional photosensitisation				
<0.03	Mastitis (genotype susceptibility)	All production purposes Teat lesions Inappropriate management of the ewes at drying-off Poor udder hygiene (related to suckling and resting)				

1892 Table 13. The main welfare consequences, ranked by the uncertainty corrected impact score, and their associated risk factors for ewes kept in extensive systems, based on the expert opinion.

1893

1894

EWES – EXT	EWES – EXTENSIVE SYSTEMS					
Average uncertainty corrected impact score	Welfare consequence	Risk factors leading to the welfare consequence				
>0.05	Thermal stress	Extreme climate				
		Lack of shade/ shelter				
		Winter shearing				
	Lameness	Soil conditions (wet and stony)				
		Improper hoof care (lack of treatment when needed)				
		Inappropriate nutrition (mineral deficiency)				
	Mastitis (genotype	All production purposes				
0.03-0.05	susceptibility)					
		Teat lesions				
		Inappropriate management of the ewes at drying-off				
		Poor udder hygiene (related to suckling and resting)				
	Skin disorders (including	Lack of preventive measures (eg dipping)				
	infections, allergens,	Micronutrient deficiency				
	ectoparasites)	Nutritional photosensitisation				



Table 14. The main welfare consequences, ranked by the uncertainty corrected impact score, and theirassociated risk factors for ewes kept in very extensive systems, based on the expert opinion.

EWES – VER	EWES – VERY EXTENSIVE SYSTEMS				
Average	Welfare consequence	Risk factors leading to the welfare consequence			
uncertainty					
corrected					
impact score					
	Thermal stress	Extreme climate			
		Lack of shade/ shelter			
		Winter shearing			
>0.05	Pain (including due to	Tail Docking			
	management procedures	Ear tagging/notching			
	such as castration, tail	Mulesing			
	docking and shearing)	Poor handling			
	Chronic fear	Predation			
		Lack of exposure and acclimation to perceived threats			
0.03-0.05		e.g. human handling			
	Lameness	Inappropriate nutrition (mineral deficiency)			
		Soil conditions (wet and stony)			
		Improper hoof care (lack of treatment when needed)			
	Skin disorders (including	Lack of preventive measures (eg dipping)			
	infections, allergens,	Micronutrient deficiency			
	ectoparasites)	Nutritional photosensitisation			

1898

1899 1900 3.1.4.4. Main welfare consequences and risk factors within management systems and production purposes for lambs

Similarly to the above subchapter on ewes, here below risk factors and welfare consequences ranked
by their average impact score corrected by uncertainty are presented for all management systems for
lambs.

Table 15. The main welfare consequences, ranked by the uncertainty corrected impact score, and theirassociated risk factors for lambs kept in shepherding, based on the expert opinion.

LAMBS - SHE	EPERDING	
Average uncertainty corrected impact score	Welfare consequence	Risk factors leading to the welfare consequence
>0.05	Thermal stress	Lack of shade/ shelter/bedding Extreme climate Feed quality and availability during cold weather genotype unable to cope with heat
	Prolonged thirst	Hot and dry summer Lack of access to water Reduced sucking opportunities
0.03-0.05	Gastro-enteric disorders (including infections, endoparasites or toxins)	Reduced immune competence (inadequate colostrum, vaccination and anti-parasitics) Increased exposure (stocking density, hygiene) to pathogen (parasites, bacteria) Malnutrition (lack of nutrients, proteins, fibre)
<0.03	Pain (including due to management procedures such as castration, tail docking and shearing)	Ear tagging/notching Poor handling

1906Table 16. The main welfare consequences, ranked by the uncertainty corrected impact score, and their1907associated risk factors for lambs kept in intensive systems, based on the expert opinion.

LAMBS – IN	LAMBS – INTENSIVE SYSTEMS			
Average uncertainty corrected impact score	Welfare consequence	Risk factors leading to the welfare consequence		
>0.05	Respiratory disorders	Poor air quality (micro-environment, ventilation, stocking density, ammonia level) Increased exposure to pathogen (poor hygiene, resistant pathogen strains) Reduced immune competence (inadequate colostrum, vaccination and anti-parasitics)		
	Restriction of movement Gastro-enteric disorders (including infections, endoparasites or toxins)	Increased stocking density Poor housing conditions (e.g flooring) Reduced immune competence (inadequate colostrum, vaccination and anti-parasitics) Increased exposure (stocking density, hygiene) to pathogen (parasites, bacteria) Unbalanced diet (frequency concentrate supply, lack of fibre)		
	Thermal stress	Inappropriate housing (micro-environment, ventilation) Stocking density (overcrowding) Extreme climate		
0.03-0.05	Chronic fear (fearfulness due to e.g. predation, poor handling, disturbed social behaviour)	or Presence of rats		
<0.03	Occurrence of abnormal behaviours (e.g. inter-sucking, wool pulling, biting or chewing non-food items)	, Lack of grazing		



1926Table 17. The main welfare consequences, ranked by the uncertainty corrected impact score, and their1927associated risk factors for lambs kept in semi-intensive systems, based on the expert opinion.

LAMBS - SEM	LAMBS - SEMI INTENSIVE SYSTEMS			
Average	Welfare consequence	Risk factors leading to the welfare consequence		
uncertainty				
corrected				
impact score				
	Pain (including due to			
	management procedures	Poor handling		
	such as castration, tail			
>0.05	docking and shearing)			
	Gastro-enteric disorders	Reduced immune competence (inadequate colostrum,		
	(including infections,	vaccination and anti-parasitics)		
	endoparasites or toxins)	Increased exposure (stocking density, pasture		
		management, hygiene) to pathogen (parasites,		
		bacteria)		
		Unbalanced diet (frequency concentrate supply, lack of fibre)		
	Thermal stress	Inappropriate housing (micro-environment,		
		ventilation)		
		Stocking density (overcrowding)		
0.03-0.05		Lack of shade/shelter outdoors		
	Neonatal disorders	Deficiency of ewe nutrition during pregnancy		
	(including starvation/mis-	Dystocia		
	mothering/exposure	Prolificity		
	complex)			

1928

Table 18. The main welfare consequences, ranked by the uncertainty corrected impact score, and theirassociated risk factors for lambs kept in semi-extensive systems, based on the expert opinion.

LAMBS – SEN	LAMBS – SEMI EXTENSIVE SYSTEMS			
Average	Welfare consequence	Risk factors leading to the welfare consequence		
uncertainty				
corrected				
impact score				
Pain (including due to Castration		Castration		
	management procedures such	Tail Docking		
	as castration, tail docking and	Ear tagging/notching		
	shearing)			
	Gastro-enteric disorders	Reduced immune competence (inadequate		
	(including infections,	colostrum, vaccination and anti-parasitics)		
	endoparasites or toxins)	Increased exposure (stocking density, pasture		
management, hygiene)		management, hygiene) to pathogen (parasites,		
>0.05		bacteria)		
		Malnutrition (lack of nutrients, proteins, fibre) and		
		unbalanced diet (frequency concentrate supply, lack		
		of fibre)		
	Thermal stress	Lack of shade/ shelter/bedding		
		Extreme climate		
		Feed quality and availability during cold weather		
		genotype unable to cope with heat		
0.03-0.05 Neonatal disorders (including starvation/mis- Deficiency of ewe nutrition during p Dystocia		Deficiency of ewe nutrition during pregnancy		
		5		
	mothering/exposure complex)	x) Prolificity		



- Table 19. The main welfare consequences, ranked by the uncertainty corrected impact score, and their associated risk factors for lambs kept in extensive systems, based on the expert opinion.

LAMBS – EXTENSIVE SYSTEMS				
Average	Welfare consequence	Risk factors leading to the welfare consequence		
uncertainty				
corrected				
impact score				
	Thermal stress	Lack of shade/ shelter/bedding		
		Extreme climate		
		Feed quality and availability during cold weather		
		genotype unable to cope with heat		
>0.05	Pain (including due to	Castration		
	management procedures such	Tail Docking		
	as castration, tail docking and	Ear tagging/notching		
	shearing)			
	Neonatal disorders (including	Lack of shelter (exposure to rain and wind)		
	starvation/mis-	Deficiency of ewe nutrition during pregnancy		
	mothering/exposure	Dystocia		
	complex)			
	Gastro-enteric disorders	Reduced immune competence (inadequate		
0.03-0.05	(including infections,	colostrum, vaccination and anti-parasitics)		
	endoparasites or toxins)	Increased exposure (pasture management, hygiene)		
		to pathogen (parasites, bacteria)		
		Malnutrition (deficient trace elements, toxic plants)		

Table 20. The main welfare consequences, ranked by the uncertainty corrected impact score, and their

6	associated risk factors fe	or lambs kept in v	ery extensive systems,	based on the expe	ert opinion.

LAMBS – EXTENSIVE SYSTEMS				
Average	Welfare consequence	Risk factors leading to the welfare consequence		
uncertainty				
corrected				
impact score	Pain (including due to			
	Castration Tail Docking Ear tagging/notching			
	as castration, tail docking and shearing)			
>0.05	Thermal stress	Lack of shade/ shelter/bedding Extreme climate Feed quality and availability during cold weather genotype unable to cope with heat		
	Neonatal disorders (including starvation/mis- mothering/exposure complex)			
0.03-0.05	to pathogen (parasites, bacteria) Malnutrition (deficient trace elements, tox			
	Prolonged hunger	Poor pasture quality Lack of supplementary feed		



1938**3.1.5.** Expert discussion during technical meeting

A common comment from the experts was that geographical differences between the risk factors for a given management system existed. For example, lameness due to infection causes was identified as a significant welfare consequence for lambs at pasture in northern Europe (semi-extensive system) but was not considered a major problem in southern Europe with drier climate. In the survey lameness in semi-extensive system was given greater emphasis by practitioners than by academics respondents.

Experts highlighted the fact that the prevalence of some welfare consequence may be underestimated in extensive systems due to lack of routine inspections. The impact of chronic-viral diseases such as Maedi-VISNEA and viral mastitis and viral respiratory diseases on welfare were underestimated. In addition, the experts felt that these chronic diseases may predispose animals to other welfare consequences or bacterial diseases.

1949 The experts emphasised the importance of management and stockmanship within all systems in 1950 alleviating the risks for poor welfare. The mitigation option for stock people to accomplish good 1951 welfare was much greater in more intensive systems where frequent contact and greater control was 1952 possible. In extensive systems, natural environmental conditions were therefore more influential.

Although in this opinion the definition of lamb include all the animals from birth to slaughter or for recruitment for breeding, the experts reported that there are differences between the management of lambs destined for meat or breeding and as a consequence the risk factors and welfare consequences are different. In addition, lambs were reported to be identified into 3 categories: birth to 3 days of age as neonatal, up to weaning as young lambs and weaning to slaughter as fattening lambs.

Whilst it is accepted that each of the issues is important in the consideration of sheep welfare, it was not possible to address this level of detail in the current scoping exercise. However, if future opinions build on this work, these should be taken into consideration.

1961

1962**3.2.Addressing TOR 3 of the mandate**

The AWIN Project has validated a number of ABMs for extensive and intensive management system for adult animals. However, animal-based measures are likely to be a direct reflection of the actual welfare state and they permit to evaluate the welfare by directly observing the animal, regardless of how and where it is kept. Therefore, they are applicable to all management systems, although the nature of extensive systems may limit some types of measures being readily applied (e.g. those requiring close contact or monitoring of animals). In addition some measures have been developed and tested in adult sheep in a number of other studies and in young lambs (Phythian et al., 2013).

1970 The ABMs are described for ewes and lambs for each welfare consequence and summarised in table1971 21.

- 1972
- 1973 **FEEDING:**
- 1974 **Prolonged hunger:**
- 1975 <u>Sheep:</u>

Body condition score (BCS: a method of assessing back fat through palpation of the lumbar spine, on a
scale of 0 (emaciated) to 5 (obese); Russell et al., 1969) is widely used both in farming practice and in
experimental settings to monitor fatness and as a measure of hunger (Morgan-Davies et al., 2008;
Caroprese et al., 2009; Napolitano et al., 2009; Phythian et al., 2012; Stubsjoen et al., 2011). Recent
research has shown that BCS is associated with feed motivation in ewes (Verbeek et al., 2012a), a



reduced ability to respond to cold challenge (Verbeek et al., 2012b) and is a predictor of ewe survival through the winter (Morgan-Davies et al., 2008). Although for on farm nutritional management of ewes BCS may be assessed to quarter points, for welfare assessment with trained assessors good reliability has been found for full and half points (Phythian et al., 2012). For welfare assessment the main aim is to discriminate animals that are too thin or too fat from ewes that are of an adequate body composition (generally between 2.5 and 4 on the BCS scale). Thus the AWIN project uses a simplified version: emaciated (A), thin (B), ok (C), fat (D) which has very good agreement between assessors.

1988 Dental health: and the assessment of the presence and condition of molar and incisor teeth can act as 1989 predictors for the likelihood that ewes will subsequently show a decline in BCS. In AWIN studies 1990 tooth loss is scored on 3 point scale (full mouth where all teeth are present; minor tooth loss where 1991 only non-vital teeth are missing; significant tooth loss where any vital teeth are missing, or more than 1992 2 non-vital teeth are missing; whether the bite is correct i.e. vital teeth meet the hard palate) and is 1993 highly correlated with BCS. This is likely to be very important, particularly the loss of vital teeth, in 1994 animals that rely on grazing to obtain the bulk of their nutritional intake as this will be severely 1995 impaired without these teeth present. Thus this measure is relevant in SH, SI, SE, EX, VE, but whether 1996 this is as important in IN, where there is little grazing, is not known.

1997 <u>Lambs</u>:

Body condition: the BCS score used for adults is not appropriate for young lambs but Phythian et al. (2013a) suggest an alternative method for lambs involving visual inspection and palpation over the ilial crest, ribs and sternum to determine fat and muscle cover. An 'appropriate' body condition was described as where the skeletal structures were distinguishable but not sharp or prominent, and an 'inappropriate' body condition with poor cover and prominent bones. Observer agreement was good (Fleiss $\kappa 0.7$) but this score may be affected by the age of lamb at inspection.

Visual inspection of gut fill (also used by Phythian et al., 2013a) may also be relevant assessing either bloating (defined as ballooning of the flank, which may indicate gastro-enteric disease) or a hollow, sunken abdominal appearance likely to indicate poor gut fill. However observer agreement for this measure was only moderate, and this may not always indicate hunger *per se* but could be related to other health issues in the lamb (see below for metabolic disease).

- 2009 **Prolonged thirst**
- 2010 Sheep and lambs

For both ages of sheep there are no reliable and tested ABMs for this welfare consequence which, in AWIN as in Welfare Quality, is assessed primarily by resource-based measures. Although skin pinch tests have been used in other species (e.g. horses) this is not feasible in sheep. Other measures include assessment of *eye condition* with sunken eyes believed to indicate dehydration. This measure still requires validation and testing for reliability.

- 2016 HOUSING/ENVIRONMENT:
- 2017 **Resting problem**
- 2018 Sheep and lambs:

2019 Coat cleanliness has been used by a number of studies, including AWIN, as a welfare measure (Napolitano et al., 2009; Caroprese et al., 2009; Stubsjoen et al., 2011). A soiled or wet fleece can 2020 indicate there is insufficient dry lying area for all sheep to lie in comfort, and a wet coat can also be a 2021 cause of physical and thermal discomfort. The AWIN project scores sheep on a 5 point scale as: 1 2022 2023 (clean and dry); 2 (dry or only slightly damp due to current weather conditions, slight mud or dirt that may have been acquired during recent handling in pens); 3 (very damp or wet, coat contaminated with 2024 2025 mud or dung from fields); 4 (very wet, heavily soiled in mud or dung); 5 (filthy, the animals is 2026 completely soiled in mud or dung). This ABM can be readily assessed in both handled animals and at 2027 a distance when undisturbed animals are at pasture and observer reliability for coat cleanliness is very 2028 good.



Lying behaviour can also indicate whether sheep are able to lie in comfort, and the proportion of sheep lying and lying time has been suggested by some authors (Bøe et al., 2006; Pines et al, 2007) to indicate resting comfort although this is largely only relevant to housed sheep.

2032 Thermal stress

2033 <u>Sheep</u>

Panting and an elevated respiration rate as an measure of thermal discomfort has been reviewed (Cockram, 2004) and has been assessed by several studies (Lowe et al., 2002; Caroprese et al., 2009; Phythian et al., 2012), including AWIN. Open mouthed panting is an obvious expression of severe thermal distress, but increase in respiration rate is also seen with increased thermal load and indicates elevated effort to dissipate heat. Sheep also show a typical behaviour where animals stand in close proximity with heads together and lowered when hot, however the occurrence of this posture has not been validated as an measure of thermal stress.

Shivering is a visible expression of the physiological response to cold stress, and the main adaptation used to respond to cold stress in sheep. However, adult sheep with adequate fleece cover can have a very low thermal threshold to elicit shivering (less than 0°C in fully fleeced adult sheep, although it is considerably higher in shorn animals or newborn lambs; Terrill & Slee 1991), and this was discounted in the AWIN project as it occurred at such a low rate as to be unobservable. Other studies also do not appear to include this measure.

- 2047 <u>Lambs:</u>
- 2048 *Panting and an elevated respiration rate* are also seen in thermally stressed lambs. However, this does 2049 not appear to have been used in any assessment scheme to look at the welfare of lambs.

2050 *Shivering* is more common in lambs than in adult sheep and, after the initial perinatal period, the main 2051 heat generation mechanism of young lambs. Shivering (defined as observable rapid muscular 2052 contractions and/or trembling) has been used in welfare assessment of young lambs and shows good 2053 inter-observer reliability and specificity (Phythian et al., 2013a).

Huddling behaviour, as seen in other young animals such as pigs, or lying in close proximity to other young animals, is also seen in lambs. However it is not clear if this represents a mechanism to deal with low temperatures, or social facilitation and has not been validated for lambs. Lambs also lie in contact with their mothers when resting, and tend to lie to the leeward side of their mother where she can act as a shelter from windchill. Overall, however, lying behaviour of lambs has not been investigated with a view to acting as a measure of thermal stress.

- 2060 **Restriction of movement**
- 2061 <u>Sheep:</u>

Displacements, high movement activity and an increased frequency of social interactions have been
shown to occur in ewes housed at high stocking density or with limited space allowance (Averos et al.,
2064 2014a, b) where movement and resting may be restricted. The reliability of these measures for on-farm
welfare assessment is still being tested in AWIN.

Hoof overgrowth has also been suggested as a measure of restriction of movement in sheep
(Napolitano et al., 2009; Caroprese et al., 2009) and in housed goats in AWIN. For welfare assessment
this may be relevant in housed animals but can also indicate lack of wear due to lameness in some
conditions (Abbott & Lewis, 2005).

- 2070 **HEALTH:**
- 2071 Lameness
- 2072 <u>Sheep:</u>



2073 Locomotion or gait scores for sheep have been developed by several authors mainly using numerical 2074 rating scales (Welsh & Nolan, 1995; Otto et al., 2000; Guedes et al., 2006; Hemsworth et al., 2009; 2075 Colditz et al., 2011; Kaler et al., 2009; 2011). The score of Kaler et al (2009) has 7 points ranging 2076 from 0 (normal locomotion) to 6 (unable to move and stand), and has high inter- and intra-observer reliability. Although this score is accurate for experimental purposes, in practice for welfare 2077 2078 assessment there is not always a flat concrete surface on which to assess gait. Therefore, for AWIN, a 2079 modified version with only 4 points was used (0 = even weight bearing or shortened stride on one side 2080 without head nodding; 1 = visible shortening of the gait accompanied by head nodding or flicking; 2 =unable to bear weight on the foot when standing, discomfort when moving; 3 = more than 1 limb 2081 affected or inability to stand or move) which could be scored with good observer reliability both in the 2082 2083 field and whilst handling.

2084 Lambs:

In lambs lameness assessments could use a similar locomotion score as for ewes. However, these have only been conducted in one study (Phythian et al., 2013a) using a 1-0 scale where lameness was classified as one or a combination of measures (three-legged gait, holding foot off the ground, a stiff or stilted gait, head nodding whilst walking, a large and inflamed joint). This scale had good interobserver reliability and specificity.

- 2090 Injuries
- 2091 <u>Sheep and lambs</u>

2092 Clinical assessment of the presence of injuries to eyes, body and legs have been reported in several 2093 studies (Napolitano et al., 2009; Caroprese et al., 2009; Lovatt, 2010; Stubsjoen et al., 2011; Phythian 2094 et al., 2012) and used in the AWIN protocol. Injuries, damage or alterations to ears are considered 2095 under Pain due to management procedures, and to skin are considered under Skin disorders, so will not 2096 be discussed here. In all assessments the presence of any concurrent or healing eye damage or 2097 discharge is scored on a presence/absence scale for each eye and has good inter-observer reliability. For lambs in particular eye condition has very high inter-observer reliability (Phythian et al., 2013a). 2098 2099 Injuries to legs are recorded as evidence of lesions or callus (hairless patches, lesions or swellings on 2100 knees or hocks and has only moderate observer agreement (κ =0.40-0.46, Stubsjoen et al., 2011; 2101 Phythian et al., 2012).

2102 Skin disorders (including infections, allergens, ectoparasites)

2103 Sheep

2104 Skin or integument condition (presence of lesions or irritation) and fleece quality have been reported in 2105 several welfare assessment studies, including AWIN (Napolitano et al., 2009; Caroprese et al., 2009; 2106 Stubsjoen et al., 2011; Phythian et al., 2011). Fleece quality can be assessed from a distance for even coverage with no significant loss or shedding. At close quarters the fleece can be parted and further 2107 inspected for lumpiness, scurf, bald or rubbed patches and evidence of ectoparasites or maggot 2108 infestation (myiasis). The reliability of assessments of skin condition vary between studies with some 2109 reporting excellent agreement (e.g. Stubsjoen et al., 2011) and others low to moderate agreement 2110 (Phythian et al., 2012, although specific scoring of myiasis had very good agreement), which may 2111 2112 reflect generally a low incidence of poor skin condition.

2113 <u>Lambs</u>

There are no published studies investigating the scoring or reliability of these measures in lambs. Although fleece quality is likely to be influenced by lamb breed and age, the presence of skin lesions,

2116 ectoparasites, and myiasis can also be assessed in young lambs.

2117 **Respiratory disorders**

2118 <u>Sheep</u>



Nasal discharge, scored as present/not present, is used in the AWIN protocol, and in Phythian et al.
(2012), with good inter-observer reliability.

Assessment of respiration, e.g. breathing normal, hampered respiration, coughing or obviously noisy/rattly breaths is also used in the AWIN protocol and coughing has been reported in others studies (Lovatt, 2010; Stubsjoen et al., 2011; Phythian et al., 2012). In general this occurs at low incidence which makes assessment of inter-observer reliability difficult.

2125 <u>Lambs</u>

2126 There are no published studies investigating the scoring or reliability of these measures in lambs.

However, the presence of nasal discharge and respiration quality can also be readily assessed in young lambs (preliminary AWIN data).

2129 Gastro-intestinal disorders (including infections, endoparasites or toxins)

2130 Sheep

2131 *Dag score* (a score of breech soiling) is used in some studies (Phythian et al., 2012) and in AWIN as a 2132 potential measure of endoparasites (as it shows good correlation with faecal egg counts in AWIN 2133 studies), and as a risk factor for myiasis. Animals are scored on the degree of breech soiling from 0 2134 (no soiling) to 4 (extensive soiling and lumps of faecal material or dags extending to the hocks) with

2135 good inter-observer reliability.

Mucosa colour, using the FAMACHA© anaemia guide, can determine where animals have pale
 mucosa which can indicate the presence of some blood-feeding endoparasites (e.g. *Haemonchus contortus* or liver fluke), and have been validated against red blood cell counts (Lovatt, 2010). In the
 AWIN project this measure has moderate to good inter- and intra-observer reliability.

In both ewes and lambs, bloated rumen can be defined as abdominal distension primarily occurring on the left side of the animal (where the rumen is located), but with the progression of the disease the entire abdomen can become distended. Although no studies on inter- and intra-observer reliability are available, the clinical signs can be easily identified. As the disease is characterised by a short course, when available the measure should be taken from farm records, particularly for animals kept in extensive conditions where, due to the fact that sheep are not observed frequently, bloat is usually

- detected under the form of sudden death.
- 2148 Lambs

There are no published studies investigating the scoring or reliability of these measures in lambs.However, dag scoring can be readily assessed in young lambs (preliminary AWIN data), and

- assessment of mucosa colour is also possible.
- 2152 *Gut fill* has been assessed in young lambs both visually and with palpation (Phythian et al., 2013a).
- 2152 Distension or ballooning of the abdomen and flank may indicate gastro-enteric disorders in lambs, and 2154 has good inter-observer reliability and specificity.
- and specific and s
- 2155

2156 Metabolic disorders (e.g. acidosis and ketosis)

2157 <u>Sheep and Lambs</u>

To date no studies have suggested ABMs to assess these disorders without collection of blood samples (e.g. to determine β -hydroxy butyrate concentration). Although not specific for these disorders,

assessment of animal demeanour, or Qualitative Behavioural Assessment (QBA), may be a useful

2161 measure that animals may be experiencing ill health that can be further investigated with physiological

assessments. Demeanour or QBA assessments have been developed for sheep in the AWIN project

and show excellent inter- and intra-observer reliability in adult sheep (Phythian et al., 2013b;

Richmond et al., 2014) and in lambs (Phythian et al., 2013a), and to correlate with other welfare measures (preliminary AWIN data).



2166 **Reproductive disorders (including dystocia and metritis)**

2167 <u>Sheep</u>

2168 Farm records of abortion and dystocia incidence and presence of vaginal discharge can act as 2169 measures of reproductive disorders. These data are difficult to collect during inspection visits, and rely 2170 on farmer records for their assessment.

- 2171 Mastitis:
- 2172 <u>Sheep</u>

2173 *Udder consistency* by palpation for the presence of fibroids has been used in the AWIN project with 2174 good inter-observer reliability. Other tested mastitis measures (udder symmetry, udder colour, udder 2175 temperature) have also been tested with moderate reliability.

2176 *Presence of lesions* on the udder or teat lesions can also be readily assessed and showed good observer 2177 agreement in AWIN studies.

2178 *Somatic cell count* data for dairy ewes, as with cows, are potentially useful measures of mastitis where 2179 these data are available.

2180 Neonatal disorders (including starvation/mis-mothering/exposure complex):

2181 Lambs

2182 *Mortality records* can provide good information about the frequency of neonatal disorders but do rely 2183 on adequate record keeping by farmers.

In studies where farm visits were made during the period that young lambs were present additional measures of *demeanour*, *standing ability* (on a 3 point scale: standing without difficulty; weak and stands with difficulty; recumbent and unable to stand) and *response to stimulation* (scored as responsive or not) have been reported (Phythian et al., 2013a). Although good observer agreement was achieved for all measures, it is likely that standing ability and response to stimulation will be influenced by the age of lambs observed, and can only be recorded at very specific times of year.

2190 Pain (including due to management procedures such as castration, tail docking and shearing):

2191 Sheep:

Presence of full or docked tail serves as a measure that sheep have experienced tail docking earlier in life. Information on the method used, whether analgesia was used and the age of the lamb at tail docking can be informative of the likely pain experienced by the lamb as pain associated with these procedures has been extensively studied (Kent et al., 1998; 2004). The length of the docked tail can also provide some indication of potential for underlying problems if docked too short.

Ear damage associated with notching, poor tagging practice (leading to current or healed rips and tears in the ears) or associated with multiple tags is recorded in AWIN. Although tagging is mandatory in the EU, multiple tags, holes, tears or other damage to ears suggest tags may not be properly applied and placed.

Skin lesions and scars can be measures of shearing injuries, but can be reliably assessed only when carried out soon after shearing whilst the fleece is short. In countries that permit mulesing (outside the EU) the presence of smooth scar tissue in the breech area indicates that animal has previously experienced this procedure.

2205 <u>Lambs</u>

Presence of castrated males can be used as a measure that animals will have experienced castration earlier in life. Information on the method used, whether analgesia was used and the age of the lamb at castration can be informative of the likely pain experienced by the lamb as pain associated with these procedures has been extensively studied (e.g. Molony et al., 2002).



- *Presence of full or docked tail* serves as a measure that sheep have experienced tail docking earlier in life. Information on the method used, whether analgesia was used and the age of the lamb at tail docking can be informative of the likely pain experienced by the lamb as pain associated with these procedures has been extensively studied (Kent et al., 1998; 2004). The length of the docked tail can
- 2214 also provide some indication of potential for underlying problems if docked too short.
- 2215 *Ear damage* associated with notching, poor tagging practice (leading to current or healed rips and tears
- in the ears or floppy ears where lambs have experienced cartilage damage) or associated with multiple
- tags is recorded in AWIN. Although tagging is mandatory in the EU, multiple tags, holes, floppy or
- torn ears suggest tags have not be properly placed.

2219 **BEHAVIOUR:**

2220 Occurrence of abnormal behaviours (e.g. inter-sucking, wool pulling, biting or chewing non-food 2221 items):

2222 <u>Sheep</u>

Wool pulling, biting or chewing are abnormal oral behaviours typically seen only in housed sheep at high stocking density (Dwyer & Bornett, 2004). Other forms of stereotypic responses (star-gazing, rearing, weaving route-tracing) are seen only under very restrictive isolation housing conditions in experimental settings and may not occur on farm. Scoring of the presence and frequency of these behaviours forms part of the AWIN assessment protocol.

Separation from the flock occurs very rarely in the highly social sheep and may serve as a measure of abnormal responsiveness, except when this occurs in ewes with a lamb at foot. However, this still requires validation to be used reliably as a measure of abnormal behaviour.

2231 Lambs

Inter-sucking and chewing non-food items (pica) have been reported solely in artificially reared lambs
or lambs that have been temporarily separated from their mothers in early life (Dwyer & Bornett,
2004). The presence and frequency of these behaviours could be used as a measure of abnormal
behaviours but requires assessment of reliability.

2236 Chronic fear (fearfulness due to e.g. predation, poor handling, disturbed social behaviour):

2237 Sheep:

Response to human tests of various forms have been used to assess fear of humans in sheep (reviewed by Waiblinger et al., 2006). In the AWIN project the response to a stationary human test (carried out in the home pen) had some validity for housed animals, but the responses following neutral or negative handling could not be discriminated from one another, although positive handling did reduce responsiveness. For pasture managed sheep assessment of flight distance (or response to a moving human: Hutson 1982; Hargreaves & Hutson, 1990) is the most practical measure of response to humans, and shows some convergent validity with other measures in AWIN data.

Startle response tests also can be indicative of underlying fearfulness (measured from the distance the animal fled following startle, and time taken to resume maintenance behaviours; Dwyer, 2004) and show good correlation with response to human tests in AWIN data.

High frequency vigilance behaviour (indicated by frequent expression of the 'head up' posture where the animal stands rigidly immobile with the head raised above the level of the back, with eyes and ears pointing in the direction of the perceived threat) are indicative of increased fear or level of threat exposure in wild ungulates (reviewed by Dwyer, 2004). The reliability and validity of this measure is currently being tested in the AWIN project.

2253 *Qualitative Behavioural Assessment*, as developed for AWIN, contains assessment terms related to 2254 fear and anxiety (fearful, agitated, wary, tense) and high scores on these terms indicate increased 2255 fearfulness.



2256 <u>Lambs</u>:

Response to humans and *Startle response* tests are also relevant for lambs. However, the response of
 dam-reared lambs will be largely dictated by that of their mothers, so are only relevant to lambs which
 are exposed without the mother present.

2260

Table 21: Summary of animal based measures associated with different welfare consequences in ewesand lambs

Welfare Quality	Welfare Animal based m		ures
Criteria	Consequence		
		Ewes	Lambs
1. Absence of	Prolonged hunger	Body condition	Body condition
prolonged hunger		score	score
		Dental health	Gut fill
2. Absence of	Prolonged thirst	Resource based	Resource based
prolonged thirst		measures only	measures only
3. Comfort around	Resting problems	Coat cleanliness	Coat cleanliness
resting		Lying behaviour	Lying behaviour
4. Thermal comfort	Thermal stress	Panting	Panting
		Respiration rate	Respiration rate
		Shivering	Shivering
		_	Huddling behaviour
5. Ease of movement	Restriction of	Displacement	No animal based
	movement	Activity	measures reported in
		Frequency of social	literature
		interaction	
		Overgrown hoof	
6. Absence of	Lameness	Locomotion score	Locomotion score
injuries		(lameness)	(lameness)
	Injuries	Clinical assessment	Clinical assessment
	Skin disorders	Skin conditions	Skin conditions
		Fleece quality	
	Respiratory disorders	Nasal discharge	Nasal discharge
		Respiration quality	Respiration quality
	Gastro-enteric	Dag score	Dag score
7. Absence of	disorders	Mucosal colour	Mucosal colour
disease			Gut fill
	Metabolic disorders	Bloat	Bloat
	Reproductive	Farmer records of	
	disorders	abortion and	
		dystocia	
		incidences.	
	Mastitis	Udder consistency	
		Teat lesions	
		Somatic Cells	
		Count	
	Neonatal disorders		Farmer records of
			mortality



			Vigour
8. Absence of pain	Pain induced by	Presence of full tail	Presence of full tail
induced by	management	Ear damage	Presence of testicles
management	procedures	Presence of breech	in males
procedures		scar	Ear damage
		Facial expression	Facial expression
10. Expression of	Abnormal behaviour	Wool pulling	Inter-sucking
other behaviours		Stereotypic	Pica
		behaviour	
		Social isolation	
9. Expression of		Flight distance	Flight distance
social behaviour		Startle response	Startle response
11. Good human-	Chronic fear	Vigilance	Qualitative
animal relationship		behaviour	behavioural
12. Positive		Qualitative	assessment
emotional state		behavioural	Facial expression
		assessment	
		Facial expression	



CONCLUSIONS AND RECOMMENDATIONS

CONCLUSIONS

Not applicable (this section is not under public consultation)

RECOMMENDATIONS

Not applicable (this section is not under public consultation)



REFERENCES

To be completed

Abbott KA, Lewis CJ (2005) Current approaches to the management of ovine footrot. Veterinary Journal 169 (1): 28-41

Alexander, G., Lynch, J. J. & Mottershead, B. E. (1979) Use of shelter and selection of lambing sites by shorn and unshorn ewes in paddocks with closely or widely spaced shelters. *Applied Animal Ethology*, 5, 51–69.

Athanasiadou, S.; Houdijk, J.; Kyriazakis, I. 2008.Exploiting synergisms and interactions in the nutritional approaches to parasite control in sheep production systems. Small Ruminant Research, v. 76, n. 1-2, p. 2-11, http://dx.doi.org/10.1016/j.smallrumres.2007.12.016

Averós X, Lorea A, Beltrán de Heredia I, Arranz J, Ruiz R, et al. (2014) Space Availability in Confined Sheep during Pregnancy, Effects in Movement Patterns and Use of Space. PLoS ONE 9(4): e94767. doi:10.1371/journal.pone.0094767

Avondo, M., Fasone, V., Pagano, I.R., Crescione, A., and Galofaro, V. Effetto della percentuale di pascolo nella dieta sul contenuto di acido linoleico coniugato (CLA) nel latte ovino. in: Proc. Società Italiana di Patologia ed Allevamento degli Ovini e dei Caprini (S.I.P.A.O.C), Cagliari, Italy. (Abstr. in Italian). ; 2002: 134

Barillet, F., Rupp, R., Mignon-Grasteau, S., Astruc, J.M., Jacquin, M., 2001. Genetic analysis for mastitis resistance and milk somatic cell score in French Lacaune dairy sheep. Genet. Sel. Evol. 33, 397-415.

Ngaio J. Beausoleil, Dominique Blache, Kevin J. Stafford, David J. Mellor, Alasdair D.L. Noble 2012. Selection for temperament in sheep: Domain-general and context-specific traits. Applied Animal Behaviour Science Volume 139, Issues 1-2, Pages 74–85, June 2012

Bishop, S.C., 2014. Genetic resistance to infections in sheep and goats. Vet. Microbiol. accepted for publication.

Blokhuis, H.J., Keeling, L.J., Gavinelli, A. and Serratosa, J., 2008. Animal welfare's impact in the food chain. Trends in Food Science & Technology 19(1), 75-83.

Botreau et al., 2007. Welfare Quality® asessment protocols.

Bøe, K. (1990) Thermoregulatory behaviour of sheep housed in insulated and uninsulated buildings. *Applied Animal Behaviour Science*, 27: 243–253.

Bøe K. E., Andersen I. L. 2010. Competition, activity budget and feed intake of ewes when reducing the feeding space. Appl. Anim. Behav. Sci. 125:109.

K. E. Bøe, A. M. Ottosen and I. L. 2012. Andersen Feed intake and competition in ewes on ad libitum or semi-restricted feeding of grass silage and hay. J ANIM SCI November 2012 vol. 90 no. 11 4014-4019

Berthelot, X., Lagriffoul, G., Concordet, D., Barillet, F., Bergonier, D., 2006. Physiological and pathological thresholds of somatic cell counts in ewe milk. Small Ruminant Res. 62:27-31.

S.H. Binnsa, I.J. Coxb,S. Rizvib, L.E. Greena,2002. Risk factors for lamb mortality on UK sheep farms Volume 52, Issues 3–4, 22 January, Pages 287–303

Bramis, G., Arsenos, G., Psifidi, A., Banos, G., 2014. Genetic parameters of mastitis related traits in dairy sheep. Proceedings of the Annual Conference of the British Society of Animal Science (Nottingham, UK), p. 194.

Buddle, B.M., and Pulford, H.D. (1984) Effect of passively acquired antibodies and vaccination of the immune response to contagious ecthyma virus. Vet Microbiol 9:515–522.

Caroprese M., Casamassima, D., Rassu, S.P.G., Napolitano, F., & Sevi, A. (2009): Monitoring the on-farm welfare of sheep and goats. *Italian Journal of Animal Science*, 8, 343-354.

Caroprese, M., Annicchiarico, G., Schena, L., Muscio, A., Migliore, R. & Sevi, A. (2009) Influence of space allowance and housing conditions on the welfare, immune response and production performance of dairy ewes. *Journal of Dairy Research*, 76 66–73.

Caroprese, M. (2008): Sheep housing and welfare. Small Ruminant Research, 76, 21-25.

Casamassima, D., Sevi, A., Palazzo, M., Ramacciato, R., Colella, G.E., Bellitti, A., 2001. Effects of two different housing systems on behavior, physiology and milk yield of Comisana ewes. Small Ruminant Res. 41:151-161.

Cockram, M.S. 2004A review of behavioural and physiological responses of sheep to stressors to identify potential behavioural signs of distress. Animal Welfare

Conington, J., Hosie, B., Nieuwhof, G.J., Bishop, S.C., Bünger, L., 2008. Breeding for resistance to footrot – the use of hoof lesion scoring to quantify footrot in sheep. Vet. Res. Comm. 32, 583-389.

Conington, J., Nicoll, L., Mitchell, S., Bunger, L., 2010. Characterisation of white line degeneration in sheep and evidence for genetic influences on its occurrence. Vet. Res. Comm. 34, 481-489.

Done-Currie, J. R., Hecker, J. F. & Wodzicka-Tomaszewska, M. (1984) Behaviour of sheep transferred from pasture to an animal house. *Applied Animal behaviour Science* 12: 121–130.

Duchemin, S.I., Colombani, C., Legarra, A., Baloche, G., Larroque, H., Astruc, J-M., Barillet, F., Robert-Granie, C., Manfredi, E., 2012. Genomic selection in the French Lacaune dairy sheep breed. J. Dairy Sci. 95, 2723-2733.

Dwyer CM 2004 How has the risk of predation shaped the behavioural responses of sheep to fear and distress? Animal Welfare 13: 269-281

Dwyer, c. (2009): The behaviour of sheep and goats. In: P. Jensen (ed.), The Ethology of Domestic Animals, An Introductory Text. CAB International. pp. 161-176.

Dwyer CM and Bornett HLI 2004 Chronic stress in sheep: assessment tools and their use in different management conditions. Animal Welfare 13: 293-304

EFSA (European Food Safety Authority), 2006a. Opinion of the Scientific Panel on Animal Health and Welfare (AHAW) on a request from the Commission related with the risks of poor welfare in intensive calf farming systems. The EFSA Journal, 366, 1-36.

EFSA (European Food Safety Authority), 2007a. Scientific Opinion of the Panel on Animal Health and Welfare on a request from the Commission on animal health and welfare in fattening pigs in relation to housing and husbandry. The EFSA Journal, 564, 1-14.

EFSA (European Food Safety Authority), 2007b. Scientific Opinion of the Panel on Animal Health and Welfare on a request from the Commission on the animal health and welfare aspects of different housing and husbandry systems for adult breeding boars, pregnant, farrowing sows and unweaned piglets. The EFSA Journal, 572, 1-13.

EFSA (European Food Safety Authority), 2007c. Scientific Opinion of the Panel on Animal Health and Welfare on a request from the Commission on the risks associated with tail-biting in pigs and possible means to reduce the need for tail-biting considering the different housing and husbandry systems, The EFSA Journal, 611, 1-13.

EFSA (European Food Safety Authority), 2009. Scientific Opinion of the Panel on Animal Health and Welfare on the overall effects of farming systems on dairy cow welfare and disease. The EFSA Journal, 1143, 1-38.



EFSA (European Food Safety Authority), 2010. Scientific Opinion on welfare aspects of the management and housing of the grand-parent and parent stocks raised and kept for breeding purposes. EFSA Journal, 8(7):1667.

EFSA (European Food Safety Authority), 2012a. Scientific Opinion on the welfare of cattle kept for beef production and the welfare in intensive calf farming systems. EFSA Journal 2012;1 0(5):2669 [166 pp.]. doi:10.2903/j.efsa.2012.2669

EFSA (European Food Safety Authority), 2012b. Guidance on Risk Assessment for Animal Welfare Article Print on demand EFSA Journal 2012;10(1):2513 [30 pp.]. doi:10.2903/j.efsa.2012.2513

Emery D. L., Stewart D. J., Clark B. L. 1984. The comparative susceptibility of five breeds of sheep to foot-rot Australian Veterinary Journal, 61, 85–88.

Faerevik, G., Andersen, I.L. & Bøe, K. (2005) Preferences of sheep for different types of pen flooring. *Applied Animal Behaviour Science*, 90: 265–276.

Fragkou, I.A., Skoufos, J., Cripps, P.J., Kyriazakis, I., Papaioannou, N., Boscos, C.M., Tzora, A., Fthenakis, G.C., 2007. Differences in susceptibility to Mannheimia haemolytica-associated mastitis between two breeds of dairy sheep. J. Dairy Res. 74, 349-355.

Fraser, A. F. and D. M. Broom. 1990. Farm Animal Behaviour and Welfare. Sannders, New York.

Gelasakis, A.I., Oikonomou, G., Bicalho, R.C., Valergakis, G.E., Fthenakis, G.C., Arsenos, G., 2013. Clinical characteristics of lameness and potential risk factors in intensive and semi-intensive dairy sheep flocks in Greece. Journal of the Hellenic Veterinary Medical Society 64, 123-130.

Gervasi, V., Nilsen, E. B., Odden, J., Bouyer, Y., Linnell, J. D. C. (2014). The spatio-temporal distribution of wild and domestic ungulates modulates lynx kill rates in a multi-use landscape. J Zool 292, 175-183.:

Gonyou, H.W. 2000. Behavioural Principles Of Animal Handling And Transport. pp. 15-25. (In: Livestock Handling and Transport. Ed. T. Grandin). CABI Publishing, New York, NY.

Gorden, G.D.H. & Cockram, M.S. (1990) A comparison of wood slats and straw bedding on the behaviour of sheep. *Animal Welfare*, 4: 131–134.

Graham, M.J., Kent, J.E. and Molony, V. (1997) Effects of four analgesic treatments on the behavioural and cortisol re-sponses of 3-week old lambs to tail docking. British Veterinary Journal 153, 87-97.

Hemsworth PH, Fisher AD, Mellor DJ and Johnson CB 2009 A scientific comment on the welfare of sheep slaughtered without stunning. http://www.daff.gov.au/__data/assets/pdf_file/0018/1370331/welfaresheep-slaughter.pdf

Hemsworth, P.H., Rice, M., Karlen, M.G., Collega, L., Barnett, J.N. & Coleman, G.J., 2011. Humananimal interactions at abattoirs: Relationships between handling and animal stress in sheep and cattle. Appl. Anim. Behav. Sci. 135, 24-33.

Hernández L & Laundré JW (2005) Foraging in the 'landscape of fear' and its implications for habitat use and diet quality of elk Cervus elaphus and bison Bison bison. Wildlife Biology, 11, 215-220.G. R.

Iason1, A. R. Mantecon2, D. A. Sim1, J. Gonzalez3, E. Foreman1, F. F. Bermudez2 and D. A. Elston4 1999. Can grazing sheep compensate for a daily foraging time constraint? Journal of Animal Ecology Volume 68, Issue 1, pages 87–93, January

James PJ. Genetic alternatives to mulesing and tail docking in sheep: a review, Aust J Exp Agric, 2006, 46:1-18.

Jarrige, R., Demarquilly, C., Dulphy, J.P., Hoden, A., Robelin, J., Beranger, C., Geay, Y., Journet, M., Malterre, C., Micol, D. and Petit, M. (1986). The INRA "fill unit" system for predicting the voluntary intake of forage-based diets in ruminants: A review. J. Anim. Sci., 63: 1737-1758.



Johnson, K. G. (1987) Shading behaviour of sheep: preliminary studies of its relation to thermoregulation, feed and water intakes, and metabolic rates. *Australian Journal of Agricultural Research*, 38, 587–596.

Kaler, J., Green, L.E., 2009. Farmers' practices and factors associated with the prevalence of all lameness and lameness attributed to interdigital dermatitis and footrot in sheep flocks in England in 2004. 92, 52-59.

J. Kaler et al Effect of mobility score on milk yield and activity in dairy cattle. Journal of dairy science vol 94 iss 10 Oct 2011 p5045-5052. <u>http://dx.doi.org/10.3168/jds.2011-4415</u>

Keeling, L., Jensen, P. (2009): Abnormal behaviour, stress and welfare. In: P. Jensen (ed.), The Ethology of Domestic Animals, An Introductory Text. CAB International. pp. 85-101.

Kendrick KM (2008) J Anim Sci 6915008—5016 Sheep senses, social cognition and capacity for consciousness. In: Dwyer CM (ed) The welfare of sheep.

Kenyon PR, Stafford KJ, Jenkinson CMC, MorrisST, West DM 2007. The body composition and metabolic status oftwin- and triplet-bearing ewes and their fetuses in late pregnancy. Livestock Science 107: 103 112.

Khezri M, Pourbakhsh SA, Ashtari A, Rokhzad B, Khanbabaie H. (2012). Isolation and prevalence of Mycoplasma agalactiae in Kurdish sheep in Kurdistan, Iran , Vet World 5(12): 727-731, doi: 10.5455/vetworld.2012.727-731

Kilgour, R.J., Waterhouse, T., Dwyer, C.M., Ivanov, I.D. (2008) Farming systems for sheep production and their effect on welfare. In: The Welfare of Sheep (ed) C.M. Dwyer. Springer Science. pp 213–265.

Kilic, I., Bozkurt, Z., Tekerli, M., Kocak, S., & Çelikeloglu, K. (2013) A study on animal welfare standards in traditional sheep breeding enterprises. *Ankara Üniv Vet Fak Derg*, 60, 201-207.

Kikusui T, Winslow JT, Mori Y. Social buffering: Relief from stress and anxiety. Philosophical Transactions of The Royal Society B (Biological Sciences). 2006;361:2215-28.

Kyriazakis, I. and C.J. Savory, 1997: Hunger and thirst. Pages 49-62 in: Animal Welfare. Appleby, M.C. and Hughes, B.O., eds. CAB International, Wallingford, UK.

Leginagoikoa, I., Juste, R.A., Barandika, J., Amorena, B., de Andrés, D., Luján, L., Badiola, J., Berriatua, E., 2006. Extensive rearing hinders Maedi-Visna Virus (MVV) infection in sheep. Vet. Res., 37: 767-778.

Lovatt, F.M. (2010) "Clinical Examination of Sheep" Small Ruminant Research vol.92 (1-3)

Mahrt, C. R. & Osburn, B. I. (1986). Experimental bluetongue virus infection of sheep; effect of vaccination: pathologic, immunofluorescent, and ultrastructural studies. Am J Vet Res 47, 1198–1203.

Markowitz, T.M., Dally, M.R., Gursky K., Price, E.O., 1998. Early handling increases lamb affinity for humans. Anim. Behav. 55: 573-587.

McBride, G., Arnold, G. W., Alexander, G. & Lynch, J. J. (1967) Ecological aspects of the behaviour of domestic animals. *Proceedings of the Ecological Society of Australia*, 2, 133–165.

McGregor, B. A. (2011) Incisor development, wear and loss in sheep and their impact on ewe production, longevity and economics : a review, Small ruminant research, vol. 95, no. 2-3, pp. 79-87, Elsevier BV, Amsterdam, Netherlands [C1] ERA journal ID: 5458 – Scopus EID: 2-s2.0-79151477899

Mellor D. J., Stafford K. J. 2000. Acute castration and/or tailing distress and its alleviation in lambs. New Zealand Veterinary Journal, 48, 33-43.

Morgan-Davies et al. (2008): Integrating hill sheep production and newly established native woodland: achieving sustainability through multiple land use in Scotland. Int. J. Agricultural Sustainability 6(2): 133-147.

Napolitano, F., Marino, V., De Rosa, G., Capparelli, R., Bordi, A., 1995. Influence of artificial rearing on behavioural and immune response of lambs. Appl. Anim. Behav. Sci. 45: 245-253.

Fabio Napolitano, Giuseppe De Rosa, Valentina Ferrante, Fernando Grasso, Ada Braghieri, 2009. Monitoring the welfare of sheep in organic and conventional farms using an ANI 35L derived method. Small Ruminant Research (Impact Factor: 1.12). 01/2009; 83:49-57.

Napolitano F., De Rosa G., Braghieri A., Grasso F., Bordi A., Wemelsfelder F. 2008. The qualitative assessment of responsiveness to environmental challenge in horses and ponies. Appl. Anim. Behav. Sci. 109:342–354.

Nieuwhof, G.J., Bishop, S.C., Hill, W.G., Raadsma, H.W., 2008. The effect of footrot on weight gain in sheep. Animal 2, 1427-1436.

Olechnowicz J. 2012. The Course of Machine Milking in Small Ruminants. In: Milk Production - An Up-to-Date Overview of Animal Nutrition, Management and Health Ed N. Chaiyabutr, InTech. Accessed at http://cdn.intechopen.com/pdfs-wm/39476.pdf

Pennisi, P., Biondi, L., Casella, S., & G. Piccione, G. (2010) Effects of housing systems on physiological and energetic parameters in comisana ewes. Journal of Environmental Biology, 31(5), 857-860.

Phythian, CJ; Michalopoulou, E; Jones, P.H; Winter, A.C; Clarkson, M.J; Stubbings, LA; Grove-White, D; Cripps, PJC; Duncan, J. 2009. Validating indicators of sheep welfare through a consensus of expert opinion. 201. In: Animal, Vol. 5, p. 943 - 952.

Phythian CJ, Cripps PC, Grove-White D, Jones PH, Michalopoulou E, Duncan JS (2013) 'Observing lame sheep: Evaluating test agreement between group-level and individual animal methods of assessment'. Animal Welfare vol 22 issue 4 pp 417-422

Phythian, C., Michalopoulou, E., Duncan, J., & Wemelsfelder, F. (2013). Inter-observer reliability of qualitative behavioural assessments of sheep. Applied Animal Behaviour Science, 144(1), 73–79.

Playford M. C, Evans I., Lloyd J. B., Lawton P., Rabiee A. R. & Lean I. J. 2012. Multisite randomised controlled trial to evaluate polypropylene clips applied to the breech of lambs as an alternative to mulesing. I: effects on body weight, breech bare area measurements and scores, wrinkle scores and faecal and urine staining. Australian Veterinary Journal 90, 415-422.

P. J. James. 2006. Genetic alternatives to mulesing and tail docking in sheep: a review Australian Journal of Experimental Agriculture 46(1) 1–18.

M. Pines, J.C. Petherick, J.B. Gaughan, C.J.C. Phillips (2007). Stakeholders' assessment of welfare indicators for sheep and cattle exported by sea from Australia Animal Welfare, 16, pp. 489–498

Pollard, J. C., Shaw, K. J. & Littlejohn, R. P. (1999) A note on sheltering behaviour by ewes before and after lambing. Applied Animal Behaviour Science, 61, 313–318.

G. C. Pritchard and I. McConnell, 2007. Chapter 31. Maedi-Visna. Diseases of Sheep, Fourth Edition I.D. Aitken OBE, BVMS, PhD, CBiol, FIBiol, DVM&S h.c. (Edinburgh), FRAgS, MRCVS

Raadsma, H.W., Dhungyel, O.P., 2013. A review of footrot in sheep, New approaches for control of virulent footrot. Liv. Sci. 156, 115-125

RevMan, 2012. Review Manager (RevMan) [Computer program]. Version 5.2. The Cochrane Collaboration, 2012, Copenhagen: The Nordic Cochrane Centre.

Richmond et al., 2013

Roger, P.A. The impact of disease and disease prevention in animal welfare. Small Rumin. Res. 2008; 76: 104–111

Sarafidou, T., Stamatis, C., Kalozoumi, G., Spyrou, V., Fthenakis, G.C., Billinis, C., Mamuris, Z., 2013. Toll like receptor 9 (TLR9) polymorphism G520R in sheep is associated with seropositivity for *Small Ruminant Lentivirus*. Plos One 8, e63901



Sevi, A., Albenzio, M., Annicchiarico, G., Caroprese, M., Marino, R., & Taibi, L., (2002) Effects of ventilation regimen on the welfare and performance of lactating ewes in summer. Journal of Animal Science, 80: 2349–2361.

Sevi, A., Taibi, L., Albenzio, M., Annicchiarico, G., & Muscio, A. (2001) Airspace effects on the yield and quality of ewe milk. *Journal of Dairy Science*, 84, 2632–2640.

Sherwin, C. M. & Johnson, K. G. (1987) The influence of social factors on the use of shade by sheep. *Applied Animal Behaviour Science*, 18, 143–155.

Sevi, A., Casamassima, D., Giuseppe Pulina, G., & Pazzona, A. (2009) Factors of welfare reduction in dairy sheep and goats. *Italian Journal of Animal Science*, 8 (Suppl. 1), 81

Stubsjoen, S.M., Hektoen, L., Valle, P.S. et al. (2011) Assessment of sheep welfare using on-farm registrations and performance data, Animal Welfare, 20: 239-251.

Terlouw E, Arnould C, Auperin B, Berri C, Le Bihan-Duval, Deiss V, et al. 2008. Pre-slaughter conditions, animal stress and welfare: current status and possible future research. Animal 2:1501-1517.

Turnbull PC. 1991. Anthrax vaccines: past, present and future. Vaccine. Aug;9(8):533-9.

E Verbeek, JR Waas, L McLeay, LR Matthews. 2011 Measurement of feeding motivation in sheep and the effects of food restriction. Applied Animal Behaviour Science 132 (3), 121-130

E Verbeek, JR Waas, MH Oliver, LM McLeay, DM Ferguson, LR Matthews 2012. Motivation to obtain a food reward of pregnant ewes in negative energy balance: Behavioural, metabolic and endocrine considerations Hormones and behavior 62 (2), 162-172

Verbeek, E., Ferguson, D., Lee, C., 2014. Are hungry sheep more pessimistic? The effects of food restriction on cognitive bias and the involvement of ghrelin in its regulation. Physiol. Behav. 123, 67–75.

Yurtman, I.Y., Savas, T., Karaagac, F., Coskuntuna, L. 2002. Effects of daily protein intake levels on the oral stereotypic behaviours in energy restricted lambs. Appl. Anim. Behav. Sci. 77, 77-88.

Wageningen UR Livestock Research 2010. Technical report submitted to EFSA "Animal welfare risk assessment guidelines on housing and management". http://www.efsa.europa.eu/en/efsajournal/doc/87e.pdf

Waiblinger, S., Boivin, X., Pedersen, V., Tosi, M-V., Janczak, A.M., Visser, E.K. and Jones, R.B. (2006). Assessing the human–animal relationship in farmed species: A critical review. Applied Animal Behaviour Science 101, 185–242.

Waiblinger, S. and Spoolder, H.A.M. Quality of stockmanship. in: A. Velarde, R. Geers (Eds.) On Farm Monitoring of Pig Welfare. Wageningen Academic Publishers, The Netherlands; 2007: 156–166

Wassink, G.J., Grogono-Thomas, R., Moore, L.J., Green, L.E., 2003. Risk factors associated with the prevalence of footrot in sheep from 1999 to 2000. Veterinary Record 152, 351-358.

Wassink, G.J., Grogono-Thomas, R., Moore, L.J., Green, L.E., 2004. Risk factors associated with the prevalence of interdigital dermatitis in sheep from 1999 to 2000. Veterinary Record 154, 551-+.

P. J. Watson, R. L. Davies2002. Outbreak of Pasteurella multocida septicaemia in neonatal lambs. Veterinary Record;151:14 420-422doi:10.1136/vr.151.14.420

Webster, A. B., 1995: Immediate and subsequent effects of a short fast on the behaviour of laying hens. Appl. Anim. Behav. Sci. 45, 255-266.

Wemelsfelder, F; Farish, M. Qualitative categories for the interpretation of sheep welfare: a review. Animal Welfare, Volume 13, Number 3, August 2004, pp. 261-268(8)

Winckler, C.& Capdeville, J.& Gebresenget, G.& Hörning, B.& Roiha, U., "Selection of parameters for on-farm welfare-assessment protocols in cattle and buffalo Animal Welfare 12: 619-624

Winter, 2004 A.C. Winter, Lameness in sheep. 2. Treatment and control, In Pract. 26 (2004), pp. 130–139.

Winter, 2008 A.C. Winter, Lameness in sheep, Small Rumin. Res. 76 (2008), pp. 149-153.

Winter, Agnes, Arsenos, Georgios Diagnosis of white line lesions in sheep. In Practice Vol. 31, Issue 1. Date: 01/01/2009 Pages: 17-21.



GLOSSARY

Indicator: An occurrence which has a proven relationship to the welfare consequence of concern. This could be an absolute state or change in state of an animal or the circumstances which it is kept.

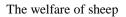
Measure: A form of evaluation of the indicator used in the <u>animal welfare assessment</u>, which can be animal-, management- or resource-based.

Measurement: The result of this evaluation as scored for an individual animal or group of animals.

For example, the welfare consequence of prolonged hunger can be indicated by e.g. loss of body tissue reserves (the indicator), which can be evaluated by e.g. visual inspection/ manual palpation (body condition score e.g. on the scale 1-5; the measure), and recorded for the individual sheep as a number (e.g. score 2: the measurement). Alternatively the indicator can be evaluated by body weight (the measure), and recorded for the individual sheep as a number (e.g. 40 Kg: the measurement).

Furthermore, the indicator could be indirectly assessed with a resource based measure, e.g. the amount of feed given to the animal relative to its maintenance requirements, using MJ of energy per day as the measurement.







APPENDICES

APPENDIX 1. ALLOCATION OF THE PRIMARY PRODUCTION PURPOSE AND BREED CHARACTERISTICS TO THE MANAGEMENT SYSTEMS

		Milk production	Wool	production		Meat production
	Example breeds	Breed characteristics	Example breeds	Breed characteristics	Example breeds	Breed characteristics
1.Shepherding	Sarda Tsigai Racka Akkarama n	Selected for survival and production under local environmental circumstance; often multi-purpose traditional breeds	Seldom primary breed criteria		Tsigai Racka Akkaraman	Selected for survival and production under local environmental circumstance; often multi-purpose traditional breeds
2.Intensive	Lacaune Awassi Asaf Comisana Sarda	Intensively selected, under controlled conditions, for milk yield and quality.	Seldom primary breed criteria		Suffolk Texel Charollais Ile de France Asaf Berrichon du cher Hampshire Oxford Down Rouge de l'Ouest South Down Veenden	Intensively selected, under controlled conditions, for lamb growth and carcass traits.
3. Semi- intensive	Churra Lacaune Castellana Latxa Awassi	Rams are intensively selected under controlled conditions, for milk yield and quality traits.	Seldom primary breed criteria		Ripollesa Castellana Rasa Aragonesa Segurena	Rams are intensively selected, under controlled conditions, for meat traits.

** etsa European Food Safety Authority

	Chios Sarda Comisana	Ewes are selected for milk yield and quality traits under local environmental conditions.			Bleu de Maine	Ewes are typically crossed-bred from breeds selected for prolificacy, lambs survival and weaning weight.
4. Semi- Extensive	Seldom primary breed criteria		Merino Karakul Corriedale	Pure-bredramsselectedfromspecialistlinesforpremium qualitywoolproduction.Pure-bredewesareselectedforwoolyieldandqualityand qualitytraitsunderlocalenvironmentalconditions.Mostwoolproductionnowcomesfromdualpurposebreedsselectedforcharacteristicsofyieldandqualityincombinationwithmeattraits.Thebalanceofthesetraitseconomics.	BleudeMaineMaineDorsetScottishBlackfaceRomanovFinnsheepVeendenMerinoAnd cross- bred animals	Pure-bred rams are selected for lamb growth and carcass traits. Pure or crossed-bred ewes are selected for lambs survival and weaning weight in local environmental conditions. Ewes may also be selected for prolificacy.
5. Extensive	Seldom primary		Merino Karakul	Pure-bred rams are selected from	Scottish Blackface	Pure-bred rams are selected for adaptation to local



	broad	Corriedale	anagiglist lings for	Dough fall	conditions of themselves and
	breed		specialist lines for	Rough fell	
	criteria	Polwarth	premium quality wool	Swaledale	offspring.
		Romney	production.	Welsh	Rams may also be selected for
				Montain	lamb carcass traits.
			Pure-bred ewes are	Cheviot	
			selected for wool yield	Dorset	Pure or crossed-bred ewes
			and quality traits under	Clun Forest	selected for adaptation to local
			local environmental	Finnsheep	conditions of themselves and
			conditions.	Herdwick	offspring.
				Karakul	
			Most wool production	Bluefaced	Ewes may also be selected for
			now comes from dual	Leicester	prolificacy and lamb weaning
			purpose breeds	Lleyn	weight.
			selected for	Merino	
			characteristics of wool	Corriedale	
			yield and quality in	Polwarth	
			combination with meat		
			traits. The balance of	Romanov	
			these traits depends on		
			prevailing market	Romney	
			economics.		
6. Very	Seldom	Merino	Pure-bred rams are	Scottish	Pure-bred rams are
extensive	primary	Polwarth	selected from	Blackface	selected for adaptation to local
	breed	Romney	specialist lines for	Rough fell	conditions of themselves and
	criteria		premium quality wool	Welsh	offspring.
			production.	Mountain	
			*	Cheviot	Rams may also be selected for
			Pure-bred ewes are	Herdwick	lamb carcass traits.
			selected for wool yield	Merino	
			and quality traits under	Polwarth	Pure or crossed-bred ewes
			local environmental	Romanov	selected for adaptation to local
			conditions.	Romney	conditions of themselves and
				J J	offspring.
			Most wool production		· · · · · · · · · · · · · · · · · · ·
	I I		Production		



				now comes from dual purpose breeds selected for characteristics of wool yield and quality in combination with meat traits. The balance of these traits depends on prevailing market economics.		Ewes may also be selected for prolificacy and lamb weaning weight.
7. Mixed system (combination of	.	Animals are selected for milk production in diverse	Dependent on the component	Animals are selected for wool production in	Dependent on the	Animals are selected for lamb survival and growth in diverse
1 to 6 in	componen	conditions	systems	diverse conditions	component	conditions.
periods)	t systems		,		systems	





APPENDIX 2. MAIN ELEMENTS OF A GIVEN MANAGEMENT SYSTEM

Primary purpose	Management system	Lamb management	Ewe management (milking)	Adult male management	Nutrition	Human-animal relationship (this referes general management during the year, excluding lambing)	Genetic lines	Environmental conditions
Milk	Shepherding	Temporary separation on daily basis	Hand or machine milking (once a day or twice); Always kept in a group of small numbers; Low replacement.	As ewes, they remain with the group.	Pasture, depending on the environmental resources available; Possibility of supplementation.	Continuous, at animal level; Absence of fear to stockperson; High opportunity to recognise and treat welfare and health problems.	Diverse, variable and with different degrees of adaptation to the environment.	Usually carried out in marginal areas such as mountains or semi-arid open rangelands Low pasture quality.
Milk	Intensive	Separation within first days + artificial rearing, fattening.	Automatic milking (twice a day); Artificial insemination may be practiced; Kept in mixed groups with size in hundred;	Kept in low numbers.	No pasture; Roughage and concentrates, provided by feeding.	Continuous, at animal level; Daily unavoidable contact; High opportunity to recognise and treat welfare and health problems.	Highly selected for milk yield.	South-Eastern Europe



			High replacement; Year old animals enter into breeding; (remind to revisit the welfare					
Milk	Semi-intensive	Separation could happen within few days and weeks, until weaning for replacement and heavy lambs, or until slaughter.	consequences).Machine milking (twice a day);Both natural and artificial insemination are practiced;Kept in mixed groups with size in hundred;High replacement;Year into breeding; (remind revisit the welfare consequences).	Kept in low numbers.	Improved or unimproved pasture and provision of feed	level;	Highly selected for milk yield and for local adaptation to the environment.	Usually carried out in temperate and Mediterranean regions.
Meat	Shepherding	Temporary	Always kept in	As ewes, they	Pasture, depending	No physical contact	Diverse,	Usually carried



		separation on daily basis.	a group of small numbers; Low replacement.	remain in the group.	on the environmental resources available; Possibility of supplementation.	necessary (sheep can avoid the physical contact); Continuous contact, at group level; Absence of fear to stockperson;	variable and with different degrees of adaptation to the environment;	out in Mediterranean and Balkan areas; Low pasture quality.
						High opportunity to recognise and treat welfare and health problems.		
Meat	Intensive	Reared by mothers, weaning at 8 to 12 weeks, fattening.	Kept in mixed groups with size up to low hundreds; Artificial insemination practiced; High replacement; Year old animals enter into breeding.	Intensively managed; Outside the mating season, may be moved to extensive systems with minimal supervision.	No pasture; Roughage and concentrates, provided by feeding.	No physical contact necessary; Daily contact at group level; High opportunity to recognise and treat welfare and health problems.	Highly selected for meat traits, including growth rate	West and Northern European regions
Meat	Semi-intensive	Reared by mothers, weaning at 8 to 12 weeks, fattening under intensive conditions possible	Kept in mixed groups with size in hundreds; Relatively high	Kept in low numbers and expected to be only with the ewes during	Improved and unimproved pasture and provision of feed (roughage, silage and	No physical contact necessary; Daily contact at group level;	Ewes selected for mothering traits and prolificity, crossed with	Regions/areas with good pasture quality.



			replacement; Year old animals enter into breeding.	the breeding season; Outside the mating season, may be moved to extensive systems with minimal	concentrate) during housing	High opportunity to recognise and treat welfare and health problems.	meat traits sire.	
Meat	Semi-extensive	Reared by mothers, weaning at 8 to 12 weeks, fattening under intensive conditions possible	Kept in mixed groups with size in hundreds; Relatively high replacement; Year old animals enter into breeding.	supervision. Rams are kept in low numbers and with ewes during breeding season, usually pastured separately as ram group outside this period.	Improved pasture (including rotational grazing) and provision of feed (supplementation)	No physical contact necessary; Intermittent contact at group level Less opportunity to recognise and treat welfare and health problems.	Ewes selected for mothering traits and prolificity, crossed with meat traits sire.	Regions/areas with good pasture quality.
Meat	Extensive	Reared by mothers, weaning at 12 to 16 weeks, fattening under intensive conditions possible	Kept in groups with size in high hundreds up to thousands; Relatively low replacement.	Rams remain as separate ram groups in the extensive system, or in fenced areas, the entire year; Low replacement.	Access to some improved and unimproved pastures (continuous grazing). Infrequent supplementation ;	No physical contact necessary; Intermittent contact at group level;	Ewes selected for mothering traits, crossed with diverse breeds; Adaptation to local environmental conditions.	Regions/areas with natural pastures.
Meat	Very-extensive	Reared by mothers,	Kept in groups	Rams remain	Access to	No physical contact	Ewes selected	Regions/areas



		weaning at 12 to 16 weeks, fattening under intensive conditions possible	with size in high hundreds up to thousands; Relatively low replacement.	in separate ram group in the very extensive system, or in fenced areas, the entire year; Low replacement.	unimproved pastures. No supplementation	necessary; Intermittent contact at group level;	for mothering traits, crossed with diverse breeds; Adaptation to local environmental conditions.	with natural pastures.
Meat	Seasonal mix of very extensive (during summer) and intensive for dual purpose (meat and wool)	Reared by the mothers. Fattening under intensive conditions possible	During the very extensive phase, kept in groups with size in high hundreds up to thousands; Artificial insemination practiced; High replacement during the intensive period; Year old animals enter into breeding	During the very extensive phase, rams remain in the extensive system the entire year; Intensively managed during the intensive phase; mating occurs indoors and may involve 'hand- mating'	During the extensive phase, access to unimproved pastures and no supplementation. During the intensive phase, no pasture and provision of roughage and concentrates, by feeding.	During the extensive phase: no physical contact necessary and intermittent contact at group level. During the intensive phase: no physical contact necessary; daily contact at group level; high opportunity to recognise and treat welfare and health problems.	Mostly selected for and adapted to local environment	Regions/areas with extremes of climatic conditions.
Meat	Seasonal mix of semi-extensive and extensive/very	Reared by mothers,weaning at 12 to 16weeks,fatteningunderintensive	Kept in groups with size in high hundreds up to thousands;	Ramsremainintheextensivesystem	During the semi- extensive phase, improved pasture and provision of	No physical contact necessary; Intermittent contact at	Ewes selected for mothering traits and prolificity,	Regions/areas with natural pastures.



	antanaina	aanditiana naasihta		antina maan	feed	~~~	crossed with	
	extensive	conditions possible	D -1 - (' 1 1	entire year;		group level		
	production for		Relatively low	т	(supplementation)	T , T	meat traits sire.	
	dual purpose		replacement.	Low		Less opportunity to		
	(wool and meat)			replacement.	During the	recognise and treat		
	(e.g. New				extensive phase,	welfare and health		
	Zealand, UK)				access to some	problems.		
					improved and			
					unimproved			
					pasture and			
					infrequent			
					supplementation.			
Wool	Semi-extensive	Reared by mothers,	Kept in mixed	Rams are kept	Improved pasture	No physical contact	Pure-breed	Regions/areas
	(wool as	weaning at 8 to 12	groups with size	in low	and provision of	necessary;	ewes selected	with good
	secondary	weeks, fattening	in hundreds;	numbers,	feed		for wool yield	pasture quality
	purpose)	under intensive		separate from	(supplementation)	Intermittent contact at	and quality	
		conditions possible	Relatively high	the ewes		group level	traits under	
			replacement;	outside the		Less opportunity to	local	
				mating period		recognise and treat	environmental	
			Year old			welfare and health	conditions.	
			animals enter			problems.		
			into breeding.					
Wool	Extensive	Reared by mothers,	Kept in groups	Castrated	Access to some	No physical contact	Selected for	Regions/areas
		weaning at 12 to 16	with size in high	males remain	improved and	necessary;	wool traits.	with natural
		weeks. fattening	hundreds;	in the group.	unimproved			pastures.
		under intensive			pastures;	Intermittent ocntact at		
		conditions possible	Relatively low			group level;		
		_	replacement.		Possibility of			
					supplementation.	Less opportunity to		
						recognise and treat		
						welfare and health		
						problems.		
Wool	Very extensive	Reared by the	Kept in groups	Castrated	Access to	No physical contact	Selected for	Regions/areas



		mothers, weaning at a later stage,	with size up to thousands;	males remain in the groups;	unimproved pastures;	necessary;	wool traits	with pastures	natural of low
		fattening under intensive conditions possible	Relatively low replacement.		Infrequent supplementation.	Minimal contact, at group level; Low opportunity to recognise and treat welfare and health problems.		quality;	
Wool	Mixed (see lines on mixed meat and wool production: i) mix of very extensive (during summer) and intensive for dual purpose and ii) seasonal mix of semi-extensive and extensive production for dual purpose)								



APPENDIX 3. CONCEPTUAL MODEL

Principles		fare Quality eria	Consequence if criteria not met	Animal-based indicators These might be primary ABIs which have a direct relationship with the welfare consequence, or secondary ABIs which reflect the outcome of a different welfare consequence arising from the studied welfare consequence.	conse (factor identif	r that , if present, causes the field welfare consequence or affects	specific Farming	farming system
Feeding	1	Absence of prolonged hunger	including: 1) Unpleasant affect of hunger 2)weakness and lethargy	Poor body condition Reduced activity Clinical signs of micronutrient deficiency Increased aggression from food competition Reduced immune response Increased health problems Increased mortality		 nutrient content (e.g. poor quality of forage) High metabolic demand (genetic or production stage related for example pregnancy or lactating stage) Broken mouth Health disorders, e.g. lameness Maternal agalactia/desertion (lambs) Physical barriers preventing food access Lack of access to water 	 a) b) c) d) e) f) g) h) i) j) k) l) m) n) 	Systems 1-7 Systems 1-7 Systems 1-7 Systems 1-7 Systems 1-7 Systems 1-7 Systems 1-7 Systems 2-4,7 Systems 1-7 Systems 1-7 Systems 1, 5-7 Systems 1, 4-7 Systems 1, 4-7 Systems 1-4, 7

⁶ For the description of farming/management systems, please refer to the accompanying draft working document "Description of the management systems for sheep"



					Imbalanced diet (specific nutrient deficiencies) Competition for feed resources (including feeding space) Low seasonal feed availability (winter snow, summer drought, floods) Lack of supplementation in hard periods (winter storms or summer droughts, floods) Poor drying off practices after lactation (leaving animals without eating or only drinking water) Lack of knowledge of a technique for assessing condition scoring to know body reserves	
2	Absence of prolonged thirst	including: 1) Unpleasant affect of thirst 2)Dehydration	Increased haematocrit Reduced skin pliability Increased aggression from water competition Reduced body condition Increased health problems Increased mortality	a) b) c) d) e) f) g) h)	Absence or Inappropriate drinking supply High evaporative heat loss High metabolic demand (genetic or production stage related) Inappropriate food type (high mineral) Lack of emergency water supply Physical barriers preventing water access Water of poor quality (high mineral content) Seasonal availability (winter	a-g) Systems 1-7 h) Systems 4-7 i-j) Systems 1-7



	3	Comfort around resting	Resting problems including: 1)Reduced comfort around resting 2) fatigue due to reduced resting time	 Reduced resting time Abnormal gait Injury Soiled / matted wool Competition for limited suitable areas Symptoms of respiratory problems Shivering (impaired thermogenesis) Loss of body condition Decreased reproductive performance Increased lambs mortality Clinical signs of udder infections 	freezing, summer drought) i) Lameness j) Maternal desertion/agalactia (lambs) a) Inappropriate flooring b) Wet lying area c) Poor air quality- ammonia and airborne particulates d) Lack of litter material (straw or coarse sawdust/wood shavings) e) High stocking density (space per animal) f) Lack of or poor ventilation (to find justification)	a) 1-7 a-f) System 2, 3, 7 b) Systems 1- 7 c) 2, 3, 7 d) 2, 3, 7
Housing/E nvironmen t	4	Thermal comfort	Thermal discomfort including: 1)Heat stress 2)Reduction in heat tolerance 3)Cold stress 4) Lamb mortality	 Bunching / grouping Panting Increased respiratory rate Shivering Reduced feed intake Increased water intake Loss of body condition Physical inactivity during heat stress Increased competition for thermally desirable areas Clinical signs of udder infections Decreased reproductive performance 	 a) Selection for high yield resulting in high metabolic heat production b) Low genetic heat tolerance c) Contingency for extreme weather conditions (temperatures, wind speed, floods) d) Inappropriate shearing practice (no shearing or shearing at wet conditions, severe cold) e) Inappropriate shade and shelter f) Inappropriate water supply g) High and low effective temperature (THI, including adequate ventilation) h) Stage of production in ewes i) Inappropriate bedding, floor type etc 	c-f) System 1 a, b, g to i) System 2 a, b, g to i) System 3 c to f) System 4 c to f) System 5 c to f) System 6 a to i) System 7



	5	Ease of movement	Restriction of movement including: 1) Slipping and falling 2) Physical restraint 3)Overgrown hoof 4)Crushing /smothering 5)Bullying	 Increased incidence of slipping and falling Overgrown hoof Abnormal gait Reluctance to move Increased aggression from enforced proximity Overcrowding Soiled / matted wool Occurrence of injuries Occurrence of abnormal behaviours 	a to f) System 2 a to f) System 3 e & f) Systems 4,5 and 6 a to f) System 7 d) - 1-7
Health	6	Absence of injuries	Lameness including: 1) wound 2)fractures Injuries (others) including: 1) Wounds 2) Fractures	1.Abnormal gaita)Use of inappropriate ear-tags2.Occurrence of lesions and/or swellingb)Restriction of movement3.Reluctance to movec)Presence of horns4.Teeth grindingd)Poor handling (inadequate shearing)5.Abnormal posturee)Untrained dogs6.Apathyf)Inappropriate flooring/housing/husbandry practices7.Social isolationg)Inappropriate milking equipment and practices8.Fly strikei)Lack of supervision/treatment9.Dystociak)Predation10.No presence of escape terrain for allowing antipredator behaviourm)Inadequate escape terrain (such as cliffs with high slopes) for allowing antipredator behaviourn)Use of inadequate fences and hedges o)No regular inspection of the flock p)Presence of wild predators or feral	



						dogs Not adequate hoof trimming	
7	/	Absence of disease	Lameness including: 1)Foot infection Skin disorders Respiratory disorders Gastro-enteric disorders including: 1) Cachexia 2) poisoning (e.g endotoxemia) Metabolic disorders including: 1) acidocis 2)ketosis Reproductive disorders Mastitis Neonatal disorders including:	1. Specific clinical signs relevant to the disease	<pre>q) a) b) c) d) e) f) g) h) i) j) k) l)</pre>	•	
			 including: a) lamb mortality b)Perinatal infection c) Conjunctivitis in lambs d) Lamb mortality 		o) p) q) r)	No regular inspection of the flock No removing of unfit sheep from the flock Not regular inspection of udder function Lack of shelter in environmental impacts (blizzards, snow)	



	8	Absence of pain induced by managemen t procedures	Pain including: a) acute pain b)chronic pain	 Abnormal gait Head shacking Visible lesions and/or swelling Reluctance to move Teeth grinding Abnormal posture Apathy Social isolation Tremor Frequent high pitched bleats Facial expression 	 s) Not adequate drying of sheep t) Over explotation of landscape u) Inadequate management of the drinking points (overcrowding a) Use of rubber rings b) Tail docking c) Surgical castration d) Dehorning e) Lambing intervention f) Ear tagging g) Mulesing h) Inappropriate genetic selection i) Poor handling (Lifting or dragging sheep by the fleece, tail, ears, horns or legs j) Inappropriate milking practices and equipment
Behaviour	9	Expression of social behaviours	Chronic fear from disturbed social behaviour including: 1)High behavioural activity 2)Aggression and fighting/bullying (especially rams) 3)Stress and frustration Resting problems including: 1)Frequent displacements from lying areas	 i) Increased negative social interactions ii) Increased behavioural activity iii) Reduced behavioural synchrony iv) Frequent displacements at feeder v) Frequent displacements at resting vi) Frequent high pitched bleats vii) Frequent vigilance postures vii) Refusal to eat viii) Low body condition x) Immune suppression xi) Poor growth in lambs xii) Apathy Anxious demeanour xiii) Escape behaviours xiv) Lamb mortality xv) Broken horns (if present) 	 a) Regrouping of animals in an established group b) Close confinement (e.g. lambing) c) Stocking densities d) Separation of lambs from mothers (mis-mothering) e) Weaning f) Social isolation g) Resources competition h) Housing of sheep from extensive systems, even for a short period i) Segregation of sheep on the basis of age and sex j) No presence of escape terrain for



		Prolonged hunger included 1) frequent displacement from feeders 2)Weaning stress in lambs 3) Abandoned neonatal lambs	12. xvi) Facial expression including ear position	k)	allowing antipredator behaviour Inadequate escape terrain (such as cliffs with high slopes) for allowing antipredator behaviour	j) k)	Systems 1-4, 7 Systems 5, 6, 7
10	Expression of other behaviours	Abnormal behaviour	1)Wool pulling 2)Bar biting 3)Star gazing 4)Route tracing/pacing 5)Pica 6) Poor fleece quality 7) Sucking/chewing conspecifics	a) b) c) d)	Nutritional inadequacy Barren housing Close confinement Social isolation	a) b) c) d)	Systems 1-3, 7 Systems 1-3, 7 System 2, 7 Systems 2 & 3, 7
11	Good human- animal relationship	Chronic fear of human Pain Injury	 Frequent high pitched bleats Escape behaviours High behavioural activity Avoidance of humans Bunching, pushing and riding each other Slipping, falling, baulking Injury from collision with handling facilities Increased flight distance Slow recovery after being startled Panting High respiration rate Kicking, flinching or increased stepping at milking Broken horns (if present) Fleece condition (pulls or bare patches) 	a) b) c) d) e) f)	Poor or rough handling (e.g. restraint and inversion) No regular inspection of the flock Lack of training Lack of competence Lack of empathy High animal to labour unit ratio	a) b) c) d) e) f)	Systems 1-7 Systems 2, 3, 4, 5, 6, 7 Systems 1-7 Systems 1-7 Systems 1-7 Systems 4, 5, 6, 7



			13. Facial expression including ear position15)				
12	Positive emotional state	Chronic fear	 Frequent high pitched bleats Escape behaviours High behavioural activity Avoidance of humans/dogs Avoidance of areas of pasture following predator presence Bunching, pushing and riding each other Increased flight distance Slow recovery after being startled Bite wounds High vigilance behaviours Low behavioural synchrony Refusal to eat Facial expression including ear position 	a) b) c) d)	Dogs Predators Environmental issues (e.g. milking machine, lack of escape route) Presence of hunter in the area	a) b) c) d)	Systems 3-6, 7 Systems 1, 4, 5,6, 7 Systems 2 & 3, 7 Systems 4-6, &b, 7



APPENDIX 4: RESULTS FROM EXPERT KNOWLEDGE ELICITATION.

- 1. Responses:
- 1.1. Statistics
- 322 experts started the survey providing
- 347 data **records** (1x6; 1x4; 20x2)
- 248 data records describe the system for evaluation and were compatible to the sheep farming culture relevant for the assessment
- 220 data records provide some frequency ratings (194 are completed)
- 175 data records provide some impact ratings (163 are completed)
- 163 record were included in all analyses (additional were used when appropriate i.e. selected ratings available)

1.2. Identity

149 records are associated with personal identity and background while 14 are not. The latter distribute to SE & MX (6 each) and EX & VE (1 each). It is not suggested to separate both groups of respondents. E.g. in SE the average frequency estimate of the 17 consequences provided by respondents without identity was 8 times smaller and 8 times higher than those with revealed identity (one equal).

1.3. Technical background

The respondents were asked to indicate the nature of technical experience with sheep production by ticking one of three categories: academic research on sheep e.g. universities, research institutes (a); policy or standardisation on sheep production e.g. standards organisation, NGO, retailers, market organisations, intergovernmental organisation, governmental organisation (g); involved in sheep production e.g. farmers or farmers' organisation, breed societies, veterinary practitioner, technical consultant (p); or others.



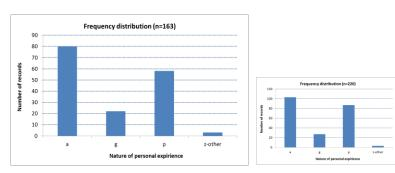


Fig. 1.1: Nature of technical experience of respondents (n= 163; left) and all respondents with any estimate (n=220; right)

The sub-sets of responses differed for certain welfare aspects between a, g and p group. However, as the questionnaire was addressing an overview, the comparative evaluation was provided only for dedicated aspects. In general the three groups are pooled.

1.4. Country of sheep system for which ratings were provided

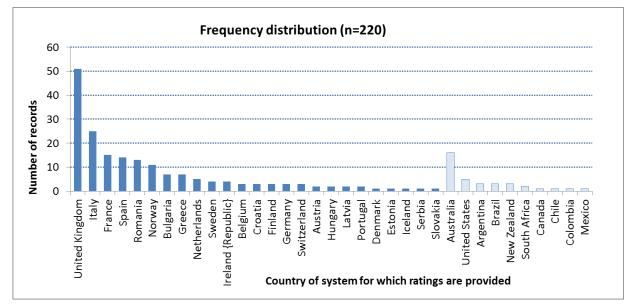


Fig. 1.2: Records on systems with data (n=220) by the country where the respondent assigned the system



1.5. Flock size by country

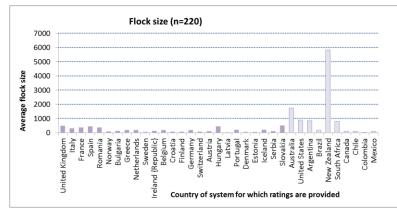


Fig. 1.3: Average flock size by country (n=220; ordered by the number of records, Fig. before).

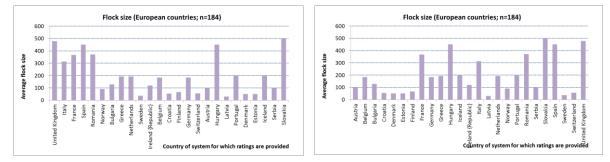


Fig. 1.4: Average flock size by country for Europe (n=184; left - ordered by number of records; right –alphabetical order)



2. Description of sets of responses

The description is provided by management system or by production purposes.

2.1. Description of responses by management system

The following categories are applied to identify management systems:

1-SH	2-IN	3-SI	4-SE	5-EX	6-VE	7-MX
Shepherding	Intensive	Semi-	Semi-	Extensive	Very	Mixed
		intensive	extensive		extensive	

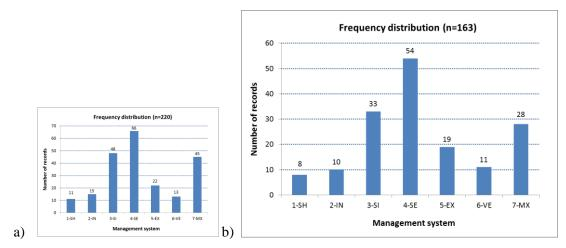


Fig. 2.1: Distribution of management system in a) all records with ratings (n=220); b) only records with complete data (n=163)

NB: Any interpretation of result about SH, IN, VE should be read with caution and if appropriate cross-checked against the set of the individual responses.



2.1.1. Mixed systems – Details

Table: Abbreviations of different categories for mixed systems.

SH? (2)	SHI (2)	SHE (2)	IE (11)	SIE (8)	EX (1)	All (3)
Shepherding	Shepherding	Shepherding	Intensive	Semi-	Any	Mixture of
+	+	+	+	intensive	Extensive	than four
Unknown	Any	Any	Any	+		systems
	Intensive	Extensive	Extensive	Any		
				Extensive		

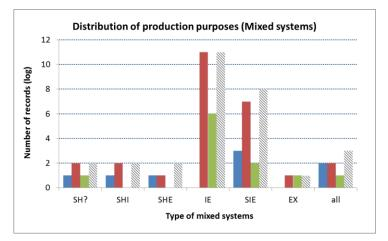


Fig. 2.1.2: Distribution of production purposes across the mixed systems. The number of records is shown by the grey-dashed bars. Milk = blue, Meat = red, Wool = green. For example all eleven systems mixing intensive and any extensive were Meat by purpose while six of these also served for wool production.



2.2. Description of responses by production purpose

The following categories are applied to identify production purposes:

a Milk	b MeMi	c Meat	d MeWo	e Wool	AllP
milk only	meat & milk	meat only	meat & wool	wool only	meat & milk
					& wool

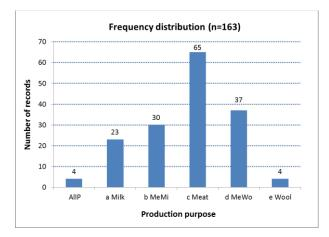


Fig. 2.2: Distribution of production purpose in records with complete data (n=163).



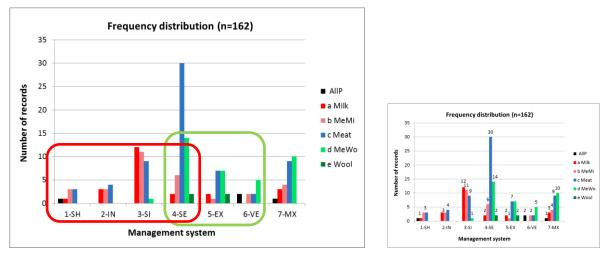


Fig. 2.3: Distribution of production purpose across the management systems (n=163). Milk or meat in combination with milk is concentrated to SH, IN, SI, and SE. Whereas Wool production or meat in combination with wool is concentrated within the extensive sector i.e. SE, EX, and VE (NB: the 163^{rd} record was 7-MX Meat)



2.2.1. Production purpose – Special requests

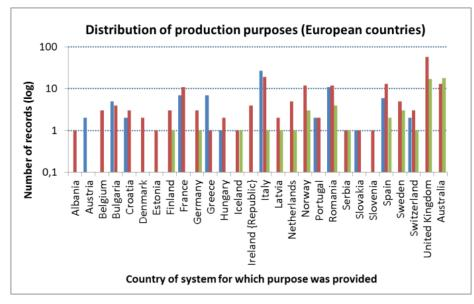


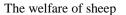
Fig. 2.4: Log-scale distribution of production purpose(s) assigned to the system per record as shown for Europe plus Australia. Records with multiple purposes are represented more than once. Milk = blue; Meat = red; Wool = green series. For example wool (green) is assigned as purpose to systems in the countries FI, DE, IS, IT, LV, NL, NO, RO, RS, ES, SE, CH, UK, (AU).

Table. Data details as shown in Figure 2.4 above.



	Milk	Meat	Wool
Albania		1	
Austria	2		
Belgium		3	
Bulgaria	5	4	
Croatia	2	3	
Denmark		2	
Estonia		1	
Finland		3	1
France	7	11	
Germany		3	1
Greece	7	1	
Hungary	1	2	
Iceland		1	1
Ireland			
{Republic}		4	
Italy	27	19	1
Latvia		2	1
Netherlands		5	1
Norway		12	3
Portugal	2	2	
Romania	11	12	4
Serbia		1	1
Slovakia	1	1	
Slovenia		1	
Spain	6	13	2
Sweden		5	3
Switzerland	2	3	1
United Kingdom		58	17
Total	73	186	55

	Milk	Meat	Wool
Australia		13	18
New Zealand		4	2
Canada		1	
United States	1	4	2
Mexico		2	
Argentina		3	3
Brazil		3	
Chile		1	
Colombia	1	1	
Uruguay		1	1
South Africa		2	2
South Sudan	1	1	
Total	3	36	28





3. Main consequences by management system

3.1. Analysis

The main consequences were identified using the impact score (approximating the risk to the particular dimension of animal welfare). The impact score was defined as multiplicative combination of two or three ratings. The ratings were standardised between 0 and 1. The ratings were (a) the affected population proportion (prevalence; between 0 and 1), (b) the severity classification (ordinal 0, 0.33, 0.66, 1) and (c) the uncertainty rating of the proportion (Low +/-0.125; Medium +/-0.25; High +/-0.5). For sensitivity evaluation three different methods of data aggregation were applied and the resulting ranking of consequences provided: (i) average of raw impact score values, (ii) median of raw impact score values and (iii) average of uncertainty corrected impact score values. For the latter the uncertainty rating was translated into the accountable probability mass of L: 2*0.125, M: 2*0.25, H: 2*0.5 and the corresponding rating weighed with the respective likelihood of being observed: (proportion rating)/(length of certainty interval) = (proportion rating)/($2*0.125*{L=1}; M=2; H=3$).

3.2. Ewes

3.2.1. Ewes – Summary



Table. Comparison Average (upper row) vs. Uncertainty corrected (middle row) vs. Median (bottom row) impact score. Items highlighted by colour were high-ranked across the management systems providing more general main consequences for sheep production. Inclusion of uncertainty has minor impact on the ranking results (cf. row 2 vs. row 1) which indicates that extreme frequency ratings are dominantly stated very certain. The consequence items marked red in the first (average) or last row (median) were not ranked high in terms of the median or the average of the records, respectively. The reason was the different perspective in the ratings by background (i.e. academic vs. practitioner, see detailed analysis). Academia e.g. emphasised behavioural items. Because both groups by numbers are nearly 1:1, the median is dominated by the lower ratings of practitioners while the average is dominated by the higher ratings of academia. A good exception is 3-SI where 21 a+g are opposed to 11 p only – thus the outcome of both measures is identical. Italic items are sequential after the first clear tie subsequent to the third consequence item (see detailed analysis).

1-SH	2-IN	3-SI	4-SE	5-EX	6-VE	7-MX
Thermal	Thermal	Mastitis	Lameness	Thermal	Hunger	Enteric
Thirst	Restriction	Resting	Enteric	Hunger	Thermal	Lameness
Lameness	Mastitis	Lameness	Thermal	Mastitis	Pain	Chronic f
Mastitis	Respiratory	Thermal		Lameness		Thermal
	Abnormal b	Enteric	Skin		Skin	<mark>Mastitis</mark>
		Reproductive	Pain	Skin	Chronic f	
	<i>Lameness</i>	Skin	<u>Mastitis</u>	Chronic f	Lameness	Pain
	Resting			Respiratory	Resting	Skin
	Chronic f	Chronic f		Thirst		Hunger
		Restriction				Resting
		Metabolic				
		Respiratory				
Thermal	Restriction	Resting	Lameness	Thermal Example	Thermal [1997]	Enteric
Thirst	Thermal Thermal	<mark>Mastitis</mark>	Enteric	Hunger	Hunger	Lameness
Mastitis	Respiratory	Lameness	Thermal	Lameness	Pain	Mastitis Skin
Lameness	Mastitis T	Enteric	Skin	Mastitis This	Chronic f	Chronic f
Donnoduot	Lameness Pain	Thermal Skin		Thirst	Lameness Skin	Pain
Reproduct Chronic f	Resting	Reproduct		Respiratory Skin	Resting	
Hunger	Abnormal b	Chronic f		Chronic f	icouing	
	Chronic f					



Thermal Lameness Respiratory Mastitis	Respiratory Mastitis Restriction Resting	Mastitis Skin Lameness Enteric Reproductive	Lameness Skin Enteric Mastitis Thermal	Thermal Lameness Mastitis Hunger	Hunger Thermal Enteric Lameness Chronic f	Lameness Mastitis Reproductive Enteric
Skin Enteric Reproductive	<mark>Lameness</mark> Enteric <mark>Thermal</mark>	Thermal	Reproductive	Skin Enteric Reproductive	Resting	Skin Chronic f

3.2.2. Ewes – Details

3.2.2.1. Ewes: Raw average

Table: Main consequences for ewes by management system based on average impact score. Colours mark commons across all management systems. First row: maximum rank. Second row: subsequent rank (usually selected at ratings between 0.3-0.4)

1-SH	2-IN	3-SI	4-SE	5-EX	6-VE	7-MX
Thermal	Thermal	Mastitis	Lameness	Thermal	Hunger	Enteric
Thirst	Restriction	Resting	Enteric	Hunger	Thermal	Lameness
	Mastitis	Lameness	Thermal	Mastitis	Pain	Chronic f
	Respiratory	Thermal		Lameness		Thermal
	Abnormal b	Enteric				<mark>Mastitis</mark>
		Reproductive				
		Skin				
Lameness	Lameness	Chronic f	Skin	Skin	Skin	Pain
Mastitis	Resting	Restriction	Pain	Chronic f	Chronic f	Skin
	Chronic f	Metabolic	<mark>Mastitis</mark>	Respiratory	Lameness	Hunger
		Respiratory		Thirst	Resting	Resting



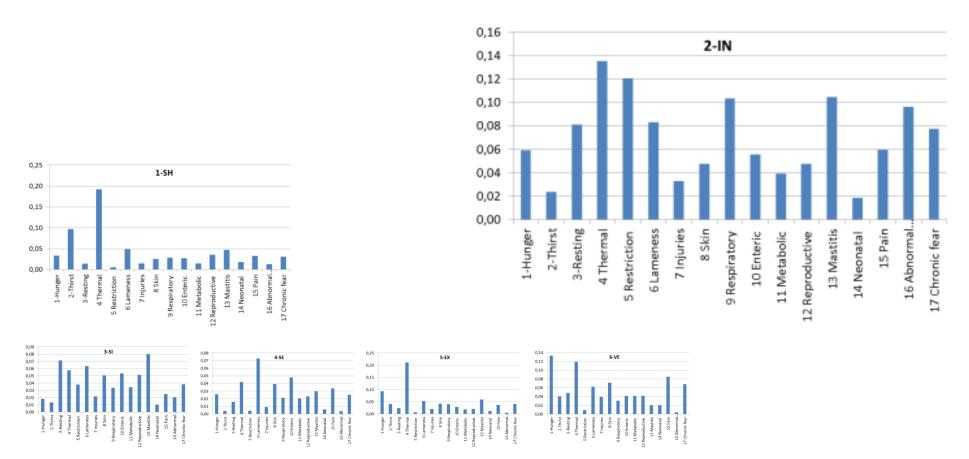


Fig. a-f: Average impact score for the 17 selected consequences (summary see Table above)

3.2.2.2. Ewes: Uncertainty corrected average

Table: Main consequences for ewes by management system based on average impact score **corrected by uncertainty rating**. Colours mark commons across all management systems. First row: maximum rank (above 0.5). Second row: subsequent rank (usually with rating between 0.3-0.4)



> 0.05	Thermal 0.17 Thirst	Restriction .08 Thermal	Resting .06 <mark>Mastitis</mark>	Lameness .06	Thermal 0.18 Hunger	Thermal .11 Hunger 0.11	Enteric .08
		Respiratory Mastitis Lameness	Lameness			Pain	
0.03-	Mastitis	Pain	Enteric	Enteric	Lameness	Chronic f	Lameness
0.05	Lameness	Resting	Thermal	Thermal	Mastitis	Lameness	Mastitis
	Reproduct	Abnormal b	Skin	Skin	Thirst	Skin	Skin
	Chronic f	Chronic f	Reproduct		Respiratory	Resting	Chronic f
			Chronic f		Skin	_	Pain
		Enteric			Chronic f		
		Hunger					
		Skin					
		Reproduct					
<	Hunger			Pain			Thermal [1993]
0.03				<mark>Mastitis</mark>			



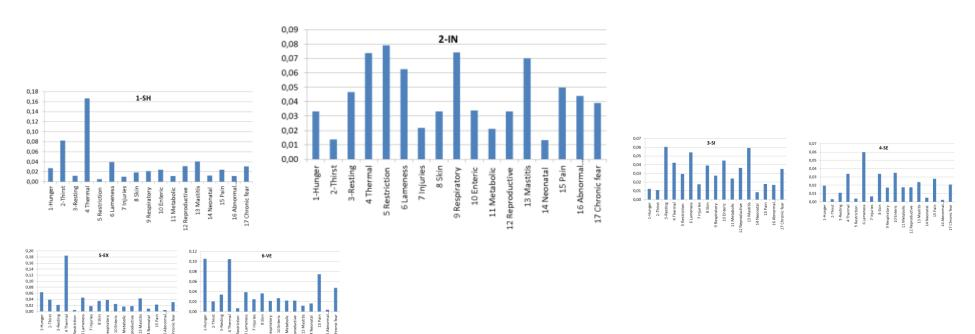


Fig. a-f: Average impact score **adjusted by uncertainty value** for the 17 selected consequences (summary see Table above)

3.2.2.3. Ewes: Median

Table. Main consequences for ewes by management system based on **median impact score**. Colours mark commons across all management systems. Bold items: maximum rank (above 0.5). Italic items: subsequent ranks.

1-SH	2-IN	3-SI	4-SE	5-EX	6-VE	7-MX	0.00 0.00 0.07	420 24N	5.07
Thermal	Respiratory	Mastitis	Lameness	Thermal	Hunger	Lameness	0.06 0.05 0.04 0.00	6.07 6.05 6.44	
Lameness	Mastitis	Skin	Skin	Lameness	Thermal	Mastitis			
Respiratory	Restriction	Lameness	Enteric	<mark>Mastitis</mark>	Enteric	Reproductive	1 numper 2 minute 2 minute 3 minu	Schunger Schunger Schunger Stearting Statistics Statistics Statistics Schunder Manual Manual Manual Manual Schunder Manual Manual Manual Manual Manual Manual Manual Manual Manual Manual Manual Manual Manual Manual Manual Manual Manual Manual Manual Manual Manual Manual Manual Manual Manual Manual Manual Manual Manual Manual Manual Manual Manual Manual Manual Manual Manual Manual Manual Manual Manual Manual Manual Manual Manual Manual Manual Manual Manual Manual Manual Manual Manual Manual Manual Manual Manual Manual Manual Manual Manual Manual Manual Manual Manual Manual Manual Manual Manual Manual Manual Manual Manual Manual Manual Manual Manual Manual Manual Manual Manual Manual Manual Manual Manual Manual Manual Manual Manual Manual Manual Manual Manual Manual Manual Manual Manual Manual Manual Manual Manual Manual Manual Manual Manual Manual Manual Manual Manual Manual Manual Manual Manual Manual Manual Manual Manual Manual Manual Manual Manual Manual Manual Manual Manual Manual Manual Manual Manual Manual Manual Manual Manual Manual Manual Manual Manual Manual Manual Manual Manual Manual Manual Manual Manual Manual Manual Manual Manual Manual Manual Manual Manual Manual Manual Manual Manual Manual Manual Manual Manual Manual Manual Manual Manual Manual Manual Manual Manual Manual Manual Manual Manual Manual Manual Manual Manual Manual Manual Manual Manual Manual Manual Manual Manual Manual Manual Manual Manual Manual Manual Manual Manual Manual Manual Manual Manual Manual Manual Manual Manual Manual Manual Manual Manual Manual Manual Manual Manual Manual Manual Manual Manual Manual Manual Manual Manual Manual Manual Manual Manual Manual Manual Manual Manual Manual Manual Manual Manual Manual Manual Manual Manual Manual Manual Manual Manual Manual Manual Manual Manual Manual Manual Manual Manual Manual Manual Manual Manual Manual Manual Manual Manual Manual Manual Manual Manual Manual Manual Manual Manual Manual Manual Manual Manual Manual Manual Manual Manual Manual Manual Manual Manual Manual Manual Manua	370-000 370-000 370-000 370-000 4120-000 4120-000 310-000 310-000 310-000 310-000 310-000 310-000 310-000 310-000 310-000 310-000 310-000 310-000 310-000 310-000 310-000 310-000 310-000 310-000 310-000 310-000 310-000 310-000 310-000 310-000 310-000 310-000 310-000 310-000 310-000 310-000 310-000 310-000 310-000 310-000 310-000 310-000 310-000 310-000 310-000 310-000 310-000 310-000 310-000 310-000 310-000 310-000 310-000 310-000 310-000 310-000 310-000 310-000 310-000 310-000 310-000 310-000 310-000 310-000 310-000 310-000 310-000 310-000 310-000 310-000 310-000 310-000 310-000 310-000 310-000 310-000 310-000 310-000 310-000 310-000 310-000 310-000 310-000 310-000 310-000 310-000 310-000 310-000 310-000 310-000 310-000 310-000 310-000 310-000 310-000 310-000 310-000 310-000 310-000 310-000 310-000 310-000 310-000 310-000 310-000 310-000 310-000 310-000 310-000 310-000 310-000 310-000 310-000 310-000 310-000 310-000 310-000 310-000 310-000 310-000 310-000 310-000 310-000 310-000 310-000 310-000 310-000 310-000 310-000 310-000 310-000 310-000 310-000 310-000 310-000 310-000 310-000 310-000 310-000 310-000 310-000 310-000 310-000 310-000 310-000 310-000 310-000 310-000 310-000 310-000 310-000 310-000 310-000 310-000 310-000 310-000 310-000 310-000 310-000 310-000 310-000 310-000 310-000 310-000 310-000 310-000 310-000 310-000 310-000 310-000 310-000 310-000 310-000 310-000 310-000 310-000 310-000 310-000 310-000 310-000 310-000 310-000 310-000 310-000 310-000 310-000 310-000 310-000 310-000 310-000 310-000 31000 310-000 310-000 310-000 310-000 310-000 310-000 310-000 310-000 310-000 310-000 310-000 310-000 310-000 310-000 310-000 310-000 310-000 310-000 310-000 310-000 310-000 310-000 310-000 310-000 310-000 310-000 310-000 310-000 310-000 310-000 310-000 310-000 310-0000 310-0000 310-0000 310-0000 310-0000 310-0000 310-0000 310-0000 310-0000 310-0000 310-0000 310-0000 310-0000 310-0000 310-0000 310-0000 310-0000 310-0000 310-0000 310-0000 310-0000 310-0000 310000000000
Mastitis	Resting	Enteric	Mastitis	Hunger	Lameness	Enteric	- 12 V	a "	- g -
		Reproductive	Thermal		Chronic f		4.52	0.05 5-4X	604 6-VE
Skin	<i>Lameness</i>			Skin		Skin	602	633	600 600 500
Enteric	Enteric	Thermal	Reproductive	Enteric	Resting	Chronic f			601 600 9 3 6 7 1 3 6 6 7 4 6 7 6 7 6 7 7 7
Reproductive	Thermal			Reproductive	_	-	5-Mux 2.75 5-Mux 5-Mux 5-Mux 5-Mux 7-Mux 17-Mux 11.0 11.0 11.0 12.0 12.0 12.0 12.0 12.0 12.0 12.0 12.0 12.0 12.0 12.0 12.0 12.0 12.0 12.0 12.0 12.0 12.0 12.0 12.0 12.0 12.0 12.0 12.0 12.0 12.0 12.0 12.0 12.0 12.0 12.0 12.0 12.0 12.0 12.0 12.0 12.0 12.0 12.0 12.0 12.0 12.0 12.0 12.0 12.0 12.0 12.0 12.0 12.0 12.0 12.0 12.0 12.0 12.0 12.0 12.0 12.0 12.0 12.0 12.0 12.0 12.0 12.0 12.0 12.0 12.0 12.0 12.0 12.0 12.0 12.0 12.0 12.0 12.0 12.0 12.0 12.0 12.0 12.0 12.0 12.0 12.0 12.0 12.0 12.0 12.0 12.0 12.0 12.0 12.0 12.0 12.0 12.0 12.0 12.0 12.0 12.0 12.0 12.0 12.0 12.0 12.0 12.0 12.0 12.0 12.0 12.0 12.0 12.0 12.0 12.0 12.0 12.0 12.0 12.0 12.0 12.0 12.0 12.0 12.0 12.0 12.0 12.0 12.0 12.0 12.0 12.0 12.0 12.0 12.0 12.0 12.0 12.0 12.0 12.0 12.0 12.0 12.0 12.0 12.0 12.0 12.0 12.0 12.0 12.0 12.0 12.0 12.0 12.0 12.0 12.0 12.0 12.0 12.0 12.0 12.0 12.0 12.0 12.0 12.0 12.0 12.0 12.0 12.0 12.0 12.0 12.0 12.0 12.0 12.0 12.0 12.0 12.0 12.0 12.0 12.0 12.0 12.0 12.0 12.0 12.0 12.0 12.0 12.0 12.0 12.0 12.0 12.0 12.0 12.0 12.0 12.0 12.0 12.0 12.0 12.0 12.0 12.0 12.0 12.0 12.0 12.0 12.0 12.0 12.0 12.0 12.0 12.0 12.0 12.0 12.0 12.0 12.0 12.0 12.0 12.0 12.0 12.0 12.0 12.0 12.0 12.0 12.0 12.0 12.0 12.0 12.0 12.0 12.0 12.0 12.0 12.0 12.0 12.0 12.0 12.0 12.0 12.0 12.0 12.0 12.0 12.0 12.0 12.0 12.0 12.0 12.0 12.0 12.0 12.0 12.0 12.0 12.0 12.0 12.0 12.0 12.0 12.0 12.0 12.0 12.0 12.0 12.0 12.0 12.0 12.0 12.0 12.0 12.0 12.0 12.0 12.0 12.0 12.0 12.0 12.0 12.0 12.0 12.0 12.0 12.0 12.0 12.0 12.0 12.0 12.0 12.0 12.0 12.0 12.0 12.0 12.0 12.0 12.0 12.0 12.0 12.0 12.0 12.0 12.0 12.0 12.0 12.0 12.0 12.0 12.0 12.0 12.0 12.0 12.0 12.0 12.0 12.0 12.0 12.0 12.0 12.0 12.0 12.0 12.0 12.0 12.0 12.0 12.0 12.0 12.0 12.0 12.0 12.0	2.0% 2.0% 2.0% 4.0% 2.0% 2.0% 2.0% 2.0% 2.0% 2.0% 2.0% 2	3 Note point of the second





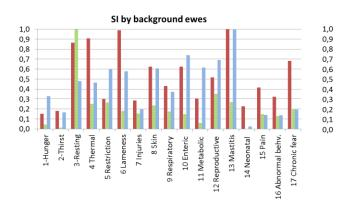
Fig. a-f: Median impact score for the 17 selected consequences

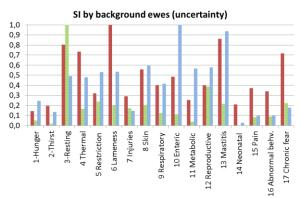
3.2.2.4. Comparison of background effect

Table: Main consequences for ewes by background of respondents. Colours mark commons across all six management systems (see summary Table above). First row: ranking for 3-SI. Second row: ranking for 3-SI uncertainty corrected. Third row: ranking for 4-SE. (Items stop at level 0.5 but are lower until the coloured commons in Table above are appended). Red items were disselected in the

	Academia (18/21)	Governmental (3/7)	Practitioner (11/28)	overall
3-SI	Mastitis Lameness Thermal Resting Chronic f Enteric Skin Reproductive	Resting	Mastitis Enteric Reproductive Metabolic Skin Restriction Lameness Resting Thermal	Mastitis Resting Lameness Thermal Enteric Reproductive Skin
3-SI (uncertainty) (threshold 0.5)	Lameness Mastitis Resting Thermal Chronic f Skin	Resting	Enteric Mastitis Skin Reproductive Metabolic Restriction Lameness Resting Thermal	
4-SE	Lameness Enteric Pain Thermal Skin Mastitis	Hunger Lameness Enteric Thermal Reproductive Skin Neonatal Pain Mastitis	Lameness Skin Chronic f Enteric Thermal Metabolic Resting Respiratory Mastitis	Lameness Enteric Thermal Skin Pain Mastitis







3.2.2.4.1. Special request on Lameness for EX+VE

Table. Average consequence impact score by background.

	Academia (20)	Governmental (3)	Practitioner (7)	All (average)	All (median)
5-EX + 6-VE	Thermal	Thermal Thermal	Chronic f	Thermal	Thermal Thermal
	Hunger	<mark>Mastitis</mark>	Resting	Hunger	Hunger
	Pain	Lameness	Hunger	Lameness	Lameness
	Skin	Injuries	Enteric	Pain	
	Lameness	Respiratory		Skin	<mark>Mastitis</mark>
			<mark>Mastitis</mark>		Skin
	Thirst		Skin	Chronic f	Enteric

SE by background ewes

6 Lameness

5 Restriction

7 Injuries 8 Skin

9 Respiratory 10 Enteric 11 Metabolic

4 Thermal

12 Reproductive 13 Mastitis

15 Pain

17 Chronic fear

16 Abnormal behv

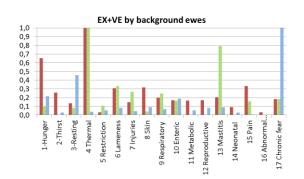
14 Neonatal

1-Hunger 2-Thirst 3-Resting





Mastitis	I	Lameness	<mark>Mastitis</mark>	Chronic f
Respiratory	I	Reproductive	Thirst	



Lameness is perceived as issue in extensive management systems. However, only academia (fifth) and governmental (third) expert rank the consequence as important. Practitioners don't rank Lameness as main consequence (seventh).



3.3. Lambs

3.3.1. Lambs - Summary

Table. Comparison Average (upper row) vs. Uncertainty corrected average (middle row) vs. Median (lower row) importance score. The consequence items in red are not ranked high in terms of the median of the records. Italic items are sequential after the first clear tie subsequent to the third consequence item (see Fig. above).

1-SH	2-IN	3-SI	4-SE	5-EX	6-VE	7-MX
Thermal	Respiratory	Pain	Pain	Pain	<mark>Pain</mark> ←	Pain
Thirst	Restriction	Enteric	Enteric	Thermal	Thermal	Enteric
Enteric	Thermal	Thermal	Thermal	Neonatal	Neonatal	Chronic f
Respiratory	Enteric				Hunger	Neonatal
	Abnormal	<mark>Neonatal</mark>	<mark>Neonatal</mark>	Chronic f	Chronic f	
<mark>Pain</mark> ←		Resting	Skin	<u>Enteric</u>		<mark>Thermal</mark>
Lameness	Chronic f	Respiratory		Hunger	<u>Enteric</u>	Lameness
<mark>Neonatal</mark>	<mark>Neonatal</mark>			Thirst	Resting	
	Resting				Skin	
	Pain					
Thermal	Respiratory	Pain	Pain The second se	Thermal	Pain	Pain
Thirst	Restriction	Enteric	Thermal	Pain	Thermal	Enteric
	Enteric		Enteric	Neonatal		Neonatal
Enteric	Thermal	Thermal	c1 ·		Enteric	
Lameness	Pain	Neonatal	Skin	Chronic f	Hunger	Chronic f
Respiratory	X7 (1	Resting	<mark>Neonatal</mark>	Thirst	Resting	
Neonatal Dain	<mark>Neonatal</mark> Chronic f			Skin <mark>Enteric</mark>	Chronic f	
<u>Pain</u>	Resting			Hunger	Neonatal	
Thermal	Enteric	Enteric	Pain	Pain Pain	Thermal	Neonatal
Enteric	Respiratory	Thermal	Enteric	Thermal	Neonatal	Enteric
Neonatal	Thermal	Neonatal	Thermal	Neonatal	Enteric	Pain
Respiratory	Restriction	Respiratory	Neonatal		Hunger	
A spin ator y	Neonatal	Respiratory		Enteric	munger	Chronic f
Hunger		Pain	Lameness		Resting	Lameness
Lameness	Pain	Lameness	Respiratory		Injuries	Skin
	Resting		-r		Skin	<i>Thermal</i>
					Chronic f	



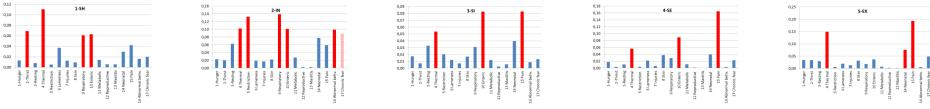
3.3.2. Lambs – Details

3.3.2.1. Lambs: Raw average

Table: Main consequences for lambs by management system. Colours mark commons across all management systems. First row: maximum rank. Second row:

subsequent rank (usually with rating between 0.3-0.4)

1-SH	2-IN	3-SI	4-SE	5-EX	6-VE	7-MX
Thermal	Respiratory	Pain	Pain	Pain	Pain	Pain
Thirst	Restriction	Enteric	Enteric	Thermal Thermal	Thermal	Enteric
Enteric	Thermal Thermal	Thermal Thermal	Thermal Thermal	Neonatal	Neonatal	Chronic f
Respiratory	Enteric				Hunger	Neonatal
	Abnormal				Chronic f	
Pain	Chronic f	Neonatal	Neonatal	Chronic f	Enteric	Thermal
Lameness	Neonatal	Resting	Skin	Enteric	Resting	Lameness
Neonatal	Resting	Respiratory		Hunger	Skin	
	Pain			Thirst		






Fig. a-f: Average importance score for the 17 selected consequences (summary see Table above)

3.3.2.2. Lambs: Uncertainty corrected average



Table: Main consequences for lambs by management system based on average impact score corrected by uncertainty rating. Colours mark commons across

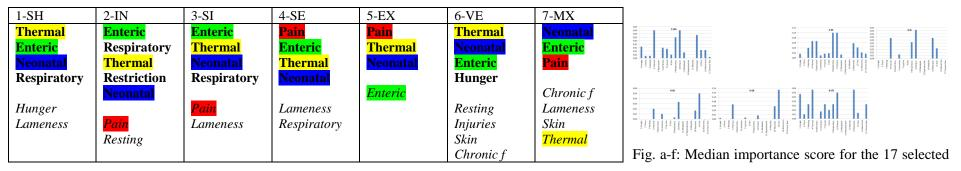
all management systems. First row: maximum rank (above 0.5). Second row: subsequent rank (usually with rating between 0.3-0.4)

Score	1-SH	2-IN	3-SI	4-SE	5-EX	6-VE	7-MX
> 0.5	Thermal	Respiratory	Pain	Pain	Thermal	<mark>Pain</mark>	Pain
	Thirst	Restriction	Enteric	Thermal	Pain	Thermal	Enteric
		Enteric		Enteric	Neonatal	Neonatal	Neonatal
		Thermal					
		Pain					
0.3-	Enteric	Neonatal	Thermal	Skin	Chronic f	Enteric	Chronic f
0.5	Lameness	Chronic f	Neonatal	Neonatal	Thirst	Hunger	
	Respiratory	Resting	Resting		Skin	Resting	
					Enteric	Chronic f	
					Hunger		
< 0.3	Neonatal	Abnormal b	Respiratory	Respiratory	Resting		Lameness
	Pain	Metabolic					

Fig. a-f: Average importance score adjusted by Uncertainty rating for the 17 selected consequences (summary see Table above)

3.3.2.3. Lambs: Median

Table. Median impact score. Italic items are sequential after the first clear tie subsequent to the third consequence item (see Figs. below).



consequences (summary see Table above)





4. Main consequences by purpose

Value
0,247
0,05(0,047)
0,030
0,024
0,019
0,009
0,000

4.1. Ewes

Score	Milk (n=23)	Milk+Meat	Any milk	Meat	Any wool	Meat+Wool	Wool
		(n=30)	(n=57)	(n=65)	(n=45)	(n=37)	(n=4)
							n.a.
> 0.05 (Q80)	Mastitis_0,11 Lameness085 Thermal084 Enteric082 Resting Skin Respiratory	Thermal_,08 Skin	Thermal075 Mastitis Enteric Lameness Skin	Lameness_,06 Thermal	Thermal_,06		Theimai Pain Hunger
0.03- 0.05 (Q60- Q80)	Restriction Chronic f Reproduct Pain Etc.	Enteric Respiratory Mastitis Lameness Hunger	Resting Respiratory < 0,038 Chronic f Reproduct Metabolic Restriction Hunger		Hunger < 0,038 Enteric Chronic f Pain Lameness	Hunger Chronic fear Thermal Enteric Lameness	Skin
< 0.03				Enteric Pain		Skin <mark>Mastitis</mark>	Injuries





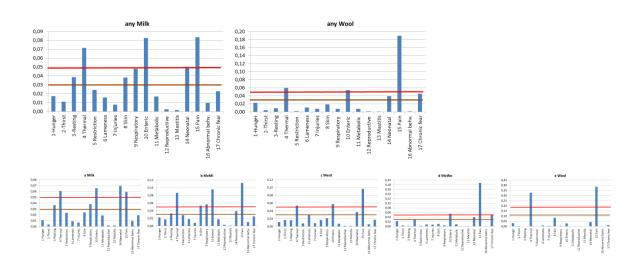


4.2. Lambs

Score	Milk (n=23)	Milk+Meat	Any milk	Meat	Any wool	Meat+Wool	Wool
		(n=30)	(n=57)	(n=65)	(n=45)	(n=37)	(n=4)
							n.a.
> 0.05 (Q80)	<mark>Neonatal</mark> Enteric Thermal Pain	Pain_,11 Enteric Thermal	Pain_,084 Enteric Thermal Neonatal	<mark>Pain</mark> _,10 <mark>Enteric</mark> Thermal	<mark>Pain</mark> _,19 Thermal	Pain_,19 Enteric Chronic fear	<mark>Pain_,39</mark> Thermal Skin
		Respiratory Skin					
0.03-	Respiratory		Respiratory		Chronic f	<mark>Neonatal</mark>	Neonatal
0.05	Resting	<0,04		<0,04	Neonatal		
(Q70-		<mark>Neonatal</mark>	< 0,04	<u>Neonatal</u>			
Q80)		Resting	Resting	Lameness			



		Skin			
< 0.03				Thermal	Hunger
(Q70)				Hunger	





GLOSSARY [AND/OR] ABBREVIATIONS

Note: this section should start on a new page.